

Emergency and Community Safety Services REPORT ECSS2023-01

- To: Council
- Date: February 14, 2023
- Subject: Town of East Gwillimbury and Town of Georgina Joint Fire Services Assessment - Final Report
 - Origin: Emergency and Community Safety Services

RECOMMENDATIONS

- That Staff Report ECSS2023-01 and appendices regarding the Joint Fire Services Assessment for East Gwillimbury Emergency and Community Safety Services and Georgina Fire and Rescue Service dated February 14, 2023, conducted by Emergency Services Consulting International (ESCI), be received;
- That Council endorse the further exploration of the fire services modernization in the Town of Georgina and the Town of East Gwillimbury, with a particular focus on Strategy 2 – Modernized Standalone Departments with Shared Services as identified in the report prepared by ESCI;
- 3. That Council approve staff to review the concept found within the consultant report from Mercury, related to transition of the East Gwillimbury fire fleet maintenance to Georgina's fleet division, and report back on progress in Q3/Q4, 2023;
- 4. That the Fire Chiefs for East Gwillimbury and Georgina, with the support of the CAOs, further investigate shared service opportunities as identified within the ESCI report; and
- 5. That the updated East Gwillimbury Fire Master Plan be brought forward for further discussion to a future Council workshop.

PURPOSE

This report provides an in-depth analysis regarding potential service efficiencies for the Town of Georgina Fire and Rescue Service (GFRS) and the Town of East Gwillimbury Emergency and Community Safety Services (ECSS), including exploration of three strategies for future fire and emergency service delivery:

- Strategy 1 modernized standalone departments;
- Strategy 2 modernized standalone departments with shared services; and
- Strategy 3 a consolidated composite department model delivering fire and emergency services to both communities.

BACKGROUND

Two composite departments with a long history of collaboration providing quality services to their communities

Sharing municipal borders, the Town of Georgina and the Town of East Gwillimbury have a history of working together, in particular with respect to fire and emergency services. Long-standing agreements between the two municipalities have been very effective. Specifically, the two departments work within the York Region Mutual Aid Plan. As well, Georgina provides response to emergencies on Highway 404, via a Response Agreement.

Georgina and East Gwillimbury are at different stages of growth and population. While the operating needs and circumstances of each of the services can differ, the end goal of providing cost-effective quality fire services remains the same.

In addition, the Town of Georgina has a denser population and has been effectively served with three (3) fire stations at set service levels. Two (2) of the three (3) fire stations are staffed with both career and volunteer firefighters, and one (1) with solely volunteer firefighters.

The Town of East Gwillimbury has recently experienced major population growth in geographically spaced settlement areas requiring three (3) fire stations to provide effective emergency response at set service levels. Currently one (1) station is staffed with both career and paid-on-call firefighters (aka volunteer firefighters), and two (2) fire stations staffed with solely paid-on-call firefighters.

Notwithstanding the differences, it was agreed that examining the potential to build on department similarities and to develop a future strategy that will effectively manage continued growth in both communities, would be a worthwhile exercise.

Provincial funding provided an opportunity for conducting a joint service review

A Municipal Modernization (Intake 3) grant funding was approved in January 2022 for \$356,160 to undertake this assessment for both communities. The provincial funding criteria required that the municipalities retain a third-party expert to conduct the review. In May of 2022, Emergency Services Consulting International (ESCI) was retained to undertake the technical component of the project. ESCI is an internationally recognized firm offering extensive expertise and experience in the review of related service delivery and modernization evaluations. In addition, other specialized consulting expertise was retained to provide advice on specific areas of the analysis (for example finance, HR, fleet, etc.).

The objectives of the project included determining efficiencies and modernization opportunities under the terms of the Office of the Fire Marshal's Three Lines of Defence:

- Public fire safety education
- Fire safety standards and enforcement
- Emergency response

Each Council is being provided with this report and action will only be taken after both Councils have approved the next steps.

ANALYSIS

A significant amount of research, analysis and engagement has been conducted over the past eight months

An extensive engagement program was conducted to seek input from a number of stakeholders. Key participants included members of both Councils, CAOs, senior managers, Office of the Fire Marshal, paid-on-call/volunteer staff and members of each firefighter association (a listing of participants is identified within the ESCI report - Appendix 1).

ESCI representatives participated for several days in a field trip in early summer to inventory and document East Gwillimbury and Georgina fire halls, equipment and geographical challenges in order to fully assess operational aspects of both departments.

ESCI began their work in May 2022, concluding an extensive investigation by January 2023.

Key deliverables include a comprehensive report and refreshed Fire Master Plans

The anticipated outcome of the assessment was to provide recommendations that could potentially assist with achieving desired efficiencies.

Key considerations and deliverables of the study included:

- Financial impact analysis
- Human resource analysis
- Governance model options
- Level of service assessment
- Potential shared services options
- Modernization opportunities
- Implementation recommendations

The ESCI Report (Attachment 1) was completed in January of 2023 and provides a detailed overview of the potential strategies for consideration. In addition, the Georgina and East Gwillimbury Fire Master Plans were refreshed (Attachment 3).

A particular section within the ESCI report, titled "Reimagination of the Modern Fire Service Organization", provides enlightened view on the evolving fire and emergency services.

Fire departments of both towns considered three possible strategies

Consultant assessed each of the three strategies as follows:

<u>Strategy 1</u> – modernized standalone departments

The modernized standalone departments' assessment began with the Fire Master Plans refresh. Initially, the Georgina and East Gwillimbury Fire Master Plans were developed in 2016. An update was anticipated to take place within the typical 10-year cycle. However, it was determined that current population projections could have a bearing on data accuracy. Therefore, ESCI incorporated current growth data and provided an updated technical base.

As a result of the fire master plan updates, a number of recommendations for modernizing the individual fire and emergency services were developed:

- 20 recommendations were provided for GFRS
- 21 recommendations for ECSS

<u>Strategy 2</u> – modernized standalone departments with shared services

In addition to the modernization elements of Strategy 1, there are a number of opportunities for Georgina and East Gwillimbury to share services with each other or other organizations. The shared service areas below were identified as having potential and worth investing time to explore further:

- Automatic aid
- Special teams
- Fleet services
- Training
- Fire prevention and education
- Group purchasing
- Fire station sharing
- Emergency management

<u>Strategy 3</u> – a consolidated composite department model delivering fire and emergency services to both communities

The last strategy option that was considered is a consolidation of both the Georgina and East Gwillimbury composite fire services. ESCI incorporated best practices, assessment and findings in their final report, including but not limited to the following categories:

- Organizational overview (structure and organizational components)
- Financial analysis

- Sustainable community workforce (HR)
- Data collection, visualization and utilization (Technology)
- Implementation recommendations (governance, operations, HR, etc.)
- Evaluation of the three strategies

In evaluating the in-depth results for each of the three strategies, the following was taken into consideration:

- The current climate for municipalities in the fall of 2022 is dramatically different then it was at the time of the project's initiation in the fall of 2021;
- The refreshed Fire Master Plans have reinforced previous recommendations for advances within each of the departments. It would appear that opportunities for continued growth and enhancement of standalone departments are available;
- Georgina and East Gwillimbury fire and emergency departments have a history of collaboration which has proven to be successful. The ESCI study has highlighted further opportunities to explore the relationship with respect to shared services;
- As anticipated, the analysis indicates that a consolidated composite department would not yield cost savings;
- While consolidation should be kept as an ultimate goal for consideration, there are analytical gaps that impede making a decision to proceed. Implementing specific data collection methodologies over the next few years could prove extremely helpful for future assessment;
- As noted earlier, the two municipalities are not quite aligned in their current state (for example population differences and corresponding call volumes);
- Objectives for each department continue to be met;
- There are no unexpected increases in costs for either fire and emergency services department at this time; and
- The time is not right for consolidation. As noted by ESCI, "while some benefits could be gained from a consolidation, they may not be significant enough in comparison to the challenges and losses that would be experienced".

The above is reflected in detail in the ESCI Report (executive summary section), whereby the consultant has expressed their opinion with respect to consolidation: "ESCI did not identify significant value increases in response or financial metrics that could not be reasonably achieved through each department maintaining its own identity and pursuing shared services".

In-depth joint fire fleet services study was undertaken to supplement ESCI assessment

One of the suggested shared services examined in the ESCI report under Strategy 2 (modernized standalone departments with shared services), was fleet services. It was determined early in the work that this proposal had promise and in turn, fleet specialists, Mercury Associates Inc., were retained for an in-depth review. Mercury is the largest dedicated fleet management consulting firm in North America. Its expertise includes helping organizations to improve fleet management practices, increase operational safety and efficiency, optimize asset utilization and reliability, and operate a cost

competitive fleet operation. As well, Mercury has some familiarity with Georgina's Operations and Infrastructure Department, Fleet Division, having undertaken work on their behalf in the past.

The study was limited to the maintenance and repair functions for the fire fleet assets in the Towns of East Gwillimbury and Georgina. Currently GFRS vehicles are serviced by Georgina's Operations and Infrastructure Department, Fleet Division, and ESCC vehicles are serviced by a third-party fleet maintenance contractor Dependable, located in Brampton. The question at hand was whether ECSS vehicles could also be serviced under the terms of a performance contract and if so, would there be benefits for both departments.

The study undertaken was extensive and among a number of benefits, highlighted the following:

- Efficiency improvement with clarity of roles and responsibilities for fire services and its clients;
- Increased compliance for preventative maintenance and inspection resulting in improved risk management, reduction in vehicle breakdowns, lower operating costs;
- Ability to service various types of vehicles with potential to reduce vehicle downtime and cost;
- Improved data accuracy and control with one technology platform for fleet improved data collection, cost transparency and decision making based on data;
- Lower operating cost with a practical multi-year replacement plan;
- Improved pricing with contracts with key suppliers (e.g., volume discounts, rebates, etc.); and
- The opportunity for future expansion of services.

The results of the Mercury study are encouraging and have the potential for benefits in the short-term. Georgina's fleet staff, in collaboration with both fire and emergency services, will work on the service transition planning and a service agreement development throughout 2023. Implementation would follow in 2024, subject to funding approvals through the 2024 budget process.

Shared services is the preferred strategy based on consultant's assessment

Given ESCI's opinion, that reasons to consolidate at this time are not compelling, and in light of the comments listed above, staff are recommending to proceed with the Strategy 2 (modernized standalone departments with shared services). Benefits of this approach include:

- Momentum has been developed through the work of this project. Building on the relationships and collaboration can produce positive results;
- Opportunities remain for each fire and emergency services department to grow individually and modernize service delivery;

- As outlined within the Mercury report, both departments can benefit from a skilled and fully resourced fire fleet service, to be provided by Georgina's fleet services division; and
- According to ESCI, sharing services between two fire and emergency departments has often been the impetus that sets the stage for consolidation.

The fire chiefs have also discussed aligning other areas of business that could eventually lead to efficiencies, access to broader resources and set the stage for future discussion regarding consolidation. For example, areas such as the following, but not limited to, could lead to short-term and long-term benefits:

- Developing common data collection standards that will eventually assist in a revisit to the concept of a consolidated composite department;
- Developing where possible, common measurable performance standards for the three lines of defence;
- Where possible, creating common "trigger points" associated with growth;
- Aligning the municipal fire by-laws with common language, where possible;
- Aligning standard operating procedures, standard operating guidelines, human resource policies and other policies with mutual language, where possible;
- Aligning vehicle and equipment standards, where possible;
- Exploring harmonization of Community Risk Assessment plans;
- Leverage corporate Equity, Diversity, Inclusion strategy that would be used by both fire services for future recruitment purposes; and
- Identifying further opportunities to align work procedures and service delivery.

FINANCIAL IMPLICATIONS

The proposed ECSS budgeted operating expenditures for 2023 total \$5.5 million. Based on the ESCI financial analysis, the Town's share of costs for a consolidated service could range from \$7.1 million to \$7.8 million, an increase of 29% - 41%. This is equivalent to a 6% - 8% increase to the Town's tax levy. Based on this significant impact, from a financial perspective, it would not be advisable for the Town to consider consolidated fire service when the populations and service demands of both municipalities become more similar.

Implementation costs, associated with the fleet services transition, will be brought forward as part of the 2024 budget process. All pre-work in advance of implementation will be done by internal staff with no additional budget required.

Exploring potential shared services opportunities will be done by internal staff, with no additional budget required for 2023.

Implementation of the Fire Master Plan recommendations will be considered through future budget processes.

NEED FOR PUBLIC CONSULTATION

Public information meetings were held for each community (June 28, 2022 in East Gwillimbury and June 29, 2022 in Georgina). The sessions were livestreamed, and the recordings have been posted on the Towns' websites.

For the purposes of seeking further public input in a convenient manner, an online survey was prepared and released in advance of the public information meetings. The survey remained open until the end of July and resulted in 100 responses for East Gwillimbury and 137 responses for Georgina being collected.

ALIGNMENT TO STRATEGIC PLAN



Provide programs and services that are inclusive, affordable, and accessible to all residents

Continue to advocate for a safe and livable community for our residents while leveraging opportunities and partnerships

CONCLUSION

This project identified three strategies to assess the potential for service efficiencies for the Town of Georgina Fire and Rescue Services and the Town of East Gwillimbury Emergency and Community Safety Services. In addition, as part of the project scope, both Fire Master Plans were updated with a focus on the Towns' growth projections. An in-depth fire fleet services study was also undertaken to supplement the ESCI final report.

The study concluded that both communities are well serviced by their fire and emergency services departments. While the study does not recommend consolidating the two fire departments, it does identify opportunities for shared services. This would potentially bring both municipalities in further alignment regarding their policies, procedures, data management, and other components. A consolidated composite department remains of interest to both municipalities.

A similar report and recommendations will be considered by both Councils.

APPENDICES

Appendix 1 – ESCI Final Report "Innovation and Modernization of the Fire Services for the Town of Georgina and the Town of East Gwillimbury"

Appendix 2 – Mercury Executive Summary and Report "The Town of Georgina and the Town of East Gwillimbury Joint Fire Fleet Services Alternatives Assessment"

Appendix 3 – Refreshed Fire Master Plan

Reviewed and Recommended by:	Approved for Submission by:
Original signed by	Original signed by
Rob McKenzie Fire Chief/CEMC	Thomas R. Webster Chief Administrative Officer

Appendix 1

Emergency Services Consulting International (ESCI) Final Report – Comprehensive Joint Fire Services Review

"Innovation and Modernization of the Fire Services for the Town of Georgina and the Town of East Gwillimbury"

> Report No. ECSS2023-01 February 14, 2023 Total pages - 180

Innovation and Modernization of the Fire Services

for

the Town of Georgina

and

the Town of East Gwillimbury

Ontario, Canada





January 27, 2023



Emergency Services Consulting International Providing Expertise and Guidance that Enhances Community Safety

Acknowledgements

Emergency Services Consulting International (ESCI) would like to acknowledge the input and support of East Gwillimbury and Georgina's Mayors and Councils, their senior and administrative staff and the personnel of the East Gwillimbury and Georgina Fire Services.

Project Team

Ron Jenkins, Georgina Fire Chief Rob McKenzie, East Gwillimbury Fire Chief Olga Lawton, Georgina Strategic Initiatives Maureen McCauley, Project Advisor

ESCI would like to recognize other individuals from agencies external to the two towns whose insights were also valuable in our gathering a complete picture of the two organizations; we appreciate their input.



Executive Summary

Fire departments across North America are being challenged to rethink how they approach the services they provide to their communities. Both the Canadian Association of Fire Chiefs (CAFC) and the International Association of Fire Chiefs (IAFC) have identified that cultural, behavioral, and environmental changes over the past few decades have created opportunities for the industry to review, if not rethink, what services they provide to the community and what it takes in resources and finances to provide those services. (Reports from both organizations on these issues are appended to this report.)

In addition, motivations of greater efficiency and cost savings at all levels of government are also catalysts for sometimes difficult evaluations of how government provides services. Lastly, potential demographic growth in both communities, more so in East Gwillimbury, means changes are coming. So how should local fire departments put all of this together in a credible, deliberate manner that provides long-term reliable value to their communities with a modernized fire department?

The Towns of Georgina and East Gwillimbury have acknowledged these issues and have chosen to update their Fire Master Plans as well as examine the opportunities for moving their fire departments into the future. In this report, the fire departments of both towns are considering three possible directions of moving forward:

- 1) Maintain their individual identities as standalone organizations
- 2) Maintain their individual identities as standalone organizations and share some services
- 3) Pursue a consolidation that creates a single fire department organization serving both communities.

Pros, cons, impacts, and expectations of each of the options are comprehensively outlined in the following report along with a simplified pros/cons table at the end of the report breaking down various organizational areas of responsibility that include governance, management, administration and planning, capital assets, finances, operations, education and fire prevention, training, human resources, and corporate shared services.

From a practical evaluation perspective, the report fundamentally uses the primary decision point to be the question of the respective fire departments maintaining their individual identities versus a consolidation of the two organizations. Each of the studied areas were evaluated for both positive and negative impacts of each of the options and compared against the added value that would be received via a consolidated organization.

The main advantage to the first option of each department maintaining its own identity can be summarized in that each department can retain its own values, culture, and community accountability. The fire department retains the character desired by the local community. The main weakness is that the benefits of a larger organization are not as available. In the second option, all of benefits of the first options are retained with the understanding that there could be some financial and efficiency gains through the sharing of services between the two towns. The main weakness is that shared control must be coordinated between the two communities.

In the third option, the primary benefits to a consolidation would be potential economies of scale, efficiency improvements in the service delivery models and functional depth being



increased which could help with future cost avoidance. The main weakness is that loss of local identity and a coordinated shared control that exceeds what would be required in option two.

When ESCI performs studies on departments considering some form of consolidated service delivery, there is hope that a thorough analysis will arrive at a conclusion that would make elected official decision-making fairly straightforward. The analyses would either conclude that it is obvious to consolidate as the value gained would greatly exceed whatever losses would be incurred, or it is obvious to not consolidate, that is, the expected value gain would not exceed perceived losses. There are then those situations where the gains or losses do not significantly outweigh each other. In ESCI's opinion, this is where Georgina and East Gwillimbury find themselves.

During the study, ESCI noted differences between the towns such that it was not clear that the benefits of a consolidated organization would not outweigh what would be perceived as losses. Complicating the decision-making factors that are measurable, such as data, need to be weighed against factors that are not measurable, such as culture change. Differences, such as service prioritization, organizational approaches, and local preferences, while often present in organizations wishing to consolidate, need to be reconciled. These are factors that ESCI noticed between the organizations and would require greater consideration for consolidation. ESCI did not identify significant value increases in response or financial metrics that could not be reasonably achieved through each department maintaining its own identity and pursuing shared services. In summary, while some benefits could be gained from a consolidation, they may not be significant enough in comparison to the challenges and losses that would be experienced.

ESCI does feel that both towns retaining their individuality and sharing services (option 2) is the option that allows for a retention of both town's pasts, cultures, and current philosophies while opening the door to greater interaction between the two departments. When the two organizations are successful in expanding services, they can return to review the benefits of consolidation at a future time.



Table of Contents

Acknowledgements	1
Project Team	1
Executive Summary	2
Introduction	6
Background	6
Project Approach	8
Assumptions	11
Challenges	12
Methodology	12
Three Lines of Defense	13
Re-imagination of The Modern Fire Service Organization	14
Recognition of Industry Evolution	14
Thinking Differently	15
The Composite Organization	19
Adaptation of Workforce	20
Deployment of the Three Lines of Defense	23
Equity, Diversity & Inclusion (EDI)	27
Moving Forward	28
Strategy 1: Modernized Standalone Department	29
Introduction	29
Georgina	30
East Gwillimbury	32
Strategy 2: Modernized Departments with Shared Services	35
Shared Services Summary	35
Opportunities	35
Strategy 3: Modernized Consolidated Composite Department	47
Organizational Overview	47
Organizational Structure	50
Finance	64
Cost Allocation	74
Potential Funding Scenarios	76
Sustainable Community Workforce	80
Organizational needs of a composite department	80



Redefining "Operational" Staffing	84
Modern and Composite Service Delivery	87
Data Collection, Visualization, and Utilization	91
Technology for Improved Community Outcomes	91
Summary Consolidated Fire Service vs Modernized Standalone Departments	93
Community Survey Results	101
Appendices	103
Appendix 1 - Definitions and Abbreviations	103
Appendix 2 - Table of Figures	104
Appendix 3 - Cost Allocation Methodologies	105
Appendix 4 – Implementation Strategy Sample – Consolidated Composite Department	111
Appendix 5 - Graphics	126
Appendix 6 - Canadian Association of Fire Chiefs White Paper	126
Appendix 7 - International Association of Fire Chiefs White Paper	126



Introduction

Background

In spring of 2022, the Town of Georgina ("Georgina") and the Town of East Gwillimbury ("East Gwillimbury") contracted with ESCI to update and develop a report that would provide direction towards the modernization of both communities' emergency services. The work included updates to each community's existing Fire Master Plans (FMPs) as well as exploring innovative ideas as to the modernization of the service. Of particular interest was the assessment of opportunities available for modernization of the two standalone departments, as well as the potential consolidation or amalgamation of the two communities' fire and emergency services.

With some provincial guidance encouraging modernization in general within the municipal sector, the two communities were interested in the feasibility, benefits, and processes for future opportunities.

The final deliverables of this project include:

- 1) Fire Master Plan Updates with modernization component recommendations for each community
- 2) A dedicated report on Innovation and Modernization of the Fire Service to target three elements:
 - a. The modernization of the individual fire and emergency services departments
 - b. A model of the individual and modernized fire and emergency services departments remaining as is while sharing services between them, and
 - c. A consolidation or amalgamation of both departments based on a single composite fire and emergency services department between the two communities

Data collection was undertaken by both departments (e.g. asset information, financial data, internal/external agreements, etc.).

In total, more than 50 virtual and in-person interviews and group discussions were arranged for the project consultants to seek input from a wide range of stakeholders:

- 14 members of both Town Mayors and Councils
- 12 senior staff members
- 13 Fire Department management members
- Full-time and paid-on-call/volunteer focus group discussions (four meetings)
- Association representatives
- 9 external agencies

In addition, public information meetings were held for each community (June 28 in East Gwillimbury and June 29 in Georgina). The sessions were livestreamed and the recordings have been posted on the Town's website.

For the purposes of seeking further public input in a convenient manner, an online survey was prepared and released in advance of the public information meetings. The survey remained open until the end of July and resulted in 100 responses for East Gwillimbury and 137 responses for Georgina being collected.



In late June, representatives from ESCI were present for a three-day site visit. This in-person engagement was intended to provide the consultants with an opportunity for site tours to assess first-hand the fire stations, equipment, technology and local geography.

This allowed the consultants to gauge the overall operations of each department.



Project Approach

The project's main objectives were providing direction to both fire and emergency services departments going forward. The York Region Official Plan had recently identified East Gwillimbury's growth potential from its existing population of approximately 37,000 to approximately 125,000 by 2051. Georgina's population (49,000), which is currently larger than East Gwillimbury's, is also scheduled to grow to 70,300 by the same time. The combined population is expected to be near 200,000 by 2051. Given the growth projections for both municipalities, it's critical that fire and emergency services develops a plan to coincide with this growth.

Below are projected population numbers:

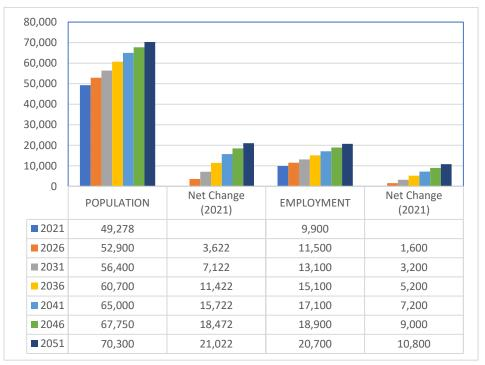


Figure 1: Projected Georgina Population/Employment Growth¹



¹ 2022 York Region Official Plan, https://www.york.ca/york-region/regional-official-plan

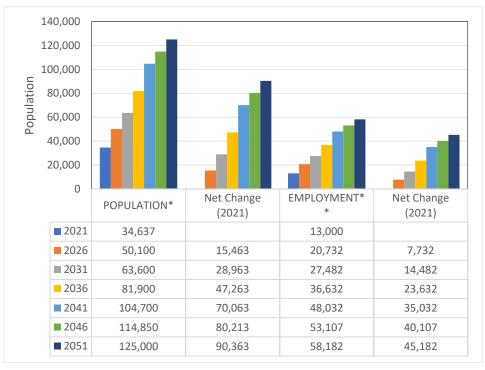


Figure 2: Projected East Gwillimbury Population/Employment Growth²

The chart below represents a comparison between population projections in Georgina and East Gwillimbury based on York Region Official Plan data. The graph indicates that the population of both municipalities could potentially equalize just after 2031.

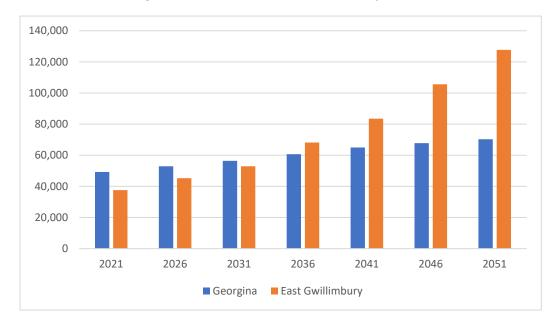


Figure 3: Combined Population Projections

² 2022 York Region Official Plan, https://www.york.ca/york-region/regional-official-plan



While it is often thought that modernization is largely technological or something that is measurable, it can also be something that is intangible and reflects a modernized philosophy of service. There is no question that the number of fires across the country have steadily declined over the past several decades. This is due to increased fire and life safety awareness and new detection and suppression technologies. However, based on the 2017-2021 statistics provided by the Office of the Fire Marshal, Georgina and East Gwillimbury have not seen the same trend.

Georgina and East Gwillimbury fire and emergency services departments have established three possible directions and these three options have been established as objectives to be evaluated. They are:

- remaining as two separate modernized standalone departments;
- remaining as two separate modernized standalone departments with shared services; or
- consolidate into one composite department.

Broadly speaking, the report uses the first possible direction to outline the 21st century approach to fire service modernization as well as the specific applications of these concepts in each department's master plans.



Option 1: Modernized Standalone Departments

In the modernized standalone emergency services department, each department retains its identity as a division of the town's local government overseen by that town's elected officials. The modernization of the emergency services department includes the incorporation of not only modern technology and practices but the incorporation of organizational concepts that reflect the current culture and latest practices of excellence.

Option 2: Modernized Standalone Departments with Shared Services

This option incorporates all the elements of the first option but includes the possibility that sharing some services between the organizations could provide some efficiencies and/or cost savings.

Option 3: Consolidated (Amalgamated) Composite Department

In a consolidated composite department, both organizations combine into a single organization overseen by a joint oversight governing body comprised of representatives from both communities. In this option, both organizations combine and functionally become an independent organization responsible to a single fire chief that is accountable to the joint governing body and each town's elected officials providing formal oversight. Funding support for this new composite department comes from a cost allocation formula agreed upon by both towns.

Assumptions

The Georgina and East Gwillimbury project team provided assumptions that were to be used in ESCI's analysis of the options however, the assumptions were intended to be a guide and not necessarily restrict innovative approaches. Those assumptions were:

- One consolidated composite department would utilize "one employer"
- Fire stations would remain the property of each respective municipality
- The tangible capital assets would be inventoried at the onset and then pooled
- The composite department model would be maintained under a consolidated department analysis
- There would be no job loss for full-time staff, paid-on-call staff or volunteers
- The analysis of a consolidated composite department will have a functional program focus on the three lines of defence (education, enforcement, response)
- Consideration will be given to potential alternate sharing arrangements for localized specialized services
- Other assumptions, as identified by the project team, stakeholders and consultants throughout the project



Challenges

The modernization of emergency services departments is often confined to the evaluation of operations, technologies, and equipment as these tend to be the most tangible and visible. Consequently, they are the easiest attributes to grasp. The fire service has long histories and traditions that are often desired to be preserved as they are one of the few unchanged elements of a community that create links to the cherished past. Consequently, departments often find that operational changes and technology upgrades that are valuable from a service delivery perspective, can be implemented or incorporated while leaving the less tangible organizational culture and its history intact. This long history and traditions should be embraced, but not prevent the organizations from moving forward.

The challenge for the modern fire service is adapting to an expanded mission that will still include its original purpose but due to cultural change and successful fire protection efforts include new purposes, ways of conducting business, and organizational cultures while still being prepared for a fire risk that will never be completely eliminated. The Towns of Georgina and East Gwillimbury are progressive in evaluating options that accomplish this.

Modernization does not include just new tactics, technologies, and equipment but entails organizational adaptation, atypical service delivery models, and making sure adequately trained resources have what is needed to move forward.

Methodology

ESCI's approach to the project was broken down into several steps that began with understanding the existing organizations, soliciting stakeholder input about the general future of the emergency services departments, updating existing master plans, looking at possible options to move forward and then providing a path to consider for moving forward. To begin understanding the existing organizations, ESCI requested numerous organizational documents that included policies, business and operational practices, finances, community demographics, resource inventories, and compliance requirements. In addition, response, financial, and geographic data were also requested. Through the diligent work of staff from both departments all of this documentation, information, and data requests were uploaded to a webserver that the entire project team was able to access in record time.

As a part of the project initiation, ESCI began constructing community survey interviews and scheduling over fifty stakeholder and stakeholder group interview sessions. Community interaction began with evening online presentations to community members and was followed up with online surveys that were open for approximately six weeks. In late June, a team of three ESCI consultants, including one from western Canada, visited both towns for one and a half days of meetings, in-person interviews, and visits to the fire halls.

Once this initial assessment and information uploads were complete, ESCI's next step was to update each community's Fire Master Plans (FMP) last completed in 2016 and 2017. The new FMPs were to include updated figures and updates to recommendations that were part of the prior plan. In addition, ESCI added "modernization" elements to applicable sections that provided suggestions and recommendations on how the emergency services departments could modernize themselves.



Lastly, the project analysis was to also provide information and suggestions on a modern concept of improving service and efficiencies by combining both communities' fire and emergency services departments into a single larger organization.

Three Lines of Defense

Rather than a single focus on fire suppression activities, a foundational element of this study is the Office of the Fire Marshal and Emergency Management (OFMEM), three lines of defense in relation to servicing the community. As communities grow, OFMEM advocates incorporation of all three lines of defense in order to keep communities safe. The three lines of defense include:

Public education is the key to mitigating the fire and life hazards before they start. In addition, changing the community's attitudes and behaviors as it relates to fire safety. This line of defense help Ontarians understand that working smoke alarms save lives. <u>Examples:</u> workshops, open houses and demonstrations, school presentations to children, persistent reminders through signage and local news media, etc.

Inspections and enforcement is a requirement to ensure that community is in compliance with the Ontario Fire Code. The code requirements are there to protect community and firefighters from the impact of fire.

<u>Examples:</u> scheduled inspection of identified occupancies, smoke/carbon monoxide alarm programs, new construction inspections, etc.

Emergency response is there to address all hazards in the community, not just fire. The fire department should be prepared to respond in an efficient and effective manner to mitigate the emergencies.

<u>Examples:</u> fire response, medical calls, motor vehicle collisions, specialized rescue, confined space rescue, etc.



Re-imagination of The Modern Fire Service Organization

The contemporary fire service's rate of change and associated impacts are exponentially growing. What took the industry years to achieve can now be done in months. The changes experienced over the last fifty years will be achieved in a fraction of that time. Change is occurring at a much faster rate than ever before. The leaders of a modern fire service must be proactive and work in an organizational environment ahead of this rapid growth.

To move the industry, leaders must consider the fire service tradition and the modern community firefighters serve. The success and sustainability of modern organizations hinge on the ability to be proactive and future-thinking while mitigating the challenges at the forefront. This creates an opportunity to achieve a primary objective: to create a community perspective that the fire service provides both traditional and non-traditional services in a community-centered way. By executing this objective, fire service organizations can begin breaking down barriers, defeating threats to sustainability, and filling community gaps with measurable and recognizable community outcomes.

Leading organizations both proactively and reactively is not a simple task. It will be essential to address emergency services and response updates while also considering the practices of reducing community risk, establishing a change-minded culture, developing intentional internal and external partnerships, increasing data analysis practices, and implementing new applications of technology. Leaders will need to think differently about how organizations define firefighters, their roles, and their purpose in communities. When departments begin to align cultural changes with a balanced community risk mitigation and emergency response, reimagined modern fire services are born.

Recognition of Industry Evolution

Fifty years ago, defining the fire service was straightforward. The industry was built upon the foundation of activities reactive to the community environment. The industry's participants, mainly firefighters and the citizens they served, were aligned on service-delivery priorities and the needs for the department. When the community called for help, the firefighters responded quickly and mitigated the hazard, primarily fire.

Over the last fifty years, however, the fire service experienced changes. Those changes included the introduction of 9-1-1, improvements in personal protective equipment, firefighters riding inside moving apparatus rather than outside, lack of or reduction in provincial and federal funding organizational structure, different service delivery models and due to aggressive fire safety awareness efforts, a reduction in the number of actual fires. The old fire service adage, "one-hundred years of tradition unimpeded by progress," cannot be farther from the truth anymore. Out of survival, the industry is recognizing the growth and change occurring in the communities they serve and has adopted a culture where tradition and progress now go hand in hand.



The future of the fire services is in the hands of today's leadership generation. The 2022 and beyond leadership generations will likely manage more change than many of the past generations combined. To prepare the organizations for tomorrow, the leaders must address not only the issues presented today but also the issues of tomorrow. They are at a critical intersection for which they must choose to accept a more traditional approach to service delivery or begin thinking differently.

Thinking Differently

As Peter Drucker once said, "The best way to predict the future is to create it." To reimagine the modern fire service organization, we must begin creating it today by thinking differently. Creating sustainability in fire departments requires planning and execution so that future generations of firefighters are not threatened by today's change. However, fire chiefs do not have a crystal ball to provide unwavering insight.

First, thinking differently revolves around matching broader community needs with appropriate and effective resources, not just fire safety. Department and community leaders who think differently will create a sustainable fire service that not only responds to fire emergencies but leverages the fire service brand to view the whole community as an opportunity for prioritizing services.

Second, thinking differently means the fire service can embark on a re-identification to improve deployment. Re-identification does not require breaking away from traditional values and branding. It means rethinking the fire department's mission, purpose, and position. As an example, in 2021, Mesa Fire & Medical Department in Mesa, Arizona, changed its name. The department included "Medical" to account for more than 75% of responses to EMS call types. Additionally, their mission began to creep toward training children on CPR, improving outreach around safe driving and installing safety devices for elderly community members.

Third, to think differently, leaders first need to address the perception of the fire department's value and redefine the firefighter. Fire departments across Canada and the United States are threatened by decreased value perception, lack of provincial or federal funding, and recruitment difficulties, just to name a few. Using elements of community risk reduction programs, fire and emergency services departments can conduct activities that provide community value and recognizable outcomes. Putting redefined firefighters in the forefront of positive change institutionalizes a community's reliance on their community fire service. When communities begin to recognize the added value firefighters provide in addition to emergency response, they create sustainability for the industry.

Fourth, when departments begin identifying community needs and prioritizing resource deployments, challenges arise. These instances are excellent opportunities to explore alternative service-delivery models. When departments and communities collaborate, strategic partnership possibilities become visible. Modern fire service organizations will experience challenges to the full benefits of effectively and efficiently meeting community needs without fostering and leveraging partnerships. These partnerships improve outcomes, decrease duplication of efforts, improve efficiency, and decrease the workload of the fire department staff.



Firefighter Identity

Redefining the firefighter is an essential aspect of creating the future. The demands on today's fire department employees are in stark contrast with the past. The physical, social, technological, and emotional environments are so much different today. Firefighters are no longer primarily fighting fires. Today, firefighters provide social services in conjunction with emergent and non-emergent services. The greatest characteristic of the fire department employee is no longer to be the strongest and bravest man in the community.

The primary requirement of today's firefighters is empathy for their fellow humans. A modern fire service organization will support this environment through updates to facilities, hiring practices, recruitment, and retention efforts needed to align with the reimagined firefighter. People of differing backgrounds, cultures, and professions remain engaged with an organization's mission when they feel included in collective progress.

From emergency medical incidents to aiding a family's rehousing after a fire, social service is a top priority for community needs. When departments work to hire a diverse and inclusive workforce, they experience success in achieving the mission. Community members in need seek out assistance from people with similar backgrounds and communication methods. Gaining community support and future sustainability means redefining the firefighter and placing increased value on soft skills such as compassion, patience, and understanding.

Culture Strategy

To be successful, however, leaders will need to intentionally address the behaviors of the organization. Creating a change-culture is vital to the organization's future. Chief Alan Brunacini once said that firefighters hate two things: change and the way things are. Labor associations, elected officials, department leaders, and the general staff must be aligned on the direction and reason for organizational change. Implementing the reimagination of the modern fire service organization principles will require strong leaders and coordination of change agents at all levels.

Deploying change requires people, and people are the future of the reimagined fire service. Because of today's stresses on diminished value perception, funding uncertainty, and recruitment difficulties, the fire department staff is stressed. The daily exposure to stressors in both administrative and operational environments is now directly tied to increased rates of cancer, behavioral health issues, and other medical challenges. The health and wellness of the workforce is a key component of sustainability.

Today's leaders must address physical and emotional health. From the processes and procedures around firefighting equipment cleaning and transportation to stress-debriefing activities, physical fitness, and routine counseling services, the modern fire service will have to think differently. Additionally, creating a culture of change will also require a cross-organizational culture of open-mindedness, acceptance, and discussions on topics not generally spoken openly about in fire halls.



Technology/Data

Lastly, many of the topics discussed above revolve around change, workload, efficiency, and sustainability. Leveraging technology and data in the reimagined fire service lays this foundation. Using technology and data goes far beyond incident reporting. The topic addresses mobile data sharing, field data collection, community data input, data analytics beyond response performance, and data-driven decision-making. Technology, if planned and deployed appropriately, can reduce operational and administrative workload significantly. Using data analysis in non-traditional ways can provide early indicators for employee stress and burnout. The reimagined modern fire service will use technology and data throughout the organization in meaningful and practical ways.

Community Risk Reduction

Modern fire service organizations can articulate how to think differently and adopt a broader view of the fire service through community risk reduction. Community risk reduction (CRR) is not code enforcement and public education. Instead, it is a whole-organization approach to providing programs and services to best meet community needs. Embracing this broader view and applying the models of CRR, elements such as fire suppression, medical response, technical rescue, recruitment, incident command, and functional fitness all exhibit ties to improved community outcomes.

The real success of a modernized and innovative organization is rooted in data-driven risk assessments. Incremental risk assessments, starting small and growing over time, will provide valuable insight into the community's needs. The risk assessment can guide organizational and community priorities, resource deployment, training academy curriculums, social media, incident command strategies, functional fitness, human resource practice, and policy. A good risk assessment starts small to answer specific questions and then naturally grows over time.

The fire service industry is also beginning to measure everything. From the time staff members spend watching an online training video to the time it takes crews to dress out and roll an apparatus. Slow turnout times and skipped training may have measurable impacts on community outcomes. Thus, departments are entirely on board with the adage, "what is not measured cannot be improved." However, can leaders genuinely articulate why departments use many benchmarks and performance analytics? Can they paint an accurate picture of community opportunities and challenges by visualizing these benchmarks across a timeline?

To transition toward thinking differently, leaders should first consider a simple timeline. In the fire service, many of the timelines start with incident response and include downstream times like "dispatch," "enroute," and "on scene." In most cases, the departments' data stories end with marking a unit back "in-service." There are items, however, on the timeline that contribute to the pre-incident dispatch, which include incident "discovery," "notification," and "hazards and risks." Additionally, after units return to service, there is time for which the staff and community participate in the recovery process.

Department leaders and front-line staff understand that prolonged response times negatively impact the community. For example, a seventeen-minute initial response to a cardiac arrest would likely influence the patient's outcome. Additionally, a delay in incident discovery or a lapse between arriving on the scene and finding the actual emergency will also affect the outcome. The number of scenarios that influence outcomes is overwhelming.



Incident and Recovery

To simplify the thought process and gain a broader view using community risk reduction, modern fire service leaders should think about our communities using only two primary benchmarks. The first is "incident," and the implications are straightforward. If organizations and community partners institute strategies to mitigate the hazards and risks before an incident occurs, that is called prevention. But unfortunately, loss of control, bad decisions, simple fate, and general human nature will always be excellent incident-generators. No matter how strong the prevention activities are, communities will always require an appropriately sized and reliable emergency response system.

When an emergency happens, the next key benchmark is "recovery." The list of opportunities and influences for the department and community to successfully move across our timeline and achieve recovery are many. Considering a typical emergent response, an efficient response and move towards recovery is composed of a quick turnout time, a knowledgeable driver/operator, good crew management, and reliable training. In the same example, a delay caused by, a driver unfamiliar with the town park's primary access points, poor training, missing equipment, and no follow-up will push "recovery" far down the timeline.

Thinking differently and using these two benchmarks, the goal here has a two-fold approach. Either modern fire service leaders prevent an incident's occurrence or move "recovery" as close to "incident" as possible. In these terms, leaders can look at cardiac arrests, structure fires, pedestrian accidents, falls, and even chronic conditions in a different light. This approach also shows how training and credentials play a unique role, how strategic partners influence the timeline, and how risk reduction in the community is broader than just code enforcement. Additionally, thinking in this manner conveys how incident command, station design, firefighter fitness, and even code enforcement can impact recovery. From the timeline perspective, shrinking or swelling between the incremental benchmarks will push or pull "recovery" to or from the "incident".

The figure below (full page in graphic in Appendix) visualizes many of the elements that may influence incident generation or shrink or swell the timeline.

To consider the factors that influence the road to recovery, leaders can start with some of the elements outside of our control. For example, the time of day and day of the week played a crucial role in discovery and notification. Additionally, the social factors, including population density, human behavior, and bystander assistance, pulled recovery closer to the incident.

An analysis can occur with any incident response and will expose opportunities and influences of community risk mitigation. Furthermore, leaders can visualize more of the elements contributing to community risk reduction along the timeline. A good risk-based code enforcement program may prevent incidents by mitigating hazards and risks, but it also shrinks the timeline between the incident, discovery, and notification. Concurrently, tying post-incident fire investigations into firefighter training, public engagement, and code enforcement provides impacts across the spectrum.



The Composite Organization

Innovative and modernized fire service organizations think differently to establish organizational priorities. They visualize the impacts of their activities and response performance to best meet the needs of the community. These fire service organizations use robust risk assessments to identify community needs and prioritize service and program delivery. Focusing on preventing incidents through public education and enforcement is only half the battle. Thinking differently and analyzing the response to identifying strategies to impact recovery is the other equally important half.

Emergency response, however, doesn't particularly mean large fire trucks with lights and sirens. Moreso, from a higher vantage point, a response doesn't need to always be emergent to be considered a response. Fire prevention and public education deal with severe hoarding issues, unsafe structures due to fire code issues, illegal grows, etc. Taking into account the guidance of a community risk assessment, a response can look very differently from community to community, and those filling the response position may not even be fire service personnel.

When modern fire departments develop organization and community priorities using risk assessments, forward-thinkers see the opportunity in alternative service and program models. Paid-on-call personnel can provide not only just-in-time service delivery but also services that meet specific community needs. However, the challenge is many paid-on-call personnel are not available for non-emergent needs, and an innovative fire service organization must look outside the box.

Partnerships

Community partnerships are a vital element of innovative fire service organizations. With limited staffing and resources, community partnerships provide an opportunity to decrease workload, increase efficiency, and avoid service duplication. Creative partnerships come in many forms and can provide a wide range of opportunities. For a moment, think about the reach that food delivery services could offer and, even more importantly, food delivery services that cater to the elderly or at-risk populations.

From a response diversion standpoint, integrating community service organizations and provincial resources into the emergency response framework can have significant impacts on a modern fire service organization. Through technology and policy updates within the emergency communications center, 9-1-1 systems can triage and prioritize emergencies and divert low-priority or non-emergent requests for services.

Using the 9-1-1 system's primary resources for routine needs mismatches resources to needs. Partnering with nonprofit or provincial organizations to begin mitigating frequent 9-1-1 system utilizers can increase the reliability of emergency response. Using data and technology can improve effectiveness and efficiency. Data analysis can provide historical patterns and predict future activity. Embracing mobile technology and simple automation can quickly match resources to community needs.

As an example, fire and paramedic services are called to an unknown problem at a residential address that is familiar to the crews. Upon arrival, and to no surprise, the elderly woman is not experiencing an emergent need. With the permission of the occupant and using that apparatus' mobile tablet, the company officer fills out a simple form outlining the situation and non-medical



needs. Upon submission, the local church's outreach representative, a nonprofit pharmacist group, and the local adult protective services organization are notified. A local fire service representative provides coordination and collaboration, the church provides a routine companion service, pharmacy volunteers make a recommendation around prescription needs, and social service begins oversight.

Matching community response and partnership is a vital part of the modern and innovative fire service organization. Viewing the whole community through the lens of risk-based service delivery, fire service leaders see the opportunities in partnering with organizations more suited to match the needs of individuals understanding that incident prevention and recovery-focused community response generate the greatest opportunities for improved outcomes. Modern, innovative fire service organizations understand the department's and community's priorities and best matches them to program and service delivery.

Adaptation of Workforce

The National Fire Protection Association (NFPA) publishes the standard that defines the knowledge and skills required to be a firefighter. NFPA 1001, *Firefighter Professional Qualifications*, is a standard used throughout Canada to guide recruitment, selection, and training. New firefighter candidates complete training hours and tasks through structured learning that consistently aligns the NFPA 1001. This standard is the foundation of being a firefighter.

Many times a year, ESCI conducts studies that solicit community feedback to develop strategic and master plans for public safety organizations. In that process, ESCI queries the community's expectations and service delivery priorities. Generally, most communities expect fast service, well-trained staff, and priorities focusing on fire suppression and ambulance transport. The community defines firefighters in the traditional sense and in alignment with NFPA 1001.

Furthermore, every child holds virtually the same definition as NFPA, just without the technical jargon. Throughout society, parents and teachers define firefighters as larger than life, brave, and always available for fire emergencies. Many children's books illustrate the same definition and generally include hose lines, pictures of equipment, and other components to drive a child's imagination. Therefore, the general public across both Canada and the U.S. are generally aligned in their perception of how fire departments define firefighters.

In a modern, innovative fire service organization, the leaders think differently and embrace the change while maintaining alignment with appropriate traditions. From recruitment to filling positions to retaining staff to serve the community, it is important to look at staffing in a differently light.



Recruitment

From the whole-organization perspective in the modern fire service, not all firefighters need to extinguish fires, perform emergency medical care, or operate in hazardous environments. Some firefighters are best suited for school-aged education, public engagement, code enforcement, and non-emergent incident response. The use of volunteer, paid-on-call, and part-time staff for emergency operations is well known but capturing the degree of this involvement in public engagement, education, and non-emergency interaction is much less tracked.

Across Canada and the U.S., fire departments struggle to recruit individuals to fill vacant firefighter positions, both career and volunteer. Fire departments are responding partially by discussing the role and definitions of firefighters and its impact on the practice of recruitment. Recruiting both traditional and non-traditional firefighters from the communities is important. Fire department members have more of a connection with the community when they serve familiar neighborhoods. During emergent and non-emergent activities, community members are more receptive to services and react more positively when familiar people are assisting. Furthermore, hiring members from the local community, while expanding diversity, also achieves more buy-in from the public. In one American state, leaders are discussing publicizing what firefighters actually do in the community beyond operations and recruiting both firefighters and the public to fill roles traditionally filled by non-operational staff.

Recruiting paid-on-call, part-time, and full-time staff to work within the non-emergency environment stabilizes workloads and increases progress toward measurable community outcomes. Trained educators from the local school systems, retired healthcare workers, social service professionals, and more can fill voids as modern "firefighters" and take part in the brand while increasing community capital.

Training

When innovative, modern organizations recruit from the community for modern firefighters, the next opportunity is to modernize the organization's approach to member training. Just as recruiting from the local community achieves buy-in and positive outcomes, training personnel specifically on the community's risk is equally as important. While a modern and innovative fire service organization uses a comprehensive risk assessment to drive program and service delivery, that program and service delivery is only as good as the training deployed.

As an extreme example, the Georgina and East Gwillimbury fire departments do not train and deploy resources to Lake Simcoe to mitigate rip currents as Florida departments do. Alternatively, Florida fire departments do not train for ice rescue and extreme hypothermia, as seen in Georgina and East Gwillimbury. These two contrasting communities do not need a comprehensive risk assessment to make these decisions however, there are many other elements that create contrast between communities that risk assessments expose.

With a comprehensive risk assessment, the department can better understand how people live, communicate, and travel. Risk assessments can outline the prevalence of certain medical problems, the instances of poverty and government assistance, and identity uniqueness between neighborhoods. Not only does the risk assessment drive the services, but it also drives member training.



Training academies and routine staff education should create a competency foundation based on industry standards, and risk assessment should fill in all the remaining gaps. From language training to guidance on navigating community health care challenges, training firefighters based on a risk assessment is highly recommended. Just as Florida and the Georgina/East Gwillimbury communities' water rescue resources are fundamentally different, so are the outputs of the community risk assessments and thus training requirements.

Once a modern and innovative fire department redefines the firefighter's role and finds firefighters with community connections and training through community-specific guidance, the community becomes a better place. The fire department personnel are working toward goals that they buy into and with a community that trusts them. The training and education the modern department provides incorporate data and perspectives to effectively achieve the best possible outcomes from and for the people we serve.

Community and Social Services Deployment

The modern fire service organization recognizes the changes in service delivery demands that have occurred over the past fifty years. When the fire department was first imagined, the profession's primary mission centered around fire suppression activities. Over the last fifty years, however, a shift in service demands and priorities have occurred pushing to a realignment effort with the community.

In progressive fire departments, leaders recognize the expansion from the traditional mission but continue to utilize the fire department brand to produce community outcomes. As an example, during the COVID-19 pandemic, fire departments across North America took part in community vaccination efforts.

Utilizing the components of community risk reduction, departments are moving forward armed with a risk assessment and continually utilizing data analytics, partnerships, and the new fire department identification to guide service delivery. Reimagined and modern fire service organizations, in addition to fire protection, have the potential to be more involved in community education and social services based on specific community needs.

As another example, the City of Charlottesville (VA) Fire Department embarked on an effort to reduce the reliance of community members on the 9-1-1 system for primary care. Using data to drive decisions, the department identified that a large percentage of responses were from only a few individuals in the city. In an overall effort to match appropriate services with individual needs, the department needed to reduce the emergency response value to incidents that did not require emergency responders. The Frequent 9-1-1 Utilizers Workgroup started off with a chief fire officer, a fire department data analyst, and a director of social services, all of which were city employees.

In the end, the group was comprised more of community partners and special-interest group advocates than city employees. The local hospital, local public health department, police department, volunteer rescue squad, community mental health board, nonprofits focusing on homelessness and hunger, and food delivery services all sent a representative to create community outcomes. It did not take long for the Charlottesville Fire Department to realize the best practice was to develop community and social service programs through partnership and collaboration. Modern fire departments do not do it all but they can foster relationships and work with community partners.



As documented above, the approach of community and social service is not about fire, fire prevention, or traditional deployment of services. The approach uses community risk assessment and reliable data to drive decisions. In many North American fire departments, leaders generally announce their departments respond to 67% medical calls and 33% non-medical. Unfortunately, this misrepresents the actual response performance in most communities. (Non-medical is any call for fire department service that does not require a patient assessment. This includes fires, gasoline leaks, stuck elevators, power lines down, etc. From 2019 to 2021, Georgina's medical/non-medical split was 66/34 and East Gwillimbury's was 53/47.)

In modern and reimagined fire service organizations, it is important to clearly articulate the actual response. Using data, staff hours, incident commitment times, and incident reports, a fire service leader will likely find that less than 1% of responses are actual fires that require extinguishment. This perspective opens up an opportunity to think differently and move beyond traditional fire service activities. Using round numbers as an example, if 10% of an agency's call load is commercial fire alarms, a commercial fire alarm mitigation program, service fee, and updated city policy may be in-store. If 10% of the medical incidents results from three addresses, then a collaborative partnership approach to matching resources with individual needs can gain large decreases in incident response workload.

The key here is that, although the fire department's identification is its greatest asset through branding, fire suppression does not necessarily need to be at the forefront. A good risk assessment and the robust use of data analytics can more appropriately align program and service delivery to reduce community risk. When fire departments begin intentionally working in the community and expanding their services, the organization's perceived community value increases, and in turn, the organization is more sustainable.

Deployment of the Three Lines of Defense

Since 1997, fire service organizations have been balancing the three lines of defense as set forth by Ontario's Office of the Fire Marshal. Ontario's approach establishes the framework that sets forth three measures intended to prevent fire and create safer communities. These provincial measures include public safety education, standards enforcement, and emergency response³.

Subsection 2.(1) of the Fire Protection and Prevention Act states that every municipality shall participate in two activities. First, every municipality shall establish educational programs for fire safety and prevention. Second, every municipality shall provide fire protection services based on the community's need. The act continues to direct localities in clarifying the intent to provide services without creating an increased cost burden on the community ⁴.

Utilizing guidance set forth by the National Fire Protection Association (NFPA), localities can bolster their approaches to the three lines of defense. However, if municipalities enhance education and standards enforcement, then the communities may see reduction in fires.



³ Combining Forces, Maria Church, 1997

⁴ Three Lines of Defense, an Integrated Approach to Fire Protection Services, Baines, 2020

Standards such as NFPA 1031 *Standard for Professional Qualifications for Fire Inspector and Plans Examiner* improve code enforcement. These activities improve the use of building materials during the construction process and address proper storage and building systems maintenance. Additionally, NFPA 1035 *Standard on Fire and Life Safety Educator* creates improvements around initiatives for creating changes in activities and behaviors through public education.

Ontario's approaches to the three lines of defense improve efficiencies. However, there is a critical need to balance the inputs and outputs of lines one and two with the third, emergency response. The balance ensures that the level of effort and resources applied to emergency response balances the measurable mitigation achieved through education and enforcement.

The figure below ties back to Figure 4 which illustrates opportunities and challenges in applying the models of community risk reduction. In the illustration below, the three lines of defense each contribute individually to reducing the reliance on emergency response resources. Additionally, it shows how public education and standards enforcement influence community improvement.

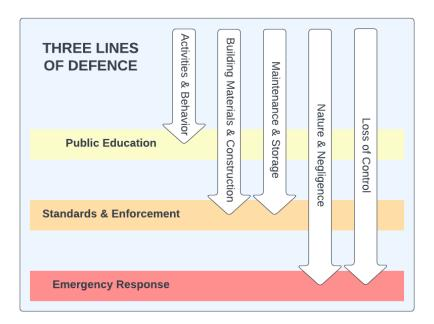


Figure 4: Three Lines of Defense

Public Education (1st Line of Defense)

In modern and innovative fire service organizations, leaders should focus appropriate resources on public education initiatives based on data-driven risk assessments. Identifying communityspecific risks can create extraordinary efficiencies in program and service delivery and match resources with needs. Public education is the first line of defense and is intended to change behavior, attitudes and alter activities to create a safer community. Behavior change is difficult but using a risk assessment to drive that change is critical to a department's success. Modern building materials burn hotter and faster and a modern fire service understands that risk of fire is much greater than it ever has been. Residents are required to have early notification of fire and a developed and practiced escape plan for a greater chance of survival.



The City of Charlottesville (VA) utilizes the Neighborhood Risk Assessment (NRA) which identifies critical community challenges in each of the nineteen neighborhoods. In a city of 50,000 residents within ten square miles, the data gathered supports granular analysis. Charlottesville firefighters and company officers consult the online NRA to frame community engagement by referencing the specific neighborhood. Each neighborhood profile exhibits languages spoken, health insurance, households with disabilities, internet availability, vehicle access, and more. Additionally, the neighborhood's risk-based engagement focus documents the educational topics needed to change specific behaviors.

Using data to drive public engagement and education focuses the initiative on the actual community need rather than the generic messaging. The risk assessment also bolsters the impact of the first line of defense by achieving the highest level of influence on human behavior change activity modification. Traditional approaches provide generic outputs that can be achieved with little effort. Modern and innovative approaches improve the effectiveness of public education, thus reducing the reliance on other measures.

Inspection and Enforcement (2nd Line of Defense)

Behavior changes and modifications to daily activities alone will not create the safest community environment. The application of building codes and standards begins to add a second layer of community protection. Building and fire codes address not only building systems design and construction but also the building systems maintenance and the ongoing use of the structure. This adds a high level of protection and guidance for residents, occupants and firefighters.

Code enforcement, guided by NFPA 1031, fills the gap between codes and human behavior. Plans review of new construction and community development ensures the final product will align with provincial guidelines but also allows modern and innovative organizations to identify potential risks and begin mitigation efforts through improved public education, internal training, and resource allocation.

Code enforcement through inspection, again following NFPA 1031, also exhibits opportunities for modern and innovative organizations. With the robust use of data and records management, fire service leaders can identify influential factors that allow emergencies to break through the first two lines of defense and prompt emergency response. The outputs of code enforcement activities should contribute to framing public education and thus improve both lines of defense.

In Henrico County (VA), the department's fire prevention bureau analyzed reoccurring code violations. In an effort to both capture efficiencies in fire safety inspections and create safer commercial occupancies, the department created the Fire Prevention Associate Program. The program deployed public fire safety education to specific commercial occupancy types throughout the metropolitan area. In the form of a risk assessment, the data analysis and resulting community education reduced fire code violations, increased safety, and decreased the fire prevention bureau's workload. This is an example of how the first two lines of defense can work together to reduce the reliance on emergency response.



Emergency Response (3rd Line of Defense)

Improved human behavior and addressing building system design and maintenance greatly improve the chances of preventing an emergency response. However, nature, negligence, and the loss of control generate incidents that require firefighter mitigation. No matter the effort applied to the first two lines of defense, communities will always rely on their firefighters' assistance. In Georgina and East Gwillimbury, firefighters not only engage in fire suppression but as an all hazard response agency respond to all emergencies as necessary.

Unfortunately, vehicles will crash, pedestrians will not look both ways before crossing streets, cardiovascular health will fail, residents will leave the kitchen while cooking, and lightning will strike. A well-prepared risk assessment will not only drive programs and services delivery in public education and code enforcement, but also focus emergency response resources typing, location, and availability. When the first two lines of defense fail, a robust third line of defense must be in place to provide emergency response.

Balancing the Lines

The balance of the three lines is also highly dynamic. The introduction of different populations' characteristics, behaviors, developments (such as industry), and practices changes the balance and reliance on individual lines of defense. The rapid growth, changes in demographics, populations' characteristics, behaviors, developments of one community may require an increase in emergency response resources, while the change in demographics in another community may increase the need for code enforcement. Using a risk assessment, however, will always provide insight and allow modern and innovative leaders to make data-driven decisions.

Organizations that inadvertently weigh too heavily on or ignore one single line will ultimately fall short of their community responsibilities. An organization will run inefficiently, damage its brand and credibility, and lose the connection with its community if they only rely on code enforcement and emergency response. Without communicating, educating, and engaging the public, the department's mission will likely fall short. The same holds true with ignoring the enforcement element. Departments can educate and respond, but without enforcement of codes and standards, the department will work beyond its capacity. Lastly, without emergency response, the community will experience unneeded loss when nature, negligence, and simple fate take control.

Ontario's Office of the Fire Marshal three lines of defense are critical elements in creating an efficient fire service in Ontario. Furthermore, the three lines must be balanced to match the community's current environment and also be flexible to adapt to change. When departments build robust first and second lines, there inherently is a lower reliance on emergency response. However, no matter the balance, all three lines are important to a sustainable organization and safe community.



Equity, Diversity & Inclusion (EDI)

A diverse, inclusive, and respectful workplace is one element of helping ensure a psychologically and mentally healthy work environment for all. In addition to creating a place where each member feels safe and valued, a workplace that recognizes difference and values the contributions made by all employees is more likely to attract and retain the best employees available. Within the existing departments, service to citizens does not change based on their race, gender, culture, personality, or lifestyle. The treatment of each other should be no different. The departments have the opportunity to refine their skills and abilities to extend the same compassion and care required of the fire service to those internal members that they work with each day.

A modernized department must integrate equity, diversity and inclusion (EDI) throughout their governance, operations, and programs. Through this, the department will recognize that diversity is an integral experience that includes diverse expertise, experiences, and perspectives. This is expressed in many forms, including, and not limited to culture, career, race and ethnicity, gender and gender identity, sexual orientation, socioeconomic status, language, region, national origin, religion, age, disability, political perspective, and veteran status.

It is critical to ensure that the resultant workplace is one where employees feel safe, protected, and valued. Creating a safe work environment means considering both the physical and mental health of the staff. Over the years, both departments have done much work to refine their processes and practices to protect staff in various firefighting and rescue scenarios. In fact, the fire service profession is unique in terms of what it requires of staff and what it exposes firefighters to. The toll it can take is often much more than physical; there are significant mental health consequences associated with firefighting work and the work environment. It will be essential that modernized departments build out a comprehensive Psychological and Mental Health Safety System so as to better connect the pieces of the organization focused on mental health and bolster the programs and resources to support the psychological wellness of staff.

As a component of an Equity, Diversity and Inclusion implementation plan, a modern department should undertake a process to understand the current state of EDI within the departments and complete a department-wide survey of all staff to identify existing culture and respectful workplace behavior, perceptions, and concerns. Once that is completed, the department should develop a strategy focused on diversity and inclusion as a component of the Health and Safety program. This strategy could act as a guide to incorporate a psychological health and safety approach, and inclusive and respectful workplace principles and goals, into their work, thinking and planning. The work outlined in the strategy would be intended to help the department align with corporate policies and assist in advancing EDI practices, support, and programs over the coming years. A model for an action plan can be found with the Commission on Fire Accreditation International.



Moving Forward

In reimagining the fire service, a modern fire service then needs to think differently about their mission, organization, and purpose. It includes how they approach management, organizational cultures, relationship value, and workforce adaptation. It includes an expanded focus on community risk, not just traditional firefighting, while deploying appropriate resources towards the three lines of defense.

Moving forward, the towns are paying attention to the economics and efficiencies of their fire and emergency services departments. As communities value good services with low costs, it is prudent to evaluate an organization's operations to see where there may be favorable changes that either provide the same service level but at a lower cost or provide a higher level of service at the same cost. Economies of scale, zero-based budgeting, and sharing of services are examples where these benefits may exist. The foremost sharing of service comes through a consolidation of both organizations so that both towns are sharing the same fire department.

The towns are examining three possible strategies for moving forward.



Strategy 1: Modernized Standalone Department

Introduction

In contemporary times, a standalone department must be efficient and cost effective in service delivery. However, measurements of success should also extend to areas such as authority, decision-making, identity, relationships, and effectiveness which carry non-quantifiable value that need to also be taken into consideration.

One possible option for the future is that both fire departments maintain their separate identities and progress individually. The advantages of this option are:

- Local community leaders with community input have final decision on the quality of their fire service
- Local fire department retains community identity
- All expenses are applied to the local community
- No issues to compromise on for the benefit of inter municipal cooperation
- A smaller organization can more easily adapt to unique community attributes
- Organization-wide training is easier to accomplish in smaller departments
- Can be easier to carry out shared services within community than within a region

In general, the disadvantages of this option are:

- Greater communication required for cross boundary cooperation
- Increased standardization challenges
- Less opportunities for employee growth
- Reduced opportunities for economies of scale savings, duplication of work (e.g. technology management, procurement, hiring/onboarding of staff, training, etc.), two CAs and limitations for a stronger response)

As individual departments, they will continue to modernize themselves, maintain their relevance and adapt to changing cultural expectations and demographic character in a way that is distinctive to the needs of each community. Current modernization discussions as set forth below are less about the latest tactics and equipment and more about how the modern fire service conducts itself among an increasingly rapid changing culture and community.



Georgina

In Georgina's updated Fire Master Plan (FMP) which were updates to the 2017 FMP plan, ESCI made the following recommendations for the Georgina Fire and Rescue Services in moving forward independently. See the entire FMP document for complete content:

1. Service level monitoring:

ESCI recommends since GFRS's mission is to provide a service to the community, indicators of when the service models should be assessed are when the services show signs of strain. This is identified further in the report where the National Fire Protection Association (NFPA) recommends response times as the primary indicator of reliable service.

2. Key Performance Standards development:

ESCI recommends that GFRS continue to be proactive in its philosophies of change assuming progressive postures that use data, regular community and staff interaction, and benchmarks that regularly evaluate its service model.

3. Performance standards approval and adoption:

ESCI recommends the Fire Chief, with Town Council approvals, should adopt measurable performance standards for each of the three lines of defence.

4. NFPA standards monitoring:

ESCI recommends the Fire Chief should monitor the progress of the changing NFPA 1710 and 1720 standards to the new NFPA 1750 and see if new applicable standards are produced.

5. Establish and Regulate Bylaw update:

ESCI recommends the current bylaw, which is now 18 years old, should be reviewed and updated, as needed. At the least, the organizational structure outlined in Appendix 'B' of the bylaw should be updated.

6. Accreditation:

ESCI recommends even without pursuing full accreditation, GFRS should strongly consider adopting the Commission on Fire Accreditation International (CFAI) model standard for fire service excellence. This would require staff time to be allocated to begin working towards the accreditation model.

7. Communication:

ESCI recommends the fire chief should continue to keep open communication channels with both the community and workforce. When possible, the fire chief should keep all staff up-to-date on strategic objective timetables and implementation progress as well as continuing to involve the workforce in implementation processes.

8. Growth monitoring:

ESCI recommends the Fire Chief should consider the establishment of organizational change trigger points associated with the growth of the community. When trigger points are met, the fire chief and town council should be aligned as to what the next action steps are.



9. Develop and maintain a Community Risk Assessment (CRA):

As directed by the Office of the Fire Marshal, complete the CRA by July 1, 2024 to replace the existing Simplified Risk Assessment (SRA). Maintain a CRA framework.

10. Preplanning:

ESCI recommends GFRS should continue to strive for including building and preplan data vehicle tablets in pre-fire operations.

11. Residential sprinklers:

ESCI recommends GFRS should continue collaboration with builders to offer residential sprinkler installation as a part of new construction.

12. Performance standards:

ESCI recommends GFRS should adopt performance standards that are consistent with community expectations and costs that would require incremental improvements of service delivery.

13. Annual service review:

ESCI recommends GFRS should continue annual reviews of service provision involving all stakeholders.

14. Tiered response:

ESCI recommends GFRS should do a joint engagement with the York Region EMS and the community to discuss EMS response expectations.

15. Monitor growth and service levels (station 1-8):

ESCI recommends GFRS should establish trigger points in alignment with response performance standards to determine when the Pefferlaw station should consider transitioning to some degree of career response models.

16. Fleet services:

ESCI recommends GFRS should continue previous report recommendations to determine feasibility of expanding fleet service depth or participating in a joint fleet services arrangement with another community or organization.

17. Emergency management:

Continue working with York Region on expanding the Emergency Management Program to address specific contingency plans for various hazards, technology improvements and expanding collaborative processes.

18. Automatic Aid:

ESCI recommends GFRS should expand its automatic aid agreements with the objective of creating an ERF (effective response force) that is compliant with NFPA standards.

19. Fire Underwriters Survey (FUS):

ESCI recommends GFRS should have an updated FUS survey performed.



20. Collaboration:

Continue exploring collaborative services with municipal partners.

East Gwillimbury

In East Gwillimbury's updated Fire Master Plan (FMP) which were updates to the 2016 FMP plan, ESCI made the following recommendations for the Emergency Community and Safety Services (ECSS) in moving forward independently.

1. Establish standards:

ESCI recommends that, since the mission of ESCC is to provide quality service to the community, the fire chief should develop indicators of when the service models should be assessed are when the services show signs of strain. Department growth cannot be based solely on the NFPA response standards (1710 and 1720). Fire suppression triggers, such as turnout and response times, recruiting, retaining and ongoing attendance of paid-on-call staff, etc. are elements to be monitored for the signs of strain.

In addition, it is recommended that ECSS use a variety of tools and programs, such as the Community Risk Assessment, statistics and data from the Office of the Fire Marshal and local data to determine appropriate Key Performance Indicators (KPIs) for the public education, prevention and training divisions.

2. Establish a framework:

ESCI recommends that ECSS continue to establish a framework for departmental growth that is appropriate for a composite department in East Gwillimbury. It is recommended that ECSS use information gathered from recommendation #1 to assist with this framework.

3. Obtain Council approval:

ESCI recommends the Fire Chief, with Town Council approvals, should adopt measurable performance standards/KPIs for each of the three lines of defence.

4. Monitoring:

ESCI recommends the Fire Chief continuously monitor the department's overall performance based on the established and adopted standards.

5. Bylaw amendment:

ESCI recommends the current Establish and Regulate By-Law, which is now 11 years old, be reviewed and updated as outlined in Section 8.4 of the existing by-law.

6. Accreditation:

ESCI recommends that ECSS consider and pursue full or partial recognition of excellence accreditation with Commission On Fire Accreditation International (CFAI).

7. Communication:

ESCI recommends the fire chief should continue to keep open communication channels with both the community and workforce. When possible, the fire chief should keep all staff up-to-date on strategic objective timetables and implementation progress and involve the workforce in the implementation processes.



8. Develop a Community Risk Assessment (CRA):

As directed by the Office of the Fire Marshal, complete the CRA by July 1, 2024 to replace the existing Simplified Risk Assessment (SRA).

9. Maintain a CRA:

Maintain a CRA framework to be used as a tool for the Town of East Gwillimbury to support the strategies of the organization, determine risk mitigation requirements, and provide justification during annual budget process.

10. Technology:

ESCI recommends that ECSS should continue to equip and upgrade applicable apparatus with adequate technology and data access to engage in preplanning and on scene operations.

11. Residential sprinklers:

ESCI recommends the fire chief and the fire prevention staff continue to work with all stakeholders to promote increased use of residential sprinklers.

12. Staffing:

ESCI recommends that ECSS monitors staffing levels and take a modernized approach to training that includes advanced adult educational principles, course design and development, and oversight of the varied technical skills and abilities required to meet identified performance standards as approved by Council.

13. Certification and development:

ESCI recommends that ECSS should continue to support and develop all staff to ensure service levels are met and adequate succession planning is considered. ECSS should also ensure that all staff complete and maintain relevant certification.

14. Medical response:

ESCI recommends that ECSS continue their engagement with York Region Paramedic Services and the community to discuss medical response expectations and modify as required.

15. Operational review:

ESCI recommends that ECSS should continue to monitor KPIs, in collaboration with all stakeholders, to determine key trigger points for strategic decisions related to operations are made pertaining to the three lines of defence.

16. Space needs analysis:

ESCI recommends that ECSS should conduct a department-wide space needs analysis to identify potential space requirements as the organization expands. These space needs analyses can be accomplished through consultant projects ahead of a project to help determine potential costs or they can be accomplished during the design phase of project in process.



17. Fleet services:

ESCI recommends ECSS should continue previous report recommendations to determine the feasibility of in-house fleet services as well as joint services with other departments.

18. Emergency management:

Continue working with York Region on expanding the Emergency Management Program to address specific contingency plans for various hazards, technology improvements and expanding collaborative processes.

19. Automatic Aid/Fire Protection Agreements:

ESCI recommends that ECSS create an automatic aid agreement with Georgina Fire and Rescue Services along Ravenshoe Road and other appropriate areas. Investigate the potential for agreements with other neighbouring communities, such as Bradford West Gwillimbury and Central York Fire Services.

These agreements create an opportunity for the closest unit to be dispatched and create quicker responses, establishing higher ERF (effective response force).

20. Budget:

ESCI recommends East Gwillimbury continue to develop healthy budgets that are consistent with best practices and identify its financial philosophy for these types of expenditures and do future calculations to determine the least likelihood of future capital expenditure adjustments versus having reserve funds available when expenditures are to be made.

21. Shared services:

ESCI recommends that shared service opportunities be considered, such as:

- Automatic Aid
- Special Teams/Technical Rescue
- Fleet Services
- Training
- Fire Prevention and Education
- Group Purchasing
- Fire Station Sharing
- Emergency Management



Strategy 2: Modernized Departments with Shared Services

Shared Services Summary

In addition to the modernization elements of Strategy #1, there are a number of opportunities for Georgina and East Gwillimbury to share services with each other or other organizations.

Historically, the sharing of services in government organizations has been confined to sharing within a local government. Individual departments may share some of their resources and expertise with other departments. The belief is that people look for government to provide services within their community boundaries, on a broad tax funded basis. This community orientation has generally limited the amount of sharing that takes place between separate communities. Sharing of services beyond the organization can create the perception that taxpayer funds are going outside the organization they are paid too.

Within the past several decades, Ontario municipalities have recognized the advantages that may be available through the sharing of service delivery. Indeed today there are many examples across the province of inter municipal shared services, including fire and emergency services. Benefits vary on a case by case basis, but can include efficiencies, cost savings and opportunities that are available to larger scale operations.

A common example of this to illustrate the point is mutual aid plans between fire departments. In a large-scale incident resources beyond a single community may be required to adequately mitigate. In the case of Georgina and East Gwillimbury, neighboring communities from York Region send their resources to assist with the incident at no expense to the community being affected. They do this with the understanding that if the situation were to reverse, they would be able to receive the same return benefit at no expense. In other words, it does not make economic or practical sense to have enough resources to adequately deal with every situation a fire department may encounter in an independent fashion. It does make sense to share resources where community risk reduction is improved and/or efficiencies can be gained.

Opportunities

Areas where fire departments regularly share services that could be considered by Georgina and East Gwillimbury are:

- Automatic Aid
- Special Teams
- Fleet Services
- Training
- Fire Prevention and Education
- Group Purchasing
- Fire Station Sharing
- Emergency Management

It is important to remember that the likelihood for success of sharing fire and emergency service in a municipal setting is if the fire department can share a service that they alone use. If a fire



department wants to share a service that is already shared with other departments within the town, the sharing complexity increases.

Automatic Aid

When a member of the community calls the fire department for an emergency, they expect that someone shows up to help. Rarely, does a person in need look at the markings on the side of an emergency vehicle to verify that the help is coming from the community they live in. Someone is there to help and a firefighter is a firefighter and a paramedic is a paramedic regardless of where they come from. There may be follow-up questions as to how the operation takes place where a department with a different name shows up but that is more out of curiosity than an issue.

This kind of practice occurs when a department chooses a response philosophy that starts with a mission value that someone must get there as quickly as possible to either begin intervention or assess the scene.

According to the Office of the Fire Marshal's Public Fire Safety Guidelines, automatic aid is generally considered in other jurisdictions as a program designed to provide and/or receive assistance from the closest available resource, irrespective of municipal boundaries, on a day-to-day basis. The concept has been practiced for many years in Ontario through what has been known as first response agreements. NFPA 1201 *Standard for Providing Fire and Emergency Services to the Public* defines automatic aid as "a plan developed between two or more fire departments for immediate joint response on first alarms.

While it may sound simple enough to execute, there is complexity to an automatic aid arrangement. Firstly, unless a town is willing to offer their services with no expectation of a tradeoff, most departments establish some form of reciprocity arrangement whereby a benefit of equal value is exchanged. If equal value cannot be established then an impression exists that one department may be subsidizing another town's weakness.

Secondly, both towns must agree to a legal arrangement whereby each town is responsible for its own resources. If equipment is lost or damaged during an incident, the host agency is not responsible for any participating agencies' resources. (Catastrophe reimbursement programs are not part of this obligation.) If a neighboring firefighter is injured, the neighboring fire department handles the injury. In other words, the only obligation an automatic aid town provides to a neighboring one is the ability to assist them at the incident.

Thirdly, staffing and training between the organizations are usually similar especially if strategies and tactics need to be similar. Where there is disparity, automatic aid units may not perform operations similar to that of home units but may end up only being a complement to the operation rather than an active part.

Both Georgina and East Gwillimbury participate in the York Region Mutual and Automatic Aid Plan last updated in 2015. This plan covers all fire departments in the York Region and allows for the fire departments in the region to support each other, via mutual aid, during a large event. The program does allow for automatic aid agreements to be established between local fire departments themselves.



Georgina and East Gwillimbury already have a Highway 404 Response Agreement allowing Georgina to cover a portion of Highway 404 that is located within East Gwillimbury's jurisdiction. In return, East Gwillimbury provides compensation for the coverage.

Georgina and East Gwillimbury can look at two possible objective based options in the consideration of automatic aid agreements that could increase response effectiveness:

Closest Unit

In a closest unit methodology, the philosophy is the sooner a unit can arrive on a scene to commence operations the better, regardless of the town the unit belongs to. For example in the case of Ravenshoe Road, this approach could apply and automatic aid may be of benefit with simultaneous response from both municipalities.

In a composite department though, closest unit is not defined by the geographically closest unit but rather the unit that may arrive first. Since a volunteer/paid-on-call response takes longer to go enroute to an incident, turnout time (time between dispatch, assembly and going enroute) is a factor to be included. Consequently, a unit from a career fire station that is farther away from an incident may get dispatched because their combined response time, turnout time plus travel time, is quicker than a volunteer response time.

Effective Response Force

The second objective for an automatic aid agreement is an effective response force (ERF). An ERF is the number of firefighters it takes to safely conduct operations at an incident plus the appropriate number of firefighters to safely handle all the tasks required on an emergency scene. It also implies elements of a response team that are necessary for all emergencies such as incident commander and command structures.

An automatic aid agreement can be established that allows units from both fire departments to respond to certain types of incidents for the purposes of establishing a timely and adequate response force to maximize the effectiveness of minimizing loss to life and property and as well as the safety of all resources.

This option is worth consideration to explore future opportunities.

Special/Technical Teams

Fire departments are known for their main mission to extinguish fires. Many fire departments also handle other specialized incidents that occur within a community. These incidents are infrequent but when they do occur, they require a unique set of resources to safely mitigate. These unique resources are personnel trained in the unusual situation as well as the unique equipment required for the incident. These specialized events include incidents that involve, but not limited to; hazardous materials, water/ice rescue, above- and below-grade rescues and structural collapses. Trained personnel or teams that deal with these incidents are called special rescue or technical rescue teams.

Large fire departments that have an increased likelihood of experiencing these types of incidents often have round-the-clock on duty units devoted to those special incidents. In regions where these special incidents are rare, it does not make financial sense to have dedicated units. Initial responders are given the basics of how to start intervention on these incidents and wait



for a highly-trained team to arrive. Where a highly-trained team is on-duty, they may be the only special resource to respond.

The York Region Mutual Aid Plan identifies that the closest fire department with technician level training (excluding confined space and water rescue and hazmat) is Richmond Hill - an approximate forty-five minute travel time to East Gwillimbury and one hour travel time to the north end of Georgina. Should they not be available or have an extended response time, Vaughan would be the next closest technician-capable response. This means that rescue intervention, including initial assessment and intervention time could be close to ninety minutes before a rescue is even started.

Each town establishes a regulating bylaw that determines core service delivery as summarized in the chart below:

Georgina Core Services	East Gwillimbury Core Services		
Fire Suppression/Emergency Response	Fire Suppression/Emergency Response		
Emergency Pre Hospital Care	Emergency Pre Hospital Care		
Technical Rescue services:	Technical Rescue services:		
 Confined space Farm Rescue Auto Extrication Water Ice Rescue 	Confined spaceAuto ExtricationWater Ice Rescue		
Hazardous Materials Response (Operations)	Hazardous Materials Response (Awareness)		
Smoke Alarm Program	Smoke/CO Alarm Program		
Public Education Programs	Public Education Programs		
Inspections (upon complaint and request or annual program)	Inspections (routine/annual and upon complaint/request)		

The York Region Mutual Aid Plan identifies the following special rescue capabilities of both fire departments. Skill levels are defined (paraphrasing NFPA standards) as the following from lowest to highest capability:

- 1. Awareness responders who in the course of their normal duties could encounter an emergency, recognize the presence of the hazard or rescue, protect themselves, call for trained personnel, and secure the scene.
- 2. Operations responders who respond to special rescue situations and are capable of implementing and supporting initial mitigation interventions.
- 3. Technician responders who have the knowledge, skills, and equipment to resolve unique and complex incidents that require special training and special equipment.



To summarize skill levels for both departments:

	Georgina East Gwillimbury		
Hazardous Materials	Operations Awareness		
Confined Space	Technician Technician		
High/Low Angle Rescue	Operations	None	
Water/Ice Rescue	Technician	cian Technician	

Both departments need to develop a plan that would cover all technical rescue response requirements.

Fleet Services

Fire departments spend a great deal of money on their fleets. Depending on the desired characteristics, a modern day fire engine or ladder truck can cost between \$1,000,000 and \$2,000,000. Maintaining a fleet that assures an appropriate and adequate response 24x7 is a high benchmark to sustain. Depending on the organizational form of government, there are three main methods that are used in singular fashion or in combination that fire departments and fleet services staff use to maintain their fleets:

- 1) Vehicle maintenance is undertaken by an internal department, for example an Infrastructure/Public Works-type department with a vehicle maintenance division
- 2) Maintaining the fleet within their own department
- 3) Contracting fleet maintenance to a third party vendor

Most in-house fleet maintenance, that is, maintenance conducted by the organization that owns and uses the fleet, is limited to routine care and upkeep and minor fleet problem-solving. Oil changes, tire rotations, safety inspections, bulb replacements, weather adjustments and minor repairs are handled at this level. Major specialty work such as transmission service, motor repair, suspension issues and warranty work are generally contracted out to either the vehicle distributor, manufacturer, or manufacturer's representative.

When assessing the potential for sharing fleet maintenance services, these questions can be asked:

- Are these models available for fleet maintenance sharing?
 - o a model where one town contracts for services from the other town
 - o a jointly owned/managed facility
 - a model whereby one town rents maintenance space and resources from the other town
- Do we use existing facilities where one town has to travel farther than the other town?
- Is there an option to build a facility that is more suitably located for both towns' operations?
- Where would the actual efficiencies come from?
- Are there any fleet maintenance practices/policies of one town that would conflict with the servicing of another organization's fleet?
- Are there benefits to finances, efficiencies, and effectiveness across the board or does the benefit of one item come at the expense of another item?



In the case of Georgina and East Gwillimbury, Georgina has an Operations and Infrastructure department that provides fleet maintenance service for the entire corporation, including the GFRS department fleet maintenance. East Gwillimbury contracts out these services.

Since the routine maintenance for fleet services is somewhat generic, a potential exists for Georgina to provide fleet maintenance services to East Gwillimbury under a service performance contract.

It is costly for East Gwillimbury both in terms of staff time as well as vehicle service hours when vehicles must travel extensive distances for service, resulting in large maintenance times and in turn are offline for extended periods.

An arrangement with the nearby Georgina Operations and Infrastructure department could conceivably reduce the downtime for East Gwillimbury vehicles and equipment and staff time dedicated to travel.

The opportunity for East Gwillimbury to enter into a services provision arrangement with Georgina has been further explored in a more in depth analysis undertaken by Mercury Associates Inc. This option can be further explored in their report.

Training

Training is one of the core support functions that fire departments provide their staff. The ability to keep staff at a professional skillset level contributes to the effectiveness of the organization.

Most contemporary fire departments use standards that are external to their organization and most likely have a commonality with neighboring fire departments that operate using the same standards. Whether it's a credential/standard offered by the National Fire Protection Association (NFPA) or the Ontario Fire Marshal's office (OFM), fire departments usually have the same or very similar objectives. Consequently, there is potential for sharing training where commonality exists between organizations. In addition, an advanced level of training sharing can begin to develop synergistic organizational practices. Participating towns begin to develop solutions that satisfy both organizations and discussions begin to move towards a jointly approved operational performance standard that enhances both organization's effectiveness.

Some areas of training that are candidates to be shared between organizations are:

- Administration oversight and training staff can be collaborative between organizations. Leadership rotation, and joint sharing of instructors and teachers has the benefit of routinely getting different perspectives and experiences.
- Schedules when schedules can be shared or jointly developed, this creates a great deal of opportunity for towns to have shared training experiences. This can be with shared instructors, inter-town company operations as well as possibly having one town cover another while they are in training.
- Training facilities are expensive to construct and challenging to ensure productive use. If a facility was to be explored for the use of both departments, programming to avoid excessive idle time would need to be taken into consideration.



- Documentation because of technology, it is much easier to share documentation between organizations and eliminate duplication of effort. Examples: consistent procedures (SOGs), training documentation, data collection, etc.
- Record-keeping while it's possible to jointly keep records under a shared administration, current software practices are not generally set up to handle a shared record-keeping system however, some vendors are beginning to look at collaborative ways to keep records.

Successful joint training can be one of the initial steps towards larger organizational integrations. Much of what fire departments do is similar, albeit with subtle practice and resources differences. It is not uncommon to develop synergy between two departments and build momentum that can develop into greater support for joint operations or consolidations.

Georgina and East Gwillimbury have one training officer each for their entire staffs including career and volunteer/paid-on-call personnel. These two individuals handle training for almost 200 firefighters.

With both career and volunteer/paid-on-call staff, the development, administration, and evaluation of training for both of East Gwillimbury and Georgina departments can be challenging. Aligning objectives and schedules between the two organizations could allow each department to make a contribution that would be a benefit for the other department as well.

With objectives aligned, the departments could look into the sharing of training resources including the creation of a joint training cache.

Dedicated training facilities are becoming more common as firefighters recognize the value of developing their skillsets through simulated exercises. Neither Georgina nor East Gwillimbury have a dedicated training facility that would include space for fire/smoke simulations, automobile extrications, and driving facilities. A combined one that included all these features plus classroom space would be a premier intergovernmental training asset. Both communities could also benefit by having the facility for rental by other regional fire departments.

The benefits available by coordination described above are worth exploring further to quantify return versus effort.



Fire Prevention

In the Fire Prevention world, there is a fairly unanimous agreement on what fire prevention programs should contain. Particular to Ontario, the Office of the Fire Marshal has embedded such fire prevention programs within the "three lines of defense".

While there may be resource sufficiency differences, fire prevention programs contain the foundational elements of:

- Public education public education is about informing the community about fire and safety hazards and efforts they can take to reduce or prevent fires from occurring.
- Inspections and Enforcement property inspections are undertaken upon complaint, request or as part of an annual inspection program whereby fire prevention members review properties to ensure fire code compliance. This service offers a review by a professional identifying potential areas for hazards that a building occupant may be unfamiliar with or unaware of.

In addition to these foundational services, fire prevention divisions can also assume fire investigation functions for investigating the cause and origins of fire.

Both Georgina and East Gwillimbury have strong fire prevention divisions led by a deputy chief. Both have staffs that handle public education, inspections and code enforcement as well as cause and origin investigation and building plan review.

Since both organizations provide the same services and the same commitment levels, there are opportunities for both departments to build position depth as well as identify the unique strengths of each program so that both organizations may embrace them.

A potential sharing arrangement of resources and harmonization of materials and programs could provide a great deal of depth, share reduced costs of larger printing volumes and create joint community messages to both communities.

Learning each other's Community Risk Assessment could also provide opportunities for the fire prevention staff to teach operations personnel about hazards and risks that they may be exposed to in the other community.

This alignment appears to have some potential to build on the similarities and strengths of each department and adopt best practices.



Group-Purchasing

Group purchasing is another area of shared services to be explored. Group-purchasing, also called cooperative purchasing or joint procurement practices, are built on the economies of scale proposition that larger procurement volumes, in time or quantity, invite discounted products and services and save money. When organizations come together and create purchasing groups, this allows a seller of goods to be able to discount their goods given the larger customer-base. This requires the individual organizations to agree on a product specification or quality standard the vendor can offer which can be simple or complicated to accomplish.

One other method of group-purchasing that is used is for a vendor to establish a specification for a particular product or service which is then offered for a discounted price. In establishing the specification, a vendor will establish their own internal systems that meet the specification reducing the customization time and their costs to create the product or service. Pre-defined specifications exist for everything from fire apparatus to equipment to consultant reports.

In addition to the benefit of a discounted price, group-purchasing relationships can carry a government's lowest bid recognition. For the purposes of assuring a lowest price on a product or services, most governments have a requirement that for any significant expense (amount varies between communities), multiple bids must be received to assure that the community is purchasing the best quality at the best price. Because of vendor processes in establishing specifications and low pricing for volume purchasing, many communities will forego the costs and time of soliciting multiple bids and automatically accept a group-purchased specification as the best price and desired quality. If a vendor's product in a pre-defined specification can meet the organizations' objectives, municipal officials will ask elected officials to accept the specification without any comparison bids. This creates a significant savings in time and effort by only having to process one bid.

Participation in these group-purchasing options can either be accomplished through simple membership to a purchasing program or multiple organizations can get together, identify themselves as a common purchasing organization and marketing their procurement under a volume purchasing contract.

In the case of East Gwillimbury and Georgina, efforts have been made in the past to establish a procurement partnership between various fire and emergency service departments within the N6 collaboration. Disparity in procurement bylaws create challenges with progress alignment.

Eventually group-purchasing by both Georgina and East Gwillimbury could be expanded beyond these two communities. The larger the purchasing group, the greater opportunities there are for scales of economy. However, to make this work, a degree of standardization would need to be accepted by all parties. In some cases, this is fairly simple, in others, it can be quite complicated.



Fire Station Sharing

An ultimate in sharing service is the sharing of a fire station. In the earlier section, it was outlined the different ways that a fire station can be shared but it begins with a look at the existing stations and whether a new station is warranted by either community. Georgina has determined that new stations are necessary and with ESCI's endorsement is pursuing the relocation and split of one of their fire stations into two separate ones. The existing locations of Georgina and East Gwillimbury fire stations are displayed on the map below. The proposed fire stations can be found in the "Fire Station Coverage" section of the report, Figure 9: Fire Station Coverage w/New Georgina Station.

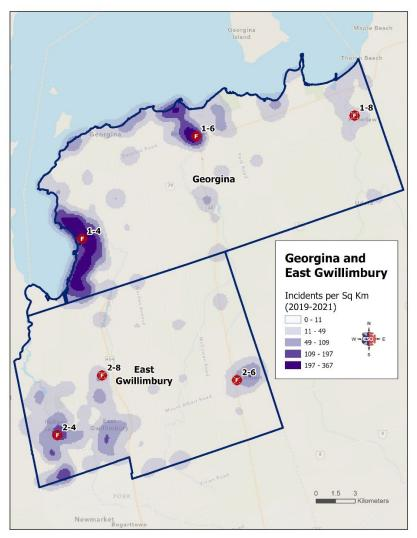


Figure 5: Combined Fire Stations Map

Georgina is pursuing their station relocation based on call density and risk of which the graphic shows most intensely around stations 1-4 and 1-6. The relocation of these two stations also provides greater coverage depth to the southern portion of the town. East Gwillimbury's stations are adequately located near their call volumes but do show long response times to the northeast



section of the town. Both towns show long response times when responding outside of their immediate response districts such as in simultaneous calls and a multi-unit response.

To make final determinations of whether or not additional stations are needed, performance standards approved by election officials need to be developed. While the actual performance numbers in NFPA 1710 are not reasonable, the framework is one that can be adopted. (1710 is the most cited response standard for career departments and 1720 is for volunteer departments. Composite departments are left to determine their own standards as a blend of 1710 and 1720). Performance standards to establish at a minimum would be to include:

- Time from call receipt to dispatch
- Time from call dispatch to unit responding (both career and volunteer)
- Time to travel to the call and arrive on the scene (or time of initial unit on scene)
- Time for 2nd and 3rd units to arrive
- Number of inspections
- Number of households visited
- Public education events (hours)

In the establishment of a performance standard, with the exception of life and death consequences, it is important to recognize that no standard will be met 100% of the time. So in addition to actual performance standards should be the amount of time the standard should be met. NFPA standards are mostly 90% standard but there are some 80% standards as well.

Once standards are established, data can be collected and compared against the standard to determine if standards are met. Then an evaluation takes place to identify the costs associated with meeting the standard. Once the evaluation takes place, a determination can be made of the value of adding an additional fire station to meet a performance standard versus its costs.

Currently, with no formally adopted performance standards to evaluate against in Georgina or East Gwillimbury, current response analyses as outlined in the Fire Master Plans of each communities show that future stations in both communities will be warranted.



Emergency Management

The *Emergency Management and Civil Protection Act* (*EMCPA*), requires each municipality in Ontario to develop and establish, by By-law, an Emergency Management Program that consists of:

- An emergency plan;
- Training programs and exercises for employees of the municipality and other persons with respect to the provision of necessary services and the procedures to be followed in emergency response and recovery activities;
- Public education on risks to public safety and emergency preparedness;
- Hazard Identification and Risk Assessment (referred to as the "HIRA");
- Critical Infrastructure Review; and
- Any other elements required by the standards for emergency management programs.

The Town of Georgina and the Town of East Gwillimbury consistently maintain compliance with the above legislation.

The Emergency Management Program is the responsibility of the Community Emergency Management Coordinator (CEMC), who is also the fire chief.

The N6 municipal CEMCs, in collaboration with York Region, have established a Memorandum of Understanding (MOU) to retain a shared Program Manager position that would ensure annual compliance with the EMCPA for all six municipalities.

The terms of the MOU have expanded over the years as required and the program continues to be successful. In addition to the annual program, in 2019 this Program Manager position assisted greatly with the COVID-19 response. There could be opportunities to expand the terms of the MOU further to assist municipalities with their Emergency Management Programs.

There is an opportunity to continue working with York Region on expanding the Emergency Management Program to address specific contingency plans for various hazards, technology improvements and expanding collaborative processes. Shared services are great opportunities for organizations to increase their effectiveness and efficiencies by trading their strengths with other organization's strengths. This is a possibility between these two communities.



Strategy 3: Modernized Consolidated Composite Department

The last strategy option to be considered is a consolidation of both the Georgina and East Gwillimbury composite fire services. In a consolidation of organizations, the two organizations become one adopting values of both organizations, making compromises between the two organizations and, while under provincial law, the fire chief is still being accountable to both towns.

Organizations consolidate for the purposes of:

- Improving service delivery
- Enhancing firefighter safety
- Reducing community risk
- Eliminating duplication
- Increasing resource depth
- Saving on future costs (cost avoidance)
- Improving efficiency of operations
- Sharing resources

While change is never easy, it is often the case that the long-term benefits of a consolidation outweigh the short-term challenges. In the following sections, ESCI outlines what a consolidated organization of the Georgina and East Gwillimbury fire services could look like.

Two nearby Fire and Emergency Services department consolidations are 1) Central York (established in 2001) and 2) Bradford West Gwillimbury/Innisfil (in initial stages of amalgamation). These two models were examined for their lessons learned.

The N6 northern municipalities of York Region have had a history of exploring ways to become more efficient for almost 10 years. This project is a continuation of discussions surrounding greater collaboration between Georgina and East Gwillimbury fire services.

Organizational Overview

Governance

To oversee the operations of the consolidated fire and emergency services organization, ensure alignment to the needs of both municipalities, and track compliance to defined performance measures and targets, Georgina and East Gwillimbury will need to institute some sort of governance system. Consolidated departments are unique in that they are not a completely independent organization with a single leadership board. Rather, they are a single organization that is accountable to all participating communities which means governance comes from all communities.

In analyzing governance options for a consolidated department, two model options emerge:

- Joint Coordinating Committee
- Service Board



Joint Coordinating Committee

In this model, the two departments would consolidate under a single employer where one town would function as the primary employer. A joint coordinating committee (JCC) comprised of representatives from both municipalities would review fire department issues and provide recommendations for each town's council to consider. In this model, the employer town council (ETC) would officially govern the fire department.

The Fire Chief would simultaneously report to the JCC and the Chief Administrative Officer (CAO) of the town which is the primary employer of the fire department. The Fire Chief would also interact/consult with the CAO of the non-employer town as needed to address municipal specific issues and concerns regarding services. The town that operates as the primary employer for the consolidated fire department shall also provide all the required support functions for the fire department, including corporate services such as communications, finance, human resources, legal, information technology, and purchasing. All corporate policies and procedures of the employer town shall be applicable to the consolidated fire department.

The JCC would be comprised of the fire chief, three representatives from each of the two town councils, and the CAO's of both towns. The JCC would be responsible for overall oversight of the fire and emergency services department and would make recommendations for approval to the ETC on items such as the establishment of service level objectives, priorities, and standards. They would also review performance measures and develop and recommend for approval the department's operating and capital plans and budgets.

In this model, the non-employer town council (NETC) would also review recommendations of the JCC and would provide the ETC with their "support or non-support" of the JCC recommendations. Administrative support for the JCC would be provided primarily by the fire department, with additional support for shared services to be provided by relevant administrative staff of both municipalities. The chairman of the JCC would alternate between the two towns on a predefined interval and tenure of each member of the committee would be pre-defined.

While adhering to the policies and procedures of the employer town, the JCC would be guided by the Fire Protection and Prevention Act, Public Fire Safety Guidelines, each town's Fire Master Plan (FMP), and any applicable bylaws enacted by the towns with regard to fire and emergency services.

In this model, the JCC would need to work collaboratively with the municipalities to:

- Define the roles and responsibilities related to governance and decision making
- Defines the roles and responsibilities of the municipality that would be the primary employer of the consolidated department
- Define the cost sharing agreement that indicates the costs to be expensed to each municipality
- Define the process for budget preparation and approval, and the management of capital assets assigned to the department

This model is similar in structure and function as the governance model adopted in other consolidated fire services such as Central York Fire Services.



Service Board

A second model for consolidation is the two departments would consolidate under an independent "service board" that would be contracted to provide fire protection to the municipalities. In this model, the chief would co-report to the service board and to the councils of each of the municipalities, who would develop and execute a service agreement with the service board that provides guidance and direction for the consolidated department.

This model was considered as a governance model for the Innisfil / Bradford West Gwillimbury fire service consolidation, however, an analysis completed by Ernst and Young (EY) for this review indicated that this option may require legislative changes as an independent board for fire services is not mentioned within Section 2(2)(b) of the FPPA and it is not mentioned within the Municipal Act of Ontario. They concluded that this option would be complex to implement, which would reduce its viability.

Research and discussions with The Office of the Fire Marshall indicated that while they do not endorse or oppose the Service Board concept, they have suggested that a legal review of the relevant legislation would be appropriate to investigate the legality of the model under the Ontario Municipal Act and to ensure that it complies with the FPPA.

Management & Organizational Components

In a modernized and consolidated department, all of the elements of strategy #1 are adopted and many of the features of strategy #2 are present. The composite model of each department is part of the character of both the Georgina and East Gwillimbury departments and is carried over into the consolidated department description. In this case, both communities see the benefits of an organizational model that includes career and volunteer/paid-on-call personnel allocated according to community demand and risk.



Organizational Structure

One of the challenges in blending organizations together is determining how to fit existing personnel within a new organizational structure. The project outline assumptions that needed to be adhered to when addressing this issue. They were:

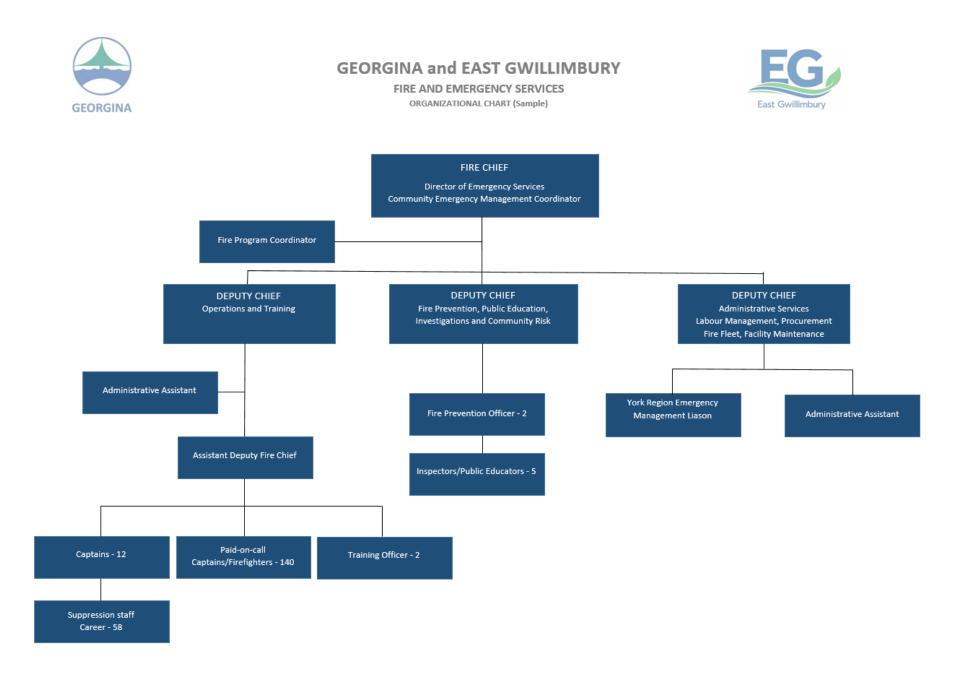
- One consolidated composite department that would be under "one employer";
- The composite department model would be maintained;
- No job loss for full-time staff, paid-on-call staff or volunteers.

With those assumptions, there were a few management structure best practices that could be considered:

- No supervisor should have only one direct report;
- The organization would be led by a fire chief and would be divided into multiple divisions, each one headed by a deputy chief;
- No supervisor should exceed the recommended span of control standards. Within an emergency scene, this recommended accountability standard for supervisor-to-subordinate ratio is three to five subordinates for one supervisor and for administrative functions it is five to seven subordinates for one supervisor; and
- With an organization that is expected to handle 3000-4000 incidents annually from six fire stations, around the clock supervision will be handled by the on-call rotation of the Deputy Chiefs. ESCI can accept this practice provided there is a formal rotation schedule of qualified on-call supervisors to be available after hours.

Beginning with an organizational structure, the graphic on the next page is a sample suggestion for what the consolidated organization could look like. While it is not a complete one-for-one position correlation with the existing organizational structures, it provides an example of how an organization the size of a consolidated Georgina and East Gwillimbury might be structured.







General Organization

Both leadership and management are critical for the effective operation of a fire department. It is important to do things right and to do the right things. Having effective management ensures the procedures and appropriate functions are in place to operate successfully. Leadership is the skill to know how to implement these procedures and functions as they interface with people.

The consolidation of organizations requires new baseline management components that allows it to move forward in an organized and effective manner. In the absence of foundational management elements, the organization will tend to operate in a random and generally ineffective manner if not degenerate or revert to individual practices of the original organizations creating confusion, complexity and eventually morale. Required of the new organization would be these foundational management elements: a mission statement, a vision statement in form of broad goals, a values statement, and a strategic plans identifying future objectives.

The mission statement should tell why the consolidated department exists and how the mission will be executed. The mission statement will guide decision-making to do what is necessary to minimize loss both of lives and property. This statement is broad enough to allow flexibility in methods but narrow enough to prevent straying from the mission.

The vision statement is the declaration of what the organization wants to become in the future. It is not always reachable within the resources and abilities that are available today. It recognizes that the organization is not necessarily where the members would like it to be but sets goals that are reachable by accomplishing the objectives. This statement effectively communicates how the organization will accomplish their mission through the three lines of defense providing suppression and rescue services while utilizing education and code enforcement to prevent incidents from happening.

The values statement defines common values that members hold important and is key to understanding internal performance standards, rewards and discipline which can be the foundation for defining excellent performance. It is critical the words or phrases used are well understood in the same way by all members, otherwise there can be confusion on actions, rewards, and disciplines.

There is real value in having the mission, vision, and values statements reviewed by a group that represents a cross-section of the organization. This assures that all can understand, support, and live the messages contained in the statements.

An organization should establish appropriate documentation, policies, procedures, and identification of internal and external issues that affect the agency. Processes must also be established to address the flow of information and communication within the organization as well as with its constituents and both towns' elected officials. Regulatory documents consist of bylaws, policies and procedures, employee handbooks, and standard operating procedures or guidelines. These documents may be called different things.

An on-going review of the procedures and policies should be scheduled. It is recommended to have every policy reviewed within a three-year window. Taking one-third of the policies each year can make this less of a task. Also, utilizing a committee of personnel from within the organization can spread the workload and involve others. This is especially true of standard operating guidelines (SOGs). Since firefighters are expected to know and operate under these



guidelines, it makes sense to have them also review for any changes that may have been implemented in practice but not yet changed in the SOGs.

Capital Assets

Three basic resources are required to successfully carry out the mission of a fire department: trained personnel, firefighting equipment, and fire stations. No matter how competent or numerous the firefighters are, if reliable capital equipment is not available, the department would be unable to safely and effectively execute its mission. The essential capital assets for use in emergency operations are facilities and apparatus (response vehicles). Of course, the agencies' financing ability determines the level of capital equipment it can acquire and make available for use by emergency personnel. The following section assesses East Gwillimbury and Georgina's capital facilities and apparatus.

Ownership

Under a consolidation, the towns of East Gwillimbury and Georgina would maintain ownership of the current capital assets, such as facilities. Maintaining some jurisdictional ownership through this transition creates simplicity and avoids complicated transfers. However, as the cooperative services organization grows and matures, joint capital asset ownership may be appropriate for new facilities and apparatus.

Facilities/Halls

Fire halls play an integral role in delivering emergency services for several reasons. A station's location will dictate, to a large degree, response times to emergencies. A poorly located station can mean the difference between confining a fire to a single room and losing the structure. Fire stations also need to be designed to adequately house equipment and apparatus and meet the organization's and its personnel's needs. It is vital to research needs based on service demand, response times, types of emergencies, and projected population growth before making a station placement commitment.

Consideration should be given to a fire hall's ability to support the department's mission as it exists currently and into the future. The activities that take place within a fire hall should be closely examined to ensure the structure is adequate in both size and function:

- The housing and cleaning of apparatus and equipment, including decontamination and disposal of biohazards
- Residential living space and crew quarters for on-duty personnel (all genders).
- Kitchen facilities, appliances, and storage.
- Bathrooms and showers (all genders).
- Administrative and management offices; computer stations and office facilities for personnel
- Training, classroom, and library areas
- Staff fitness area



Station Assessment

In reviewing the condition of the existing stations relative to the previous factors, the following is a rough criteria used to identify the condition of the existing fire stations.

Figure 6: Criteria Utilized to Determine Fire Station Condition				
Excellent	Like new condition. No visible structural defects. The facility is clean and well- maintained. The Interior layout is conducive to function with no unnecessary impediments to the apparatus bays or offices. No significant defect history. Building design and construction match the building's purposes. Age is typically less than ten years.			
Good	The exterior has a good appearance with minor or no defects. Clean lines, good workflow design, and only minor wear on the building interior. The roof and apparatus apron are in good working order, absent any significant full-thickness cracks, crumbling of the apron surface, or visible roof patches or leaks. Building design and construction match the building's purposes. Age is typically less than 20 years.			
Fair	The building appears to be structurally sound, with a weathered appearance and minor to moderate non-structural defects. The interior condition shows normal wear and tear but flows effectively to the apparatus bay or offices. Mechanical systems are in working order. Building design and construction may not match the building's purposes well. Showing increasing age-related maintenance but with no critical defects. Age is typically 30 years or more.			
Poor	The building appears to be cosmetically weathered and worn with potentially structural defects, although not imminently dangerous or unsafe. Large, multiple full-thickness cracks and crumbling concrete on the apron may exist. The roof has evidence of leaking and/or multiple repairs. The interior is poorly maintained or shows signs of advanced deterioration with moderate to significant non-structural defects. Problematic age-related maintenance and/or major defects are evident. It may not be well suited to its intended purpose. Age is typically greater than 40 years.			

Figure 6: Criteria Utilized to Determine Fire Station Condition

Keswick Fire Hall 1-4 (Poor)

The Georgina Fire Hall, known as Keswick Hall 1-4, is located at 165 The Queensway South, Keswick. The building was built in the late 1980s and operated as a car dealership and service center for several years before the Town of Georgina purchased and renovated the property in the late 1990s. The large parking lots, raised concrete patio, multiple bays, and general layout keeps the building's resemblance to the former car dealership.

Georgina Fire Department utilizes the building as the department's headquarters. Inside, the department made modifications to form a front reception area, captain's office, chief's office, two fire deputy offices, one administration office, and an open-area fire prevention office space. Also included in the previous dealership's showroom is a large classroom area with multimedia and various training props. In addition, there is an emergency standby generator on the premises.



From an operations standpoint, the fire hall uses four forward-facing apparatus bays for frontline units. On the opposite side of the building, other bays serve as storage areas and apparatus shelters for non-essential equipment as well as an active response bay. All the bays at Keswick 1-4 are back-in and the station's primary bays utilize a diesel exhaust filter system. Georgina deploys one engine, staffed by full-time employees, and three volunteer-staffed apparatuses from the Keswick station. The fire hall also houses a physical fitness area in a portion of the apparatus bay, gear storage, a turnout gear extractor, and a breathing-air compressor.

For living quarters for the operational staff, the department uses a variety of rooms on different levels to achieve its housing objective. The department provides male and female bathroom facilities, an open kitchen, a large day room, and storage facilities.

Structurally, the building is primarily constructed of concrete and blocks walls, a steel-truss roof, and some areas with metal siding. The structure and property show signs of heavy use with structural deficits. There are cracks in the walls where the building is settling, signs of roof leaks, and multiple repairs of the apparatus apron. Additionally, the building's layout for a fire hall is awkward and inefficient for the mixed administrative and operational workforce. There are offices located throughout the building adjacent to living quarters, and some administrative areas are only accessible from separate exterior pathways. Also, there are low ceilings in the dayroom and signs that the room was once a tire storage room.

This station is approximately 14,000 square feet

The following pieces of apparatus are assigned to this hall:

- R149 Full-time staffing
- T144 Volunteer
- PL147 Volunteer
- Engine 141 Volunteer
- Marine 1 Full-time

Sutton Fire Hall 1-6 (Fair)

The Georgina Fire Hall, known as Sutton 1-6, is located at 37 Snooks Road in Sutton. The building was built in the early 1970s as a volunteer fire station. The station is primarily constructed with masonry exterior walls, steel structure, and wood roof. According to the 2016 facilities report, portions of the walls are likely constructed with wood. The office area was added to the building later.

Overall, the agency rates the building in poor condition. According to ESCI's facilities rating sheet, Georgina states the building appears to be cosmetically weathered and worn with potentially structural defects, although not imminently dangerous or unsafe. Large, multiple full-thickness cracks and crumbling concrete on the apron may exist. The roof has evidence of leaking and/or multiple repairs. The interior is poorly maintained or shows signs of advanced deterioration with moderate to significant non-structural defects. Problematic age-related maintenance and/or major defects are evident. It may not be well suited to its intended purposes. Age is typically greater than 40 years.

Observations made by ESCI are not as harsh. The building does appear to be well-used, but the condition is fair. Both full-time stations faced difficulties during Covid-19 meeting public health measures with regards to the physical distancing. The building appears structurally



sound, with a weathered appearance and minor to moderate non-structural defects. The interior condition shows normal wear and tear but flows effectively to the apparatus bay or offices. Mechanical systems are in working order. Building design and construction may not match the building purpose well. Showing increasing age-related maintenance but with no critical defects.

The building has 1,350 square feet of living space, three back-in apparatus bays, and is equipped with an emergency power generator. Five personnel can sleep in the facility. The sleeping quarters double as a locker, workout, and training room. There is one shower room, and staff can use in-house laundry equipment. Personnel can wash PPE in an extractor located off the apparatus bay. Additionally, the apparatus bays utilize an exhaust removal system. The facility is equipped with fire suppression sprinklers and smoke alarms.

The following pieces of apparatus are assigned to this fire hall:

- R169 Full-time Staffing
- T164 Volunteer Staffing
- A166 Volunteer Staffing
- Marine 2 Cross-staffed by Duty Crew

Pefferlaw Fire Hall 1-8 (Excellent)

The Georgina Fire Hall, known as Pefferlaw 1-8, is located at 270 Pefferlaw Road in Pefferlaw. The building was first occupied in April 2021. The facility is a brick and concrete building with a renovated church attached. The new structure replaced an aging and small two-bay facility next door.

Overall, the agency rates the building in excellent condition. According to ESCI's facilities rating sheet, Georgina states the building appears to have a like-new condition. There are no visible structural defects, and the facility is clean and well-maintained. The interior layout is conducive to function with no unnecessary impediments to the apparatus bays or offices. There is no significant defect history. The building's design and construction match its purposes. Age is typically less than ten years.

ESCI's observations are consistent with the condition of the building. However, the design of the building, though aesthetic, does not particularly provide efficiency in the staff's movement. Although there is no full-time staff, provisions have been made for future full-time staffing.

The building is 10,690 square feet, has three back-in apparatus bays, and is equipped with an emergency power generator. There are gender-specific shower rooms, and staff can use inhouse laundry equipment. Personnel can wash PPE in an extractor located off the apparatus bay. Additionally, the apparatus bays utilize an exhaust scrubber system. The facility is equipped with fire suppression sprinklers and smoke alarms.

The following pieces of apparatus are assigned to this fire hall:

- E181 Volunteer Staffing
- E182 Volunteer Staffing
- T184 Volunteer Staffing
- T185 Volunteer Staffing



Holland Landing Fire Hall 2-4 (Good)

The East Gwillimbury Fire Hall, known as Holland Landing 2-4, is located at 19314 Yonge Street, Holland Landing. The building was built in 2002. The facility has a brick facade and non-combustible construction. This paid-on-call fire hall is the headquarters and provides a work location for all administrative staff.

Overall, the agency rates the building in good condition. According to ESCI's facilities rating sheet, East Gwillimbury states the exterior has a good appearance with minor or no defects. Clean lines, good workflow design, and only minor wear on the building interior. The roof and apparatus apron are in good working order, absent any significant full-thickness cracks or crumbling of the apron surface or visible roof patches or leaks. The building's design and construction match its purpose. Age is typically less than 20 years.

ESCI's observations are consistent with the condition of the building. Although there is no fulltime staff, the building's design will support the potential transition to 24-hour staffing, however interior modifications will be required and relocation of administrative staff. There is a full kitchen, training room, and individual lockers.

The building is 6,650 square feet, has two drive-through apparatus bays, and is equipped with an emergency power generator. There are gender-specific shower rooms, and staff can use inhouse laundry equipment. Personnel can wash PPE in an extractor located off the apparatus bay. Additionally, the apparatus bays utilize an exhaust removal system. The facility is equipped with fire suppression sprinklers and smoke alarms.

The following pieces of apparatus are assigned to this fire hall:

- P241 paid-on-call Staffing
- T244 paid-on-call Staffing
- A246 paid-on-call Staffing
- Technical rescue trailer

Mount Albert Fire Hall 2-6 (Good)

The East Gwillimbury Fire Hall, known as Mount Albert 2-6, is located at 22 Princess Street, Mount Albert. The building was built in 2015. The facility is of brick facade, non-combustible construction. This is an all-paid-on-call fire hall.

Overall, the agency rates the building in excellent condition. According to ESCI's facilities rating sheet, East Gwillimbury states the building appears to have a like-new condition. There are no visible structural defects, and the facility is clean and well-maintained. The Interior layout is conducive to function with no unnecessary impediments to the apparatus bays or offices. There is no significant defect history. The building's design and construction match its purposes. Age is less than ten years.

ESCI's observations are consistent with the condition of the building. This fire hall is the third of its kind on the lot. There was an original station, a station that burned, and then this facility. Although there is no full-time staff, the building's design will not support the potential for future 24-hour staffing. There are no bunk rooms or overnight facilities. There is a full kitchen, training room, and individual lockers.



The building is 4,924 square feet, and has two drive-through apparatus bays and one back-in bay. The fire hall is equipped with an emergency power generator. There are no gender-neutral facilities or female restrooms or showers. The one non-public restroom and shower is labeled "men." Personnel can wash PPE in an extractor located off the apparatus bay. Additionally, the apparatus bays utilize an exhaust removal system. The facility is equipped with fire suppression sprinklers and smoke alarms.

The following pieces of apparatus are assigned to this fire hall:

- P261 paid-on-call Staffing
- T264 paid-on-call Staffing
- R269 paid-on-call Staffing
- UTV and trailer

Queensville Fire Hall 2-8 (Excellent)

The East Gwillimbury Fire Hall, known as Queensville 2-8, is located at 1590 Queensville Sideroad Rd, Queensville. The building was built in 2015. The facility is of brick façade, non-combustible construction. This is a composite fire hall with paid-on-call and full-time staff.

Overall, the agency rates the building in excellent condition. According to ESCI's facilities rating sheet, East Gwillimbury states the building appears to have a like-new condition. There are no visible structural defects, and the facility is clean and well-maintained. The Interior layout is conducive to function with no unnecessary impediments to the apparatus bays or offices. There is no significant defect history. The building's design and construction match its purposes. The age is less than ten years.

ESCI's observations are consistent with the condition of the building. This fire hall is a renovated community center that was completed in 2016. The facility supports full-time staff, and the building's design supports future growth. There are bunk rooms and overnight facilities. There is a full kitchen, training room, and individual lockers.

The building is 6,650 square feet and has two drive-through apparatus bays. The fire hall is equipped with an emergency power generator. There are male and female restrooms and showers. Personnel can wash PPE in an extractor located off the apparatus bay. Additionally, the apparatus bays utilize an exhaust removal system. The facility is equipped with fire suppression sprinklers and smoke alarms.

The following pieces of apparatus are assigned to this fire hall:

- P281 Full-Time Staffing
- T284 paid-on-call Staffing
- R289 paid-on-call Staffing

Station Maintenance

Station and facilities maintenance in the consolidated organization does not change from the stand-alone organizational model. Facilities within the jurisdictional borders are maintained and funded by that jurisdiction. Each local government will maintain the current and future facilities within their respective geographical areas.



Fleet

No piece of mechanical equipment or vehicle can be expected to last indefinitely. As apparatus age, repairs tend to become more frequent and more complex. Parts may become more difficult to obtain, and downtime for repair and maintenance increases. Given that fire protection, EMS, and other emergencies prove so critical to a community; downtime is one of the most frequently identified reasons for apparatus replacement.

Additionally, Georgina's fleet maintenance shop provides a central location for the repairs and preventative maintenance for the consolidated organization. The facility's staff maintain NFPA standards alignment and have the capacity to expand if East Gwillimbury vehicles join the shop's fleet responsibility. Additionally, the on-call road-side mechanics can be formalized and economies of scale improved with services to a consolidated organization.

Both Georgina and East Gwillimbury have fleet replacement schedules through the capital improvement plan. As one innovative approach to monitoring maintenance and replacement, the agencies can monitor the maintenance-to-acquisition ratio. Specific benchmarks can be developed over time using maintenance and downtime data. As an example, when the total maintenance costs reach 60-70% of the acquisition price, the apparatus should move from a frontline service position to a reserve. Before reaching 90%, the agency should liquidate the apparatus asset.

Additionally, an important consideration when evaluating the feasibility of consolidating fire departments into a combined organization is the cost associated with the future replacement of major equipment. NFPA 1901: Standard for Automotive Fire Apparatus recommends that fire apparatus 15 years of age or older be placed into reserve status, and apparatus 25 years or older should be replaced. This is a general guideline, and the standard recommends using the following objective criteria in evaluating fire apparatus lifespan:

- Vehicle road mileage
- Engine operating hours
- The quality of the preventative maintenance program
- The quality of the driver-training program
- Whether the fire apparatus was used within its design parameters
- Whether the fire apparatus was manufactured on a custom or commercial chassis
- The quality of workmanship by the original manufacturer
- The quality of the components used in the manufacturing process
- The availability of replacement parts



Evaluation Components	Points Assignment Criteria				
Age:	One point for every year of chronological age, based on in- service date.				
Miles/Hours:	One point for each 10,000 miles or 1,000 hours				
Service:	1, 3, or 5 points are assigned based on service-type received (e.g., a pumper would be given a 5 since it is classified as severe duty service).				
Condition:	This category takes into consideration body condition, rust interior condition, accident history, anticipated repairs, etc. The better the condition, the lower the assignment of points.				
Reliability:	Points are assigned as 1, 3, or 5, depending on the frequency a vehicle is in for repair (e.g., a 5 would be assigned to a vehicle in the shop two or more times per month on average; while a 1 would be assigned to a vehicle in the shop an average of once every three months or less.				
Point Ranges	Condition Rating	Condition Description			
Under 18 points	Condition I	Excellent			
18–22 points	Condition II	Good			
23–27 points	Condition III	Fair (Consider Replacement)			
28 points or higher	Condition IV	Critical (Immediate Replacement)			

Figure 7: Criteria & Method for Determining Apparatus Replacement



The following tables provide an outline of the available fleet of the consolidated fire service organization.

	· · · · · · · · · · · · · · · · · · ·								
Unit	Apparatus Type	Manufacturer	Year	Condition	Original Cost	Mileage	Station		
PL147	Platform	HME 104' Platform	2019	Excellent	\$1,300,000	14,109	1-4		
R149	Rescue/Pumper	Carrier	2021	Excellent	\$850,000	17,300	1-4		
T144	Pumper/Tanker	Spartan MetalFab	2018	Excellent	\$709,000	15,967	1-4		
E141	Pumper (Engine)	International Engine	1999	Fair	\$210,000	65,207	1-4		
Marine 1	Ice/Water Rescue	Husky	2008	Fair	\$180,000	N/A	1-4		
Marine 2	Boat & Trailer	Stanley	2020	Excellent	\$325,000	N/A	1-4		
CH1-1	SUV	Durango	2022	Excellent	\$65,000	0	1-4		
CH1-2	SUV	Tahoe	2019	Excellent	\$49,000	130,000	1-4		
CH1-3	SUV	Durango	2015	Good	\$63,000	235,000	1-4		
FP1401	SUV	GMC Terrain	2016	Excellent	\$34,400	59,109	1-4		
FP1402	SUV	Ford Escape	2019	Excellent	\$28,000	21,715	1-4		
S 1-4	Pick Up	Ford Super Duty F250	2019	Excellent	\$46,000	15,002	1-4		
A166	Aerial	Spartan Metrostar	2009	Good	\$650,000	216,639	1-6		
T164	Pumper/Tanker	Spartan Metro Star	2016	Good	\$644,000	27,775	1-6		
R169	Pumper/Rescue	Spartan Metrostar	2018	Good	\$600,000	117,692	1-6		
U160	Pick Up	Ram	2014	Good	\$34,100	54,467	1-6		
T184	Tanker	GMC 1600	1998	Fair	\$136,000	28,092	1-8		
T185	Tanker	GMC 1600	2002	Fair	\$151,500	42,298	1-8		
E181	Pumper (Engine)	Spartan Force	2011	Fair	\$300,000	202,670	1-8		
E182	Pumper (Engine)	Freightliner FL80	2003	Fair	\$597,000 (replacement cost)	310,637	1-8		
A246	Aerial/ladder	HME Specter 111'	2017	Excellent	\$1,223,000	18,563	2-4		

Figure 8: Apparatus Inventory

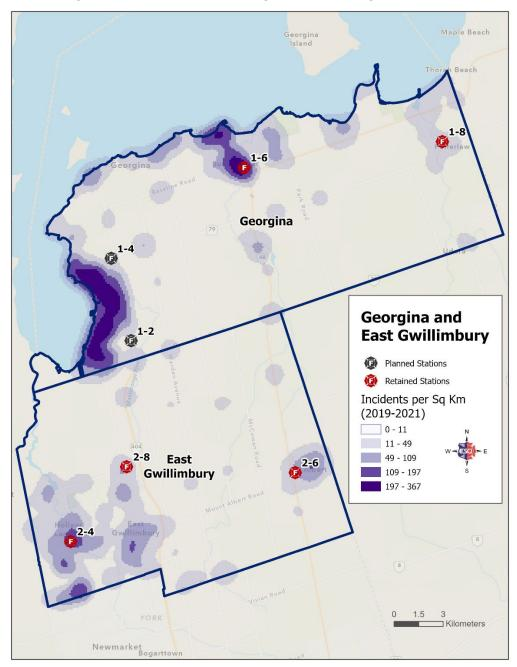


Unit	Apparatus Type	Manufacturer	Year	Condition	Original Cost	Mileage	Station
T244	Tanker	Spartan Metro Star	2011	Good	\$450,000	39,249	2-4
P241	Rescue/Pumper	Spartan Advantage	2008	Good	\$400,000	90,404	2-4
Car 3	Pickup Truck	Chevrolet Silverado	2014	Fair	\$40,000	85,297	2-4
Car 4	Pickup Truck	Ram	2013	Fair	\$35,000	69,845	2-4
Car 5	Pickup Truck	Chevrolet Silverado	2015	Good	\$40,000	42,375	2-4
Car 7	Pickup Truck	Chevrolet Silverado	2016	Good	\$60,000	104,909	2-4
T264	Tanker	Spartan Gladiator	2012	Very Good	\$500,000	82,668	2-6
R269	Rescue/Pumper	Freightliner FM2	2016	Very Good	\$400,000	5,801	2-6
P261	Rescue/Pumper	Spartan Metro Star	2014	Very Good	\$450,000	11,614	2-6
Car 6	Pickup Truck	Chevrolet Silverado	2015	Good	\$40,000	28,222	2-6
T284	Tanker	Spartan	2015	Very Good	\$500,000	16,528	2-8
R289	Rescue/Pumper	Freightliner FM2	2016	Very Good	\$400,000	21,873	2-8
P281	Rescue/Pumper	Spartan	2021	Excellent	\$1,000,000	15,024	2-8



Fire Station Coverage

This section provides an overview of the existing stations coverage. Georgina has determined that new stations are necessary and with ESCI's endorsement, is pursuing the relocation of one station further north and an addition of a south station. The existing locations of fire stations and proposed ones are in the next graphic.





Georgina is pursuing their station relocation based on call density and risk of which the graphic shows most intensely around stations 1-4 and 1-6. The relocation of these two stations also provides greater coverage depth to the southern portion of the town. East Gwillimbury's stations



are currently adequately located according to response statistics and data but do show long response times to the northeast section of the town. In addition, the fourth station is proposed in the 10-year capital plan along the Green Lane corridor to address anticipated increased call volumes in that area. Both towns show long response times when responding outside of their immediate response districts such as in simultaneous calls and a multi-unit response.

Data must continue to be monitored in determination of the proposed future stations as outlined in Strategy 2. Once standards are established, data can be collected and compared against the standard to determine if standards are met. Then an evaluation takes place to identify the costs associated with meeting the standard. Once the evaluation takes place, a determination can be made of the value of adding an additional fire station to meet a performance standard versus its costs.

Finance

The purpose of this section is to determine if consolidation could provide any long-term savings due to streamlined operational costs. While many have assumed that consolidation will provide only positive results, there are potential impacts that should also be considered.

There are two perspectives regarding financial benefits in consolidation efforts:

- 1) There will be anticipated long-term financial savings as a result of the reduction of duplication between the communities and gains from economies of scale. In other words, service levels remain the same but at a lower cost.
- 2) There is an improvement in service levels with no additional costs. In other words, quality of services go up while avoiding potential future costs to increase that service level that may have been required alone.

Service quality and finances are two of the significant benchmarks for consolidation consideration.

In a consolidation of GFRS and ECSS, the nature of the organizations are such that any consolidation would be more of the second perspective than the first. If benefits were to be experienced, it would likely be service quality improving while avoiding future costs as opposed to a cost savings from duplication elimination. The methodology used for this study is that there will be "no job loss for full-time staff, paid-on-call staff or volunteers". Since in the 2022 budgets, Georgina's personnel costs make up 83% of the budget and East Gwillimbury's 85% of their budget, savings would have to be from non-personnel costs and it is likely they would not be significant.

Analysis Summary

Expenditures for both municipalities are similar to those of other fire departments that ESCI has analyzed. Over the past five years, pay rates between the two organizations are nearly identical with each town occasionally experiencing being the higher of the two. Both towns have nearly the same number of employees when career and volunteer staffs are combined. However, East Gwillimbury has a higher percentage of paid-on-call staff (75.7%) than Georgina's volunteer staff (55.0%) creating a higher per employee expense for Georgina. However, wage and benefit harmonization and consolidation considerations around payroll classes will need to be made to



ensure equity between the two municipalities. This is likely the area that would have the highest costs of consolidation.

If there are decisions regarding continuing with the composite fire service model, incentives may need to be provided to enhance recruitment/retention, which would be another expenditure that would increase costs. However, with this additional cost, this would still equate to a cost effective service compared to transitioning to an all career department.

There will be one-time cost that would be associated with consolidation efforts, including but not limited to process integration efforts, software integration costs, equipment required to bring either municipality up to a mutually agreed upon standards. There would also be costs associated with the new department "startup", such as costs of rebranding, uniform standardization, communications (radios), and any necessary fleet and training necessities.

While the budgets of both municipalities were analyzed to determine feasibility of operations, the financial impact to the service area will depend on the structure of the combination of both departments as there would be some nominal savings in individual line items, such as training, etc. These savings, however, could also be offset due to the increased personnel costs that would be necessary for consolidation such as wage harmonization or staffing adjustments that may come about as a result of operations standardization. Overall, while economies of scale can result from the consolidation, it is likely these savings would also be nominal.

Analysis Detail

This section of the study provides a financial impact analysis on capital and operating expenditures, including background information on the historical and current financial conditions of the GFRS and ECSS. The forecasted budget for a consolidated department (2022–2028) follows after the historical analysis (2018–2021).

In order to provide an overall understanding and provide an accurate analysis and comparison of the fire services, ESCI reviewed the individual historical expenditures for each respective agency. This review is limited based on the historical information provided to the amount of detail that was included. Individual agency historical trends were used to develop assumptions leading to financial forecasts expenditures for the comparable periods provided. It should be noted that forecasting for either town is not straightforward. A model used for expense forecasting is historical trends. ESCI forecasts took the total difference between the 2018 and 2021 grand totals, translated it into an annual average and used that average to project future expenses.

The historical analysis provides the basis for which a general modeling trend can be projected to help determine the assumed fiscal viability of a consolidation. This analysis relies on documentation provided by the departments, including actual and adopted budget documents and both departments' annual comprehensive financial reports (ACFRs) and audits as available.

Financial analysis is an important part of determining the potential for fire department consolidation. While the financial analysis, based on currently available data and assumptions, indicates that consolidation of the fire services provides limited financial benefits to both municipalities, specific savings cannot be determined unless there is detailed information as to where streamlined efforts can be made to provide cost savings.



A modeled projection is designed to fairly represent monetary policy and practices used by each agency and to neutralize differences or account for financial oddities. This modeling approach allows for a fair comparison to be made of the departments, affording a realistic public cost for combined operations to provide a means to evaluate the financial impact of effective integration. However, it is not intended to be an exact budget as much greater detail would be needed as well as a reconciliation between the two towns about how to combine their financial organization in a manner that allows line-by-line comparisons.

Historical Expenses

The following analysis reviews historical expense for each department. For a quick revenue perspective, each department has different revenue streams, although both rely primarily on property tax revenue.

Georgina Fire and Rescue Services Department

The GFRS is a department of the general fund for the town of Georgina and allows for a comparison of its impact to the general fund. Operating Expense for the purpose of analysis does include reserves and debt service to supply a review as to how much it affects the town's general fund.

The GFRS makes up 21 percent of the town's general fund (GF) budget. There are multiple divisions in the operating budget for Emergency Management, Fire Prevention, Firefighting Force, Fleet, Keswick, Sutton, and Pefferlaw Fire Halls, and Training Officer. The 10-year capital improvement program (CIP) includes fire station repairs, a new fire station, capital equipment and vehicle replacements, which receives primary funding from Development Charges and tax funded capital reserve.

The town collects development charges to raise funds for infrastructure improvements resulting from growth development. Sutton Fire Hall and Keswick Fire Hall are part of the development charge rates that are set for residential and non-residential developments.

The fiscal year for the department starts January 1 and ends December 31. Shown in the following figure is the total taxable assessed value for 2022 for Georgina, along with the GFRS net operating budget.

Component	Description
Fiscal Year	Jan 1 – Dec 31
Total Taxable Assessed Value ¹	\$9,479,199,259
Total Budgeted Property Tax Revenue (FY 22)	\$47,141,340
Net Operating Budget	\$9,826,650

Figure 10: Georgina Fire Department Budget and Finance Overview, FY 2022

The budget for the GFRS was broken down into different categories. However, some of ESCI's analysis considered the total combined budget for the entire department, in order to provide more comparable analysis with East Gwillimbury.



The following figures show the GFRS expenses by major category for the period FY 2018-2021 actuals. Debt Service and Reserves were considered part of the operating costs. Salaries and benefits increased by 15.9% over the three year time frame or 5.3% annually. Total building maintenance significantly increased in 2020 but was down by 15% in 2021. Equipment and vehicle maintenance has increased a total of 35.9% over the 2018-2021 time period or an average of 11.97% annually. Expenses to other agencies and municipalities has remained unchanged over the period at approximately \$193,000 annually.

Categories	Actuals 2018	Actuals 2019	Actuals 2020	Actuals 2021
Salaries and Benefits	\$6,771,500	\$6,765,900	\$8,153,376	\$7,850,457
Property and Building Maintenance, Operations and Repairs	\$133,051	\$165,202	\$208,349	\$178,994
Equipment and Vehicles Maintenance, Operations and Repairs (excluding technology)	\$280,321	\$291,171	\$313,188	\$380,930
Materials and Supplies	\$79,422	\$79,448	\$99,195	\$69,265
Other Agencies/Municipalities	\$193,865	\$187,569	\$196,661	\$195,534
Software Licenses, Maintenance and Hardware	\$1,294	\$989	\$1,422	\$829
Training, Professional Development and Memberships	\$58,148	\$50,654	\$56,745	\$56,626
Uniforms and Safety Clothing	\$26,179	\$37,945	\$28,011	\$28,096
Debt				\$157,869
Insurance	\$61,000	\$71,080	\$71,080	\$88,850
Reserve	\$543,700	\$543,700	\$543,700	\$543,700
Grand Total	\$8,148,480	\$8,193,658	\$9,671,727	\$9,551,150

Figure 11: GFRS Expenses, FY 2018 - FY 2021 Actuals



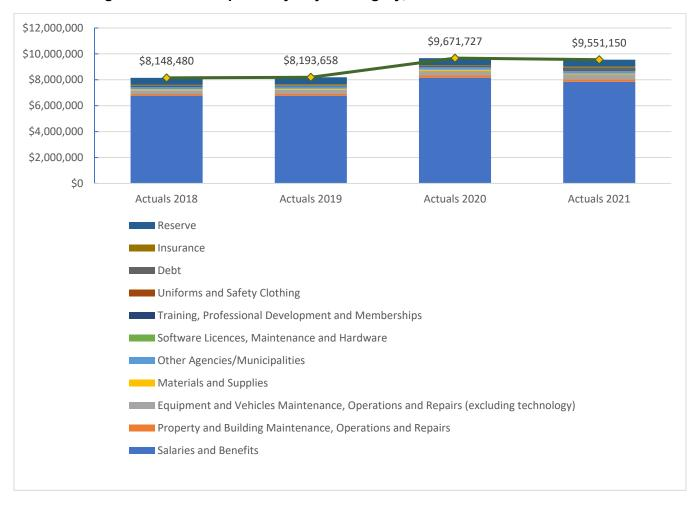


Figure 12: GFRS Expense by Major Category, FY 2018-2021 Actuals



East Gwillimbury Emergency and Community Safety Services

The Emergency and Community Safety Services (ECSS) is a department within the budget for the town. The agency operates on a January 1 to December 31 fiscal year. The total expenditure budget for the ECSS department is approximately \$5,342,434 which represents 19% of the budgeted property tax revenue for the Town. The town collects development charges to raise funds for infrastructure improvements resulting from growth development.

Component	Description		
Fiscal Year	Jan 1–Dec 31		
Assessed Property Value (FY 22)	\$8,977,280,217		
Total Budgeted Property Tax Revenue (FY 22)	\$27,641,080		
Operating Budget	\$5,342,434		

Figure 13: ECSS Budget and Finance Overview

There are multiple divisions in the operating budget for Strategy and Admin, Emergency Management, Community Education and Fire Prevention, Operations, Fleet, and Training. The 10-year capital plan includes land purchase and construction for a new fire station, capital equipment, recruitment training costs for paid-on-call, and vehicle replacements.

The budget for the ECSS was broken down into different categories. The following figures show the ECSS actual expenses by major category for the fiscal years 2018-2021. Reserves are considered outside of the operating costs, while still part of the total fund balance. Salaries and benefits increased by 21.4% over the three year time frame or 7.1% annually. Total building maintenance decreased in 2019 and has slowly increased over the past two years. On average, building maintenance is approximately \$132,000 annually. Equipment and vehicle maintenance has increased a total of 20.5% over the 2018-2021 timeframe with 2020 being higher than the average rate. The annual average is approximately 6.85%. Expenses to other agencies and municipalities has slowly increase over the period to approximately \$165,000 annually or an increase of 35.7% over the time frame and an average of 11.9% annually.



Figure 14: ECSS, FY 2018-FY 2021 Actuals

Categories	2018 Actuals	2019 Actuals	2020 Actuals	2021 Actuals
Salaries and Benefits	\$3,538,253	\$4,111,998	\$4,163,392	\$4,295,458
Property and Building Maintenance, Operations and Repairs	\$149,181	\$111,263	\$126,277	\$139,637
Equipment and Vehicles Maintenance, Operations and Repairs (excluding technology)	\$158,181	\$164,126	\$230,308	\$190,679
Materials and Supplies	\$112,165	\$128,095	\$80,962	\$101,596
Other Agencies/Municipalities	\$121,706	\$140,507	\$150,836	\$165,103
Software Licenses, Maintenance and Hardware	\$0	\$0	\$0	\$3,760
Training, Professional Development and Memberships	\$53,768	\$97,631	\$103,084	\$67,887
Total Uniforms and Safety Clothing	\$25,814	\$28,909	\$72,081	\$61,279
Contribution to Reserve	\$488,600	\$493,600	\$502,946	\$502,946
Total Expenditures	\$4,647,668	\$5,276,129	\$5,429,886	\$5,528,345



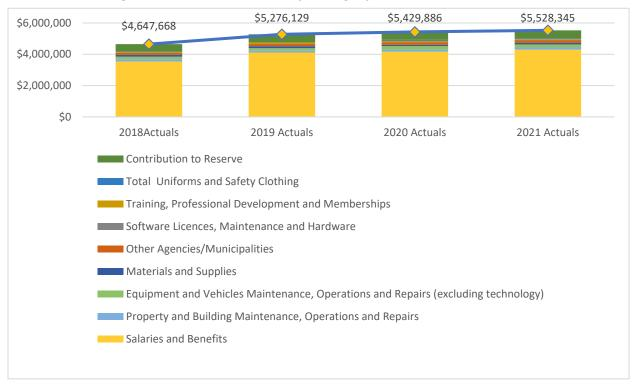


Figure 15: ECSS Expense by Category, FY 2018-2021 Actuals

Future Consolidation

In this section, ESCI has completed a forecast to identify the financial impact to each of the Towns of having a consolidated department. This forecast considers expenses only. In the consolidation model chosen to be examined where one fire department joins to the other fire department under a primary employer, the consolidated budget becomes a budget within a town's budget and not a completely independent budget. Services such as information technology, human resources, procurement and others may be a part of the primary employer's budget and not part of the fire department budget. Consequently, every line item that could be affected by a consolidation was not necessarily evaluated however, those with the greatest impact were.

While theoretical analysis is being made, exact amounts as to the dollar amount of consolidation cannot be determined as the character of the studied organization had a great level of detail to be worked out that potentially could affect some costs. However, a sample future cost projection is provided for reference and should not be used as fact. Both departments operate on the same fiscal calendar, therefore consolidation would not pose any effect on financial year ends.

Consolidated Expenditures

The projected expenditures combined similar line items in a simple addition formula. Given no loss of staff and the locations of the fire stations, the combined assets of both organizations would not be a great deal different from the sum of the two individual ones as each of the stations would function very similar to the way they do now.



For the consolidated department, the capital impact is expected to be minimal, as there are no requirements assumed for the construction of additional joint fire stations. The finance analysis was done for the purposes of comparison between the two communities and does not include any additional staffing that would be part of Georgina building an additional station. This is because no discussions have taken place regarding how this additional station and its associated expenses would be allocated, if at all, between the two communities. While Georgina is budgeting for two new fire stations (one additional and one replacement), the total construction expense is considered a Georgina expense and not an expense to be shared with East Gwillimbury. Given the potential structure of a consolidated organization with each side (town) potentially remaining very close to how it currently performs, both organizations' 10 year capital investment plans (capital plans) are likely to remain in place even though forms of the plans may change with a primary employer model that holds all of the operating costs. Future one-time purchases that are planned in certain years could be used to enhance the effect of the budget, however, status quo is being used for future projections to provide more conservative annual operational impacts.

Within the analysis, ESCI also assessed whether there would be any one-time costs that might occur as a result of consolidation, for example contract and collective agreement costs. While there is a necessity to undertake a process to streamline polices between the two towns, the responsibility for doing so could be undertaken by the administration of one of the towns or could be folded into the existing roles and responsibilities. Finally, there may be one-time costs expected for software integration as all staff would be added to the existing technology enterprise system of the municipality that is the primary employer.

In the calculations below, ESCI used a combination of provided numbers and historic averages to determine projected costs for 2023, the starting point for projections. Beyond that, ESCI used an average of past trend averages between the two communities for the projected expenditures through 2028. Given the low likelihood of significant total organization expense changes as a result of a consolidation, and to keep salaries and benefits of equal proportion between the communities, the projections for each year were based on the joined averages of the individual line items rather than a single overall budget increase number.

The following figure projects combined expenditures with the listed increase percentages: Salaries & Benefits (5.63%), Property and Building Maintenance (2.36%), Equipment and Vehicle Maintenance (2.22%), Materials & Supplies (3%), Other Agencies/Municipalities (5.51%), Software Licenses and Maintenance (6.82%), Uniforms (5%), and Training (6.76%). Debt and insurance lines are based on Georgina's budget lines provided.



CATEGORIES	2023	2024	2025	2026	2027
Salaries and Benefits	\$12,932,093	\$13,659,560	\$14,427,950	\$15,239,563	\$16,096,832
Property and Building Maintenance, Operations, Repairs	\$316,784	\$334,604	\$353,426	\$373,307	\$394,307
Equipment and Vehicles Maintenance, Operations and Repairs (excluding technology)	\$482,475	\$509,616	\$538,283	\$568,563	\$600,547
Materials and Supplies	\$185,496	\$191,061	\$196,793	\$202,696	\$208,777
Other Agencies/Municipalities	\$380,967	\$402,398	\$425,034	\$448,943	\$474,198
Software Licenses, Maintenance, Hardware	\$6,177	\$6,525	\$6,892	\$7,280	\$7,689
Training, Professional Development and Memberships	\$146,337	\$154,569	\$163,264	\$172,448	\$182,149
Uniforms and Safety Clothing	\$101,537	\$106,614	\$111,944	\$117,542	\$123,419
Debt	\$308,887	\$326,262	\$344,616	\$364,001	\$384,477
Insurance	\$91,516	\$96,664	\$102,101	\$107,845	\$113,911
Reserves	\$1,213,766	\$1,282,044	\$1,354,162	\$1,430,338	\$1,510,798
Total Expenditures	\$16,166,035	\$17,069,916	\$18,024,465	\$19,032,526	\$20,097,104

Figure 16: Consolidated Projected Expenses, FY23 - FY27

Salary and Benefits will continue to increase as a result of inflation, increases in longevityoriented compensation and likely increases of benefits due to benefit harmonization between the two communities. Property and Building Maintenance is a line item that will likely decrease in total as a result of Georgina's new stations while at the same time but being offset by higher utility costs as a result of an additional station. Other Agencies which include dispatch expenses should be expected to increase as the population grows as cost formulas for 9-1-1 services are based on population. Materials and Supplies remain unchanged other than inflationary increases. Software and Training will increase as additional technologies are embraced within the organization, equipment needs to be replaced, and more consolidated training develop.

In determining the contribution by each municipality, a cost allocation exercise will need to be held to determine factors such as call volume, service district expenditures, population area served, etc. that will affect appropriations. This is explained in more detail in the Cost Allocation Strategies section.

Summary

In determining cost savings with a consolidation, the bulk of expenditures are within the wages and benefits categories. Consequently, the impact potential of a consolidation is greatest in these budget categories. However, guidelines on the consolidation identify that there will be no personnel losses due to the consolidation which means savings or expenditures would be limited to the differences in the actual wage scales and not changes in quantities of personnel.



	Georgina	East Gwillimbury							
Full-time firefighters (based on collective agreement)									
Salary Schedule	Date1st Class FF2018\$99,1002019\$100,9832020\$103,2052021\$105,0462022\$106,839	Date1st Class FF2018\$98,2962019\$100,2622020\$102,4882021\$104,4352022\$106,367							
Progression Scale (based on 1 st class)	 100% - 1st Class 90% - 2nd Class 80% - 3rd Class 70% - 4th Class 60% - 5th Class 55% - Probationary 	 100% - 1st Class 90% - 2nd Class 80% - 3rd Class 70% - 4th Class 60% - Probationary 							
Differentials (based on 1 st class)	 Fire Prevention Officer (118%) Fire Training Officer (118%) Captain (118%) 	 Fire Prevention Officer (116%) Fire Training Officer (116%) Captain (116%) 							
Paid-on-call/volunteer firefighters									
Salary Schedule	 Training: \$50.87/hr. (2hr flat rate) Training: \$29.44 (any additional hours) Incident Response: \$45.82 (1st hour and 15 minutes) Incident Response: \$29.44 (any additional hours) 	RankResponseTrainingSenior Officer60.1635.04Captain55.8332.241st Class48.1328.042nd Class43.3225.233rd Class38.5022.434th Class33.6919.63Probationary28.8816.82							

Figure 17: Wage Analysis

Cost Allocation

In a jointly managed department, a key element to be agreed up on is how to finance the single organization. The determination of how to allocate costs to individual communities is called cost allocation. Factors describing various methods for cost allocation strategies are described in detail in the Appendix of this report.

Allocation Summary/Weighting

The information provided in the Appendix serves as a detail of cost allocation factors. Given the lengthy discussion provided with each option, ESCI has compiled the information into a summary figure illustrating the distribution of factors between the two agencies. These examples are for illustrative purposes and may be used as part of a check for fairness of assigning of the cost for service.



Town	Area	Assessed Value	Deployment (Total Staff)	Service Demand	Population	Average
Georgina	54.7%	51.3%	53.4%	64.6%	58.7%	56.54%
East Gwillimbury	45.3%	48.7%	46.6%	35.4%	41.3%	43.46%
Total	100%	100%	100%	100%	100%	100%
WEIGHT	20%	20%	20%	20%	20%	100%

Figure 18: Cost Allocation Summary

Cost allocation formulas can use all of the above columns with an average as depicted or any combination of them. In addition, the chart in Figure 9 assumes all the attributes are weighted evenly. With five attributes to consider, each attribute carries a 20% weight. (20% * 5 elements = 100%)

There may be preference that one particular attribute, such as service demand, should carry a higher weight than the other attributes. The figure below displays this preference.

Town	Area	Assessed Value	Deployment (Total Staff)	Service Demand	Population	Average
Georgina	54.7%	51.3%	53.4%	64.6%	58.7%	56.54%
East Gwillimbury	45.3%	48.7%	46.6%	35.4%	41.3%	43.46%
Total	100%	100%	100%	100%	100%	100%
WEIGHT	15%	15%	15%	40%	15%	100%

Figure 19: Weighted Cost Allocation Summary

The next two figures show how costs would change based on weighting assuming an example of a fire department organization with a \$5 million budget. The first chart depicts how much a town's contribution goes towards each attribute when they are equally weighted. In the second chart, Service Demand is given a higher weight than the other four. When both charts are compared, Georgina would have a higher than East Gwillimbury net contribution when service demand carries a higher weight. The Central York Fire Service uses a distribution formula that includes population, assessed value, and emergency responses.

Figure 20: Cost Allocation w/Equal Weight Distribution

Town	Area	Assessed Value	Deployment (Total Staff)	Service Demand	Population	Total
Georgina	\$547,000	\$513,000	\$534,000	\$646,000	\$587,000	\$2,827,000
East Gwillimbury	\$453,000	\$487,000	\$466,000	\$354,000	\$413,000	\$2,173,000
Total	\$1,000,000	\$1,000,000	\$1,000,000	\$1,000,000	\$1,000,000	\$5,000,000
WEIGHT	20%	20%	20%	20%	20%	100%



The next figure depicts how much a town's contribution goes towards each attribute when service demand carries a higher weight than the other attributes.

Town	Area	Assessed Value	Deployment (Total Staff)	Service Demand	Population	Total
Georgina	\$410,250	\$384,750	\$400,500	\$1,292,000	\$440,250	\$2,927,750
East Gwillimbury	\$339,750	\$365,250	\$349,500	\$708,000	\$309,750	\$2,072,250
Total	\$750,000	\$750,000	\$750,000	\$2,000,000	\$750,000	\$5,000,000
WEIGHT	15%	15%	15%	40%	15%	100%

Figure 21: Cost Allocation w/Weighted Attribute

Note that weighing service demand higher than the other four equally-weighted attributes increased Georgina's contributions from \$2,827,000 to \$2,927,750, an increase of \$100,750 or 3.5%. This would be appropriate since Georgina had a higher call volume than East Gwillimbury.

Weighting is not used to correct perceived discrepancies. It is used when there is agreement that one particular attribute has a greater VALUE to be considered than the others.

Potential Funding Scenarios

With the various cost allocation funding identified, below are potential costing scenarios based on the increases in the above consolidated department projections over the next 5 years. These scenarios combine the latest budgets for the purposes of comparison assuming that costs will not increase or decrease relative to standalone department budgets but rather the consolidation provides a service improvement at the same cost. Also, it assumes that proportions between the two communities' funding attributes stays the same for the next five years. It is likely though that attribute proportions, such as assessed value and population would likely change and should be evaluated annually or bi-annually. This should be part of the Terms of Reference Agreement between both towns.



Scenario #1

Equal weighted (20%) measurement across area, assessed value, deployment, service demand, and population attributes.

SCENARIO #1		2024	2025	2026	2027	2028
Total Budget		\$17,069,916	\$18,024,465	\$19,032,526	\$20,097,104	\$21,221,371
GEORGINA	Pct					
Area (20%)	54.7	\$1,867,449	\$1,971,876	\$2,082,158	\$2,198,623	\$2,321,618
Assessed Value (20%)	51.3	\$1,751,373	\$1,849,310	\$1,952,737	\$2,061,963	\$2,177,313
Deployment (20%)	53.4	\$1,823,067	\$1,925,013	\$2,032,674	\$2,146,371	\$2,266,442
Service Demand (20%)	64.6	\$2,205,433	\$2,328,761	\$2,459,002	\$2,596,546	\$2,741,801
Population (20%)	58.7	\$2,004,008	\$2,116,072	\$2,234,419	\$2,359,400	\$2,491,389
TOTAL CONTRIBUTION	56.54	\$9,651,331	\$10,191,033	\$10,760,990	\$11,362,903	\$11,998,563
EAST GWILLIMBURY	Pct					
Area (20%)	45.3	\$1,546,534	\$1,633,017	\$1,724,347	\$1,820,798	\$1,922,656
Assessed Value (20%)	48.7	\$1,662,610	\$1,755,583	\$1,853,768	\$1,957,458	\$2,066,962
Deployment (20%)	46.6	\$1,590,916	\$1,679,880	\$1,773,831	\$1,873,050	\$1,977,832
Service Demand (20%)	35.4	\$1,208,550	\$1,276,132	\$1,347,503	\$1,422,875	\$1,502,473
Population (20%)	41.3	\$1,409,975	\$1,488,821	\$1,572,087	\$1,660,021	\$1,752,885
TOTAL CONTRIBUTION	43.46	\$7,418,585	\$7,833,432	\$8,271,536	\$8,734,201	\$9,222,808

Figure 22: Cost Allocation Scenario #1

Scenario #2

Equal weighted (33%) measurement across assessed value, service demand, and population attributes.

Figure 23: Cost Allocation Scenario #2

SCENARIO #2		2024	2025	2026	2027	2028
Total Budget		\$17,069,916	\$18,024,465	\$19,032,526	\$20,097,104	\$21,221,371
GEORGINA	Pct					
Assessed Value (33.3%)	51.3	\$2,916,037	\$3,079,101	\$3,251,307	\$3,433,168	\$3,625,226
Service Demand (33.3%)	64.6	\$3,672,046	\$3,877,387	\$4,094,239	\$4,323,249	\$4,565,099
Population (33.3%)	58.7	\$3,336,674	\$3,523,260	\$3,720,307	\$3,928,401	\$4,148,163
TOTAL CONTRIBUTION	58.2	\$9,924,756	\$10,479,748	\$11,065,853	\$11,684,818	\$12,338,487
EAST GWILLIMBURY	Pct					
Assessed Value (33.3%)	48.7	\$2,768,245	\$2,923,046	\$3,086,524	\$3,259,167	\$3,441,491
Service Demand (33.3%)	35.4	\$2,012,236	\$2,124,760	\$2,243,592	\$2,369,087	\$2,501,618
Population (33.3%)	41.3	\$2,347,608	\$2,478,887	\$2,617,524	\$2,763,935	\$2,918,554
TOTAL CONTRIBUTION	41.8	\$7,128,090	\$7,526,692	\$7,947,640	\$8,392,189	\$8,861,663



Scenario #3

Weighted measurement across area and deployment (35%) but equal weight (10%) across assessed value, service demand, and population attributes.

SCENARIO #3		2024	2025	2026	2027	2028
Total Budget		\$17,069,916	\$18,024,465	\$19,032,526	\$20,097,104	\$21,221,371
GEORGINA	Pct					
Area (35%)	54.7	\$3,268,035	\$3,450,784	\$3,643,777	\$3,847,591	\$4,062,831
Assessed Value (10%)	51.3	\$875,687	\$924,655	\$976,369	\$1,030,981	\$1,088,656
Deployment (35%)	53.4	\$3,190,367	\$3,368,773	\$3,557,179	\$3,756,149	\$3,966,274
Service Demand (10%)	64.6	\$1,102,717	\$1,164,380	\$1,229,501	\$1,298,273	\$1,370,901
Population (10%)	58.7	\$1,002,004	\$1,058,036	\$1,117,209	\$1,179,700	\$1,245,694
TOTAL CONTRIBUTION	56.54	\$9,438,810	\$9,966,628	\$10,524,035	\$11,112,694	\$11,734,357
EAST GWILLIMBURY	Pct					
Area (35%)	45.3	\$2,706,435	\$2,857,779	\$3,017,607	\$3,186,396	\$3,364,648
Assessed Value (10%)	48.7	\$831,305	\$877,791	\$926,884	\$978,729	\$1,033,481
Deployment (35%)	46.6	\$2,784,103	\$2,939,790	\$3,104,205	\$3,277,838	\$3,461,206
Service Demand (10%)	35.4	\$604,275	\$638,066	\$673,751	\$711,437	\$751,237
Population (10%)	41.3	\$704,988	\$744,410	\$786,043	\$830,010	\$876,443
TOTAL CONTRIBUTION	43.46	\$7,631,106	\$8,057,837	\$8,508,491	\$8,984,410	\$9,487,014

Figure 24: Cost Allocation Scenario #3

Scenario #4

Weighted Measurement on Assessed Value (60%) and Population (40%).

Figure 25: Cost Allocation Scenario #4

		2024	2025	2026	2027	2028
Total Budget		\$17,069,916	\$18,024,465	\$19,032,526	\$20,097,104	\$21,221,371
GEORGINA	Pct					
Assessed Value (60%)	51.3	\$5,254,120	\$5,547,930	\$5,858,212	\$6,185,889	\$6,531,938
Population (40%)	58.7	\$4,008,016	\$4,232,144	\$4,468,837	\$4,718,800	\$4,982,778
TOTAL CONTRIBUTION	56.54	\$9,262,136	\$9,780,075	\$10,327,049	\$10,904,689	\$11,514,716
EAST GWILLIMBURY	Pct					
Assessed Value (60%)	48.7	\$4,987,829	\$5,266,749	\$5,561,304	\$5,872,374	\$6,200,885
Population (40%)	41.3	\$2,819,950	\$2,977,642	\$3,144,173	\$3,320,042	\$3,505,770
TOTAL CONTRIBUTION	43.46	\$7,807,780	\$8,244,390	\$8,705,477	\$9,192,415	\$9,706,655



Comparison of all scenarios

The next chart shows a comparison of the four different scenarios. A decision on which attributes should contribute to the determination of the formula as well as whether or not any weighting of the individual attributes should be incorporated once a final decision on consolidation is made. Cost allocation strategies are used to represent organizational differences. These differences may be in local value or priorities, work force disparities, community demographics and valuations, and/or geographical factors which are then translated differences to a representative dollar figure.

	2024	2025	2026	2027	2028
Total Budget	\$17,069,916	\$18,024,465	\$19,032,526	\$20,097,104	\$21,221,371
SCENARIO #1					
* Georgina	\$9,651,331	\$10,191,033	\$10,760,990	\$11,362,903	\$11,998,563
* East Gwillimbury	\$7,418,585	\$7,833,432	\$8,271,536	\$8,734,201	\$9,222,808
SCENARIO #2					
* Georgina	\$9,924,756	\$10,479,748	\$11,065,853	\$11,684,818	\$12,338,487
* East Gwillimbury	\$7,128,090	\$7,526,692	\$7,947,640	\$8,392,189	\$8,861,663
SCENARIO #3					
* Georgina	\$9,438,810	\$9,966,628	\$10,524,035	\$11,112,694	\$11,734,357
* East Gwillimbury	\$7,631,106	\$8,057,837	\$8,508,491	\$8,984,410	\$9,487,014
SCENARIO #4					
* Georgina	\$9,262,136	\$9,780,075	\$10,327,049	\$10,904,689	\$11,514,716
* East Gwillimbury	\$7,807,780	\$8,244,390	\$8,705,477	\$9,192,415	\$9,706,655

Figure 26: Cost Allocation Scenarios Summary



Sustainable Community Workforce

Organizational needs of a composite department

No organization will survive long-term without the successful use and support of its workforce. Especially in public safety where the staff on the front lines is the face of the organization, it is imperative that employees feel like they have purpose and value, are adequately trained and equipped and are well-informed on the direction of the organization. In addition, having organizational leadership focus on the why and what of an organization's mission while leaving the how, where, and when to the people responsible for its application can provide enormous benefit as employees adopt the standards accountability that they themselves have set forth.

Georgina and East Gwillimbury have similar organizational structures which means in a consolidated organization, overlap with job responsibilities will exist. Some consolidation efforts with a superficial view, might view this as an opportunity to save money by eliminating positions however what is often overlooked is position depth. Position depth is simply the ability to have more than one person able to perform a specific job function. The benefits of position depth are several:

- Relieves pressure to have a single individual with a significant amount of responsibility
- Allows individuals to be away from their jobs for a period of time without having to be concerned with how their job responsibilities will be accomplished while they are away.
- In leadership positions, provides opportunities for succession planning
- Increases personal motivations for people to aspire to higher positions when they can sample the additional responsibilities
- Encourages a team approach to solution development as more experience and perspectives can be evaluated
- Allows multiple functions to take place simultaneously as team members can be distributed reducing the workload on any one individual.

Poor communications, participation or management can take what appears to be a very viable situation and because of the personal impacts of change can delay or defeat the best of efforts. Understanding the impacts of change on people especially when aspects of their secure and stable environment are at risk can be minimized with good communication and involvement. No matter how logical a decision may appear, affected stakeholders will always look at the impact of the change on themselves. This can be hopefully just an initial reaction to proposed change but to some individuals it will be the only response they have and needs to be addressed.

The Towns of Georgina and East Gwillimbury utilize the composite fire services model with career administrative and operational components as well as volunteer/ paid-on-call response components that would be unchanged in a consolidation. Both municipalities' fire and emergency services consolidation requirements and needs analyses, support the maintenance of the composite fire service model.



From the perspective of the first two lines of defense, both towns have strong support for their fire prevention practices and public education programs. They use the same public materials and have the same organizational philosophies. Consolidating these two divisions will require minimal effort. Both towns have indicated that there is a need to increase their staffing in in fire prevention and education portfolios to continue to address the community risks within their communities.

From the perspective of the third line of defense, total call volume is high enough to warrant a degree of career staffing where the risk and call volume are highest. This will remain unchanged. However, lower population densities and associated low call volumes for large parts of the town areas mean career staffing is not justified especially if there is a reliable volunteer/ paid-on-call workforce, which there is in both communities. Summarily, a consolidated workforce would initially include career-staffed stations (1-4 Keswick, future Keswick South, 1-6 Sutton, and 2-8 Queensville) and volunteer/ paid-on-call stations (1-8 Pefferlaw, 2-4 Holland Landing, and 2-6 Mount Albert). Both organizations operate on identical work schedules with career firefighters working 168 hours over 28 day period. Volunteer/ paid-on-call firefighters are called as needed to respond to incidents to support the initial career staff response or to respond to other incidents. A Working Group should be formed to create a plan for transitioning to a consolidated composite response model.

Emergency Response

As discussed in the FMPs, both Georgina and East Gwillimbury are challenged to meet fire response standards set out in NFPA 1710 and 1720. With population growth forecasted to rise by up to 40% in the next 10 years, call volumes are expected to also increase substantially. The towns have both acknowledge that these response time delays have significant risk implications for communities unless staffing levels are reviewed to align with the growing demand for services. To meet this growing demand, both towns may need to invest in improving staffing levels through the addition of more fire suppression personnel, including both full time and paid-on-call/volunteer firefighters. This will improve time for response of the first arriving engine, ensure faster assembly of an effective response force, minimize the time spent alone by the first responding unit at a fire scene, and mitigate some of the health and safety implications for firefighters. Performance standard monitoring can assist with establishing trigger-points of when additional staffing is needed.

In East Gwillimbury, the current staffing model places a high reliance on paid-on-call firefighters to meet service needs. Currently, the Town has one career station. This will have to be continually monitored for sustainability over the long term.

In Georgina, the Town relies on the two career station with a depth of response from volunteers to meet service requirements, along with a fully volunteer station.

The Towns currently have different staffing models that need to be taken into consideration in the event of consolidation.



Administration

Initial analysis and discussions with both Towns indicated that current administrative staffing levels in both towns is insufficient to manage the existing needs and a consolidated department.

The exception to this is that some of the business support roles, specifically in the area of HR, have indicated that they will require additional resources to assist the consolidated department in managing the staffing needs of the employees and to pursue the harmonization of wages, policies, and procedures. That being said, however, it was also acknowledged that the consolidation of fire services may provide quantitative benefits such as economies of scale during activities such as recruitment.

The primary workforce concern then for a consolidation is not whether the consolidation creates an opportunity for reallocation of the workforce but rather how to combine the similar workforce elements between the two organizations. While the two organizations both have composite makeups, the proportion of volunteer/paid-on-call firefighters to career staff and associated values are different; in Georgina they are approximately half the total staff, in East Gwillimbury they are a majority. Since the staffing models are different which means response models are different, a consensus of the models must take place.

Leadership Team

One of the early questions asked in a consolidation is who will be fire chief of the new organization. A joint process conducted by the towns would need to take place. It is also possible the towns could choose someone other than one of the existing chiefs, possibly from outside both organizations to take the new organization into its new direction. Should the two departments merge, there will be a need for a strong leadership team for a new consolidated composite department. The leadership team will consist of a fire chief, supported by deputy chiefs, as required.

Labour Agreements

Both organizations' operational career labour forces have collective bargaining agreements. This report will not go into the detail of what needs to transpire to accommodate both collective bargaining agreements however, as part of the consolidation one collective agreement will need to be developed. The ideal situation would be an agreement that the two unions and the two towns can agree upon. Should this fall short, a dispute resolution process can be utilized.

Some elements that would require reconciliation between the two associations are:

- Different employee classification approaches to non-career staff
- Wage and benefit differences including wages and time-off
- Retirement benefit differences
- Command structure and authority

Currently, Georgina and East Gwillimbury do not have formal associations within their volunteer/ paid-on-call ranks. Collaboration and concessions will be required between all parties in order to transition to an effective consolidated composite department.



Employee & On-Call Resources Work Environment

Both organizations operate on identical work schedules with career firefighters working an average 42 hours per week on 24 hour shifts. Volunteer/ paid-on-call firefighters are called as needed to respond to incidents in their response areas as well as complement career staff response to areas where career firefighters are first to arrive on a scene. Both towns operate similarly. A consolidation though will put the workforces into a single organization and require either adopting one of the existing organization's practices or a compromise of both. This also allows both organizations' staffs, now as a single organization, to be participants in the other's community.

Health & Wellness

Both organizations value the health and wellness of their staffs and actively participate in the evolving fire service organizational priority of well-being. A consolidated organization will continue to make physical and mental health and wellness of its staff their priority. Initially, as change takes place, it should be expected that there will be stressors encountered as members navigate the new environment. The consolidation of the organizations will provide a depth of resources and experience that allows staff to grow as well as share burdens. Employee assistance programs exist in both municipalities to deal with any transitional issues. Fitness areas and equipment are provided as well.

Human Resources Support

Moving from two organizations to one under one employer will mean a significant and immediate increase in employees. Both organizations each have approximately one hundred employees. This will require additional human resources staff for the "one employer" organization, as the workload for the human resource division for fire services will double. Additional resources will be required for the initial consolidated department implementation in order to manage the staffing needs of the employees and to pursue the harmonization of wages, policies, and procedures.

Both a Society of Human Resource Managers 2017 report⁵ and a Bloomberg Law 2018 HR report identified an average of two HR employees per one hundred employees. While career employees typically occupy more HR time, it should be expected that the HR staff of the employing organization would need to increase by one or two employees. These additional costs would become part of the cost allocation considerations when financing formulas are considered.



⁵ <u>https://www.shrm.org/hr-today/trends-and-forecasting/research-and-surveys/Documents/2017-Human-Capital-Benchmarking.pdf</u>

Recruitment & Retention


In meeting the challenges of the three lines of defence, both Georgina and East Gwillimbury need to examine the recruitment and retention of staff that would be available and ready to meet the standards, guidelines, and expectations of their respective community response and targets as identified in the Fire Master Plans.

Redefining "Operational" Staffing

Operations staff in a traditional fire department focus primarily on fire suppression and strategy and tactics training. Modern, innovative fire service organizations use the community's risk and the identified needs to drive the programs and services delivered. The operational staff of the modern organization is accountable to their community both in suppression readiness and the ability to mitigate community-specific risk.

Qualifications

Operational firefighters and company officers work together to deploy services to the community. Within the modern and innovative fire service organization, the staff qualifications establish a baseline for training and education. The Office of the Fire Marshal published, on July 1, 2022, the *Mandatory Certification Information Package for Ontario Fire Services*. The document provides a baseline for firefighter training that generally focuses on traditional emergency operations activities.





In a modern, innovative fire service organization, however, there are qualification that exceed the mandates by the Office of the Fire Marshal. The following are those qualifications:

NFPA 1035 Standard on Fire and Life Safety Educator, Public Information Officer, Youth Firesetter Intervention Specialist, and Youth Firesetter Program Manager Professional Qualifications: Within the first two years, a firefighter should complete the qualifications and achieve the knowledge base consistent with NFPA 1035. Operational firefighters in the innovative and modern fire service organization have a life safety education opportunity in every interaction with community members. Capitalizing on these opportunities with training firefighters fosters positive outcomes in the community.

Vision 20/20 Community Risk Reduction Modules: The Vision 20/20 Project is hosted by the Institution of Fire Engineers (IFE) – USA Branch (IFE-USA) and is a 501(c) (3) non-profit global organization. Vision 20/20 offers a six-module, free self-study course that covers in-home injury prevention, communications, burn prevention, and more. All firefighters must understand community risk reduction to complement the department's activities.

Blue Card Command: Although firefighters typically don't assume incident command roles, there is value in front-line operational staff being trained in incident command topics. All firefighters should take the introductory modules of Blue Card and participate in continuing education through simulation training.

Emergency Medical Technician: Firefighters in modern, innovative organizations respond to all types of emergencies. Training to the EMT-Basic level achieves baseline knowledge required for all operational staff.

Company Officer Qualifications

In addition to the firefighter qualifications listed, there are officer-specific qualifications required by the modern and innovative fire service organization.

NFPA 1031 Standard for Professional Qualifications for Fire Inspector and Plan Examiner: Within the first two years, an officer should complete the qualifications and achieve the knowledge base consistent with NFPA 1031. Operational officers in the innovative and modern fire service organization have a fire code education and enforcement opportunity during community interactions.

Blue Card Command: Company officers should maintain the requirements for the Blue Card Command training program. The program requires self-study, classroom, and scenario-based training. Maintaining Blue Card will provide consistency in incident command across the combined fire service communities.

Emergency Medical Technician (Paramedic Preferred): Officers in modern, innovative organizations respond and support firefighters at all types of emergencies. Training to the EMT-Paramedic level achieves what has become an industry standard across the fire service.

Bachelor's degree from an Accredited Institution: Higher education degrees do necessarily make firefighters better firefighters. However, a bachelor's degree (or higher) instills certain characteristics required for supervisory personnel in a modern and innovative fire service organization. Reading, writing, critical thinking, analytics, accountability, and dedication are all tested elements of a high-education degree and align with the needs of the organization.



Credentialing

The Commission on Professional Credentialing (CPC) through the Center for Public Safety Excellence (CPSE) offers peer-reviewed professional credentialing model that support continuous personal improvement. The model offers six designations that covers fire service professionals. The following are the six designations:

- Chief Fire Officer CFO
- Chief EMS Officer CEMSO
- Chief Training Officer CTO
- Fire Officer FO
- Public Information Officer PIO

Of the six, only the Chief Fire Officer designation requires the applicate to have a "chief" status. The other five designations are available fire service professionals. The one designation that provides exceptional value to the operational staff in a modern and innovated fire service organization is "Fire Officer." FO is available to all junior officers, company officers, and those individuals who service as acting officers.

Submitting to the credentialing process requires the candidate to create a professional portfolio that the candidate self-assesses on a collection of professional competencies. The competencies measure elements consistent with the knowledge base of the modern fire service. Additionally, the candidate sets professional goals and addresses alignment with firefighter safety initiatives.

The Fire Officer professional competencies are:

- Human Resources Management & Employee Engagement
- Health and Safety
- Community Engagement
- Training, Education, and Instructional Design
- Risk Assessment, Resource Deployment, ICS/IMS, IAP
- Department Administration
- Administration of Incident Reporting
- Codes, Inspections, and Pre-Planning
- Origin and Cause Investigations
- EMS Systems, State and Local Protocols, Infection Control
- Emergency Communications

Once the portfolio is completed, the candidate submits the package to the Commission on Professional Credentialing, who assigns a peer-review team. The peer review team conducts a portfolio review and interview then reports their findings to the CPC.

The credentialing process should be embedded in the modern and innovative fire service organization. From an operational staffing standpoint, the Fire Officer credential offers an excellent opportunity for the company officer and acting officer to develop a professional improvement plan. This approach is outside traditional staff development measures and embraces modernization and innovation.



Modern and Composite Service Delivery

Prioritized Community Service

Even the simplest community risk assessment will inform and prioritize community service delivery. Using a risk assessment to service deployment decision-making is a critical piece to transforming a fire service organization's model from traditional to modern and innovative. Building a simple risk assessment into a comprehensive decision-making tool is not an easy task, however, incremental improvements using available data is a great method for success in optimizing the capabilities of the workforce.

Operations Response Capabilities

A modern, innovative operational workforce is highly trained and capable of mitigating a wide range of community risks. Some community risks evolve into emergencies which need an emergent response by specially trained personnel. These emergent risks, however, may benefit from early intervention.

Firefighters and emergency responders in the modern emergency services organization not only respond to emergencies but respond to identified community risks. Using a comprehensive community risk assessment, operational personnel can prioritize emergency response but also work within the whole-community prevention arena.

The organization should embrace modern and innovative best practices to establish response and prevention performance efficiencies. First, the combined organization should implement a triaged and tiered response procedure in the emergency communications center. The center can process calls for service, assign priority, and assign the most appropriate resource within established timeframes. Integrating automation, vehicle location technologies, and the emergency communication center can calculate response times and assign the most appropriate resource.

Operations personnel should always be available for high-priority emergency response. However, using technology and policy, those operations personnel can be more efficiently used for community service. Considering the measured workload of the operations staff, the fire service organization should determine the level of community risk reduction activities expected from each operational resource.

Considering the time for apparatus checks and maintenance, training, report writing, meals, and rest combined with the total commitment time for emergency response, the department leaders can establish expectations. If the department's expectations for Unit X are four combined hours of inspections, education, and public engagement daily, the department should continuously monitor the unexpected workload fluctuations and manage expectations.

The operations staff's primary responsibility is emergency response. However, there is a significant opportunity for complementing community risk reduction efforts with operations personnel. Managing expectations for the additional workload is important, as is capitalizing on technology application and policy change.



Education Capacities

It's the responsibility of the entire workforce to expand and optimize all three lines of defense. Education is an important element of decreasing emergency response and improving community outcomes. The key to successful education is determining the community risks that are best intervened through strategic learning. A comprehensive risk assessment will contribute to improved performance in this line of defense.

Considering the communities and neighborhoods in the area of responsibility, the department should define risk-based engagement topics for education. Internal and external data sources provide insight into community risk, and the data's interpretation exposes the foci for engagement. As an example, the City of Charlottesville in Virginia analyzed its nineteen neighborhoods. Each neighborhood community had some similarities but showed differences in many risk factors. Some neighborhoods showed a high prevalence of structure fire risk, whereas others showed an increased risk of cardiovascular disease, pedestrian accidents, and ground-level falls.

Not all education is fire safety education. Not all communities have a fire problem. Data-driven risk assessments guide community risk reduction activities to provide the right content, in the right location, for the right audience. In Georgina and East Gwillimbury, community risk reduction practitioners should use risk assessment to create canned educational material for specific communities or populations. Company officers and department educators can use the canned material to guide the conversations and outreach.

Capitalizing on technology, the department can use mapping applications to show the engagement topics and links to available materials based on the location of the educator. Cloud-based file storage and web links are powerful tools when deploying information to people outside of a typical office environment. With today's mobile technology, there are few limitations on deploying practical innovations.

Since nearly all of the department members carry a smartphone in their pockets and mobile devices are in frontline apparatus, there is an opportunity to increase efficiency. Using tools such as ArcGIS Survey123 or ArcGIS FieldMaps, field data collection is easier than ever and both fire and emergency departments have been successfully using this technology. Department personnel should easily collect demographic and attendance information during education events and engagements. The collected information and location of the submission will drive future decision-making and can help expose the outcomes of risk-reduction activities in the community.

Prevention Capabilities

When all company officers complete the NFPA 1031 Standard for Professional Qualifications for Fire Inspector and Plan Examiner training, the capabilities for prevention are optimized. Combining the efforts of dedicated prevention staff in the combined organization with operations staff supplementing their efforts, the department can capture improved outcomes.

Operations staff conducting prevention inspections can also achieve economies of scale by combining activities into one visit. Inspections are great opportunities for strategy and tactics discussion, business engagement, and pre-incident planning. Additionally, as mentioned previously, department members can collect inspection, pre-planning, and business



engagement information on mobile devices using mobile technology solutions. The real-time data collection will decrease the administrative workload when they return from the stations.

Dedicated prevention staff should align their inspection activities with a community risk assessment. Again, a good risk assessment can drive efficiency and decrease workload. Fire safety inspections should be prioritized and scheduled based on the risk. Inspections in facilities where visitors sleep, areas of childcare, and housing for the elderly may be of higher priority than off-season retail establishments or non-hazardous storage buildings.

Climate and seasons can affect prevention priorities. In the month preceding the first freeze, the prevention staff should (directly or indirectly) engage with facilities with dry sprinkler systems. A phone call, email, or postcard can remind the maintenance staff to express the collected water in low-point drains, thus reducing the number of alarm activations because of frozen pipes. Furthermore, December each year brings increased stock to retailers, which may block exits and increase fire potential. The increased inspector presence can remind store managers to keep their areas safe for patrons and employees.

Service Delivery Efficiencies Through Partnership

There are common side effects of adopting the models of community risk reduction. The actions of a modern and innovative fire service organization using risk assessments and data will improve efficiency and decreases workload. Additionally, community risk reduction identifies potential strategic partnerships.

Matching community response and partnership is a vital part of the modern and innovative fire service organization. Viewing the whole community through the lens of risk-based service delivery, fire service leaders see the opportunities in partnering with organizations more suited to match the needs of individuals. Understanding that incident prevention and recovery-focused community response generate the greatest opportunities for improved outcomes. Modern, innovative fire service organizations understand the department's and community's priorities and best matches them to program and service delivery.

Strategic partnerships in the fire service are those collaborations with third-party service providers that eliminate duplication of efforts. When fire service personnel identify a service provider working in the same space, there is likely an opportunity for a strategic partnership. Considering the three lines of defense, education is generally the most impacted by the partnership. School teachers, church volunteers, meal service organizations, and more can be a complementary addition to deliver consistent messaging and material. Using risk assessments, the modern and innovative fire service organization can provide insight to the strategic partners and improve their service delivery too.

The University of Virginia Health System is a great example. In 2020, the Charlottesville Fire Department engaged the large health system and provided risk assessment insight. As a result, the health system changed its approach to community health and used the fire department's risk assessment to guide its service delivery. The partnership served as a catalyst for improved health outcomes, decreases in emergency response in specific communities, and increases in community workload efficiency.

As a result, the partnership eliminated service duplication. Now, community health workers from the health system are engaging community members on fire safety topics, checking smoke



alarms, requesting smoke alarms and CO alarm assistance, and increasing the awareness of healthy habits in neighborhoods of specific risk. The reach of Charlottsville's educational line of defense is extended through partnership and, in turn, decreases the department's workload.



Data Collection, Visualization, and Utilization

Data collection, visualization, and utilization in the modern, innovative fire service organization is the foundation for progress and sustainability. The data and resulting analytics drive decisionmaking throughout a progressive organization. Performance data analytics reaches far beyond simple response times and can encompass unit commitment, quantitative incident weighting, and more. Data drive decision-making, and the robust use of data through storytelling exposes outcomes that change the hearts and minds of policymakers.

However, the decisions and stories are only as good as the data and resulting analytics. Weak analytics or self-guided interpretation can result in negative outcomes and unsustainable progress. Poorly managed data collection and records management quickly results in misinformation. Knowing the organization's data is insufficient or inaccurate and moving forward is just bad practice.

The Towns of Georgina and East Gwillimbury should continue the data collection and management to ensure visualization, and utilization is on point. The policy and continuous staff training will drive clean and complete data collection and retention. Furthermore, modern fire service organizations use quality assurance and management practices to monitor information. For Georgina and East Gwillimbury's consolidated organization, ensuring the quality assurance and data consistency is an appropriate first step.

Currently, Georgina and East Gwillimbury utilize FireHouse software for maintaining their records. In 2024, a new RMS system will be implemented in both municipalities to replace the current system which is the end-of-life. This is an added advantage in the event of the departments" consolidation. Collecting standardized records across the two communities allows for an environment where community and response data can be compared. The common RMS must be supported and up-to-date. Fire service leaders must monitor and plan for a system's end of life and avoid working in systems that no longer support updates and innovations.

A reliable and efficient RMS should act as a hub and spokes system. Fire inspections, community engagements, fleet management, incident responses, and supplies should all be integrated and related. Daily apparatus checks should inform the fleet manager. Incident reports should inform the logistics officer. Incident response reports should inform fire prevention activities.

Technology for Improved Community Outcomes

Mobile Data Collection

In a modern and innovative fire service organization, the information collection and management process should leverage data from mobile devices. Field data collection is a standard in many industries; however, the fire service has historically lagged behind technology. With nearly every member carrying a smartphone in their pocket, the opportunities are endless. Additionally, utilizing mobile devices in frontline apparatus provides a similar opportunity. Both Georgina and East Gwillimbury currently using mobile devices for this exact purpose.



Since nearly all innovative RMS/software solutions offer cloud-based platforms, integrating smartphones is easier than ever. Staff should be able to use municipal devices to collect and report information. However, they should have the option to use their personal device to do the same. Apparatus checks, pre-incident planning, inspections, and public engagement information are great opportunities for personal devices. Introducing QR codes to provide immediate access to information can be a game changer in a fire hall.

Community Data Collection and Crowd Sourcing

Using the community connect process, placing QR codes on apparatus and literature can improve field data collection. These practices lead to improvement in data collection and decision-making. To take a step further, it is vital to show the outputs of data collection. Providing public-facing dashboards, reports, and interactive tools can increase buy-in by the community and the workforce alike. Both Georgina and East Gwillimbury are using QR codes for various applications.

Software companies, such as First Due, provide tools for community members to interact with their fire service organization. Their community connection tool allows family members to provide care details, business owners to provide after-hours contact information, and more. Gathering information from outside of the organization is important because workforce data collectors are not everywhere.

Outside of the RMS environment, there are times to collect "one-off" data. In the instances of natural disasters and civil unrest, creating and deploying a mobile data collection tool can yield amazing results. ESRI, a global GIS company, offers a host of data products. Using ArcGIS Survey123, the fire service organization can spin up a simple form that collects point data, images, and user-generated information to identify downed trees, closed roads, groups of people, and more. ArcGIS Survey123 is a great tool for both public and workforce collection. Both Georgina and East Gwillimbury have been successfully using this technology.

ArcGIS Field Maps is a tool that can be used to update existing information. For example, if the public used ArcGIS Survey123 to identify the location of a damaged fire department connection, a fire service member can use ArcGIS Field Maps to verify and update the location, condition, or status of the device.

As discussed early in the report, fostering community partnerships increases the reach of the fire service organization and improves outcomes. Innovative fire service organizations should implement measures to collect partner activity and progress information to improve communication with the partnering organizations. Community connections through the RMS, available tools through GIS or other innovative approaches can be used.



Summary Consolidated Fire Service vs Modernized Standalone Departments

As the fire service continues to evolve in response to changes in the community both culturally and demographically, human nature will always require public safety. Change is now one of the few things that is constant. A modernized fire department must get comfortable with the thought that cultural expectations and community adaptation will be a regular part of good strategic thinking. As a result, evaluations like these may be more frequent and talked about more than just occasionally.

As local governments continue to research the best ways of keeping costs low while maintaining levels of service, potential economies of scale and the reduction of duplication will be inviting. However, community expectations will carry weight as measurable costs and efficiencies may not be sufficient against intangibles such as control, tailored community services, and community character. These are also factors elected officials must weigh.

A 21st century fire department modernization effort is not only about determining measurable economics but also the character of the organization. The larger an organization gets through consolidation, the more competing priorities from member communities can create complexity.

Both Georgina and East Gwillimbury are poised to grow significantly over the next few decades, East Gwillimbury a bit more than Georgina. Both fire service organizations recognize the character of their communities are changing and wonder whether a consolidation would make them better prepared for the anticipated growth.

There are pros and cons to both standalone organizations and a consolidated one for Georgina and East Gwillimbury. The pros and cons of standalone versus consolidated oppose each other.

Below is a comparison chart of the three options, comparing them from various perspectives. Since this is a strategic-level report, the three strategies are representations of long-term conditions that reflect the quality of the service long-term. They do not include change management issues that may create a few temporary challenges that are expected to disappear once the change is complete.



Page | 94

	Standalone Department		Standalone Department with Shared Services		Consolidated Department	
	Pros	Cons	Pros	Cons	Pros	Cons
Governance	Local authority and control stays with local town	Services may appear duplicate Continuation of any existing (e.g. funding, policies, etc.) issues (if any) will continue.	Local authority and control stays with local town	Complexity to some approval processes, such as procurement, etc. Greater coordination and mutual considerations required	Efficiency and consistency in decision making as it affects larger area	More difficult for unique approaches to each community's needs Must address community priority differences Loss of local identify Implementation complexity Multiple reporting channels
Management	Smaller departments usually result in better understanding of staff needs and closer working relationships between leadership and staff	Each fire and emergency service has its own leadership team. Risk of management overload, limited strategic resources, lack of functional depth and specialization for management functions.	Smaller departments usually result in better understanding of staff needs and closer working relationships between leadership and staff Sharing of best practices	Complexity is added to decision-making over services that are shared Necessitates a strong working relationship between each town's leadership Greater coordination and mutual considerations required	Potential functional duplication can be transitioned to depth Potential managerial effectiveness increases Greater potential for streamlining job responsibilities	Larger organizational hierarchy Potential larger workload for management team Competing demands for service and priority make it challenging to find an optimal allocation of time across the priorities of both municipalities



Administration & Planning	Strategic activities focus solely on the needs, expectations and aspirations of the local community	Limited inter-municipal cooperation required for strategic activities (development of a master fire plan, community risk assessment etc.)	Sharing of best practices Alignment of processes between two communities	Complexity of the initial implementation Constant communication and collaboration to prevent disputes Greater coordination and mutual considerations required	Focused effort to optimizing municipal initiatives such as developing strategic and operational plans Common activities such as Key Performance Indicators analysis and reporting, development of continuous improvement programs etc. Consistent data collection	Technology challenges of shared collaboration platforms between the municipalities Ongoing complexity to determine strategic goals, objectives, and service levels
Capital Assets	Sole ownership of assets	Greater asset expense for acquisition and lifecycle maintenance	Shared assets can reduce expenses	Greater coordination and mutual considerations required	Capital can be shared Potential lower capital requirements Potential for asset optimization Greater potential for capital projects to meet the needs of a modernize fire service	Assets may need to be negotiated Since assets will be funded by both organizations, there is potential for a debate on municipal needs The ability to demonstrate the need of one area or another Equalization of assets



Page | 96

Finances	Complete decision- making authority over expenditures Local taxpayers see a direct benefit to their investment	May not be able to take advantage of economies of scale Lower financial resources	Complete decision- making authority while being able to share some expenses	More complexity to financial decision- making and prioritization Greater coordination and mutual considerations required	Some purchasing economies of scale Reduce need for future organizational depth by combining resources Increased depth of operation The capital and operating cost of services can potentially be reduced A larger department creates opportunities to pursue larger scale partnerships and collaboration	Complexity to financial allocations Potential mismatch over funding priorities Complexity to financial allocations Potential mismatch over funding priorities Conflict potential over the earlier allocations of operating or capital reserves Potential disparity in benefits programs for employees coming from the non-primary employer.
----------	---	--	---	---	---	---



Operations	Local community establishes performance standards and priorities Staff are serving their local community and have greater commitments and knowledge of risks Each department continues to operate as a separate municipal department with its own policies and procedures and municipal reporting structure	Cannot meet some performance standards due to organizational size Continued limited initial capacity to respond to large scale or simultaneous incidents	May be able to improve services and performance standards through cooperative agreements Financial impact of fire services is marginally lower Each department continues to operate as a separate municipal department with its own policies and procedures and municipal reporting structure	Some initial expenditures may be required for standardization Greater coordination and mutual considerations required	Higher performance standards potential Member towns gain access to other town's strengths Improved service delivery due to access to a larger pool of resources Broader consistency in training and performance standards	Requirement to agree on minimum attendance requirements and minimum training standards for all staff across the consolidated department Harmonization of processes, procedures and equipment will be required Difference of levels of career staff Harmonization of volunteer/ paid-on- call structure
Education and Fire Prevention	Customized programs to local needs	No economies of scale purchasing and lack of depth	Economies of scale on material purchases Depth or support from counterparts or peers of neighbouring municipality Best practices sharing Greater opportunities for partnerships	Greater coordination and mutual considerations required	Economies of scale on material purchases Depth or support from counterparts or peers Enhanced expertise in specialized areas (i.e. investigations)	Harmonization of processes, procedures and equipment will be required Implementation complexity Workspace capacity, facility needs to accommodate consolidated workforce



Training	Annual training plan to meet local needs Smaller service allows to readily identify individual needs	Limited resources Limited training facilities	Annual training plan to meet local needs Smaller service allows to readily identify individual needs Adoption of best practices Potential for enhanced resources Potential for sharing costs Potential for a shared training facility	Greater coordination and mutual considerations required	Enhanced capacity Consistent training programs Ability to strategically plan and develop future programs and resources	Lack of autonomy – annual training plan is more generic Quality assurance needs increase Transitional interim training complexity (i.e. SCBA, various equipment) Harmonization of recruitment and training approach for paid-on- call/volunteers
----------	---	--	---	--	--	---





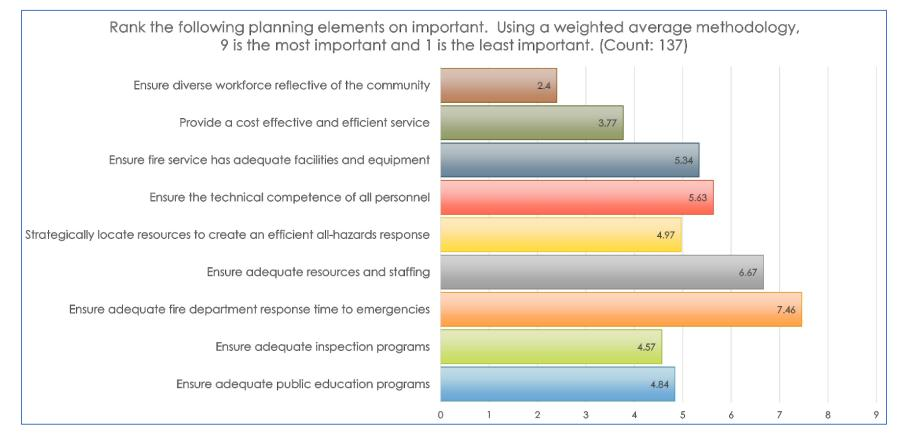
One employer corporate services Support (HR, Finance, IT, Procurement, etc.)				Centralizing support functions creates consistency of practice and efficiency of scale Collaborative opportunity to create a comprehensive records management system, with more empirical data, to support evidence based decision making	Relies on shared functions from the primary employer Will require additional capacity for all Corporate Support Services of the primary employer to manage the needs of a larger fire department
--	--	--	--	--	--



Community Survey Results

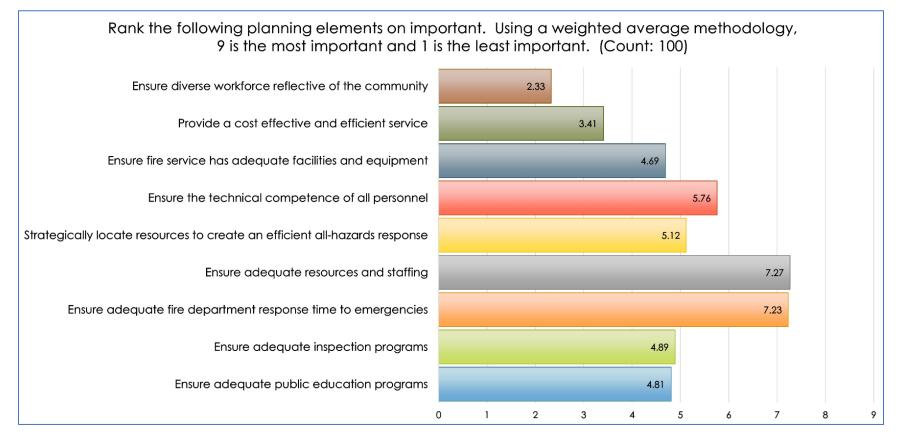
For the purposes of seeking further public input in a convenient manner, an online survey was prepared and released in advance of the public information meetings. The survey remained open until the end of July and resulted in 100 responses for EG and 137 responses for Georgina being collected.

The survey results for Georgina are reflected in the chart below:





The survey results for East Gwillimbury are reflected in the chart below:



Appendices

Appendix 1 - Definitions and Abbreviations

1 Georgina Town of Georgina 2 East Gwillimbury Town of East Gwillimbury 3 ESCI Emergency Services Consulting International	
3 ESCI Emergency Services Consulting International	
4 GRFS Georgina Fire and Rescue Services	
5 ECSS Emergency and Community Safety Services	
6 CAFC Canadian Association of Fire Chiefs	
7 IAFC International Association of Fire Chiefs	
8 FMP Fire Master Plan	
9 OFMEM Office of the Fire Marshal and Emergency Mana	gement
10 CRA Community Risk Assessment	
11 NRA Neighborhood Risk Assessment	
12 CRR Community Risk Reduction	
13 NFPA National Fire Protection Association	
14 CFAI Commission of Fire Accreditation International	
15 EDI Equity, Diversity And Inclusion	
16 FUS Fire Underwriters Survey	
17 KPI Key Performance Indicators	
18 OAFC Ontario Association of Fire Chiefs	
19 ERF Effective Response Force	
20 SOG Standard Operating Guideline	
21 EMCPA Emergency Management and Civil Protection Ac	t
22 HIRA Hazard Identification and Risk Assessment	
23 CEMC Community Emergency Management Coordinate	or
24 MOU Memorandum of Understanding	
25 JCC Joint Coordinating Committee	
26 CAO Chief Administrative Officer	
27 ETC Employer Town Council	
28 NETC Non-Employer Town Council	
29 FPPA Fire Protection and Prevention Act	
30 EMT Emergency Medical Technician	
31 CPC Commission on Professional Credentialing	
32 CPSE Center for Public Safety Excellence	
33 CFO Chief Fire Officer	
34 CEMSO Chief EMS Officer	
35 CTO Chief Training Officer	
36 FO Fire Officer	
37 PIO Public Information Officer	
38 QR codes Quick Response Code	
39 CO Carbon Monoxide	
40 RMS Records Management System	
41 GIS Geographic Information System	



42	ICS	Incident Command System		
43	IMS	Incident Management System		
44	IAP	Incident Action Plan		
45	ACFR	Annual Comprehensive Financial Reports		
46	GF	General Fund		
47	CIP	Capital Improvement Program		
48	FY	Fiscal Year		
49	GCA	Georgina Collective Agreement		
50	EGCA	East Gwillimbury Collective Agreement		

Appendix 2 - Table of Figures

Figure 1: Projected Georgina Population/Employment Growth	8
Figure 2: Projected East Gwillimbury Population/Employment Growth	9
Figure 3: Combined Population Projections	9
Figure 4: Three Lines of Defense	24
Figure 5: Combined Fire Stations Map	44
Figure 6: Criteria Utilized to Determine Fire Station Condition	54
Figure 7: Criteria & Method for Determining Apparatus Replacement	60
Figure 8: Apparatus Inventory	61
Figure 9: Fire Station Coverage w/New Georgina Stations	63
Figure 10: Georgina Fire Department Budget and Finance Overview, FY 2022	66
Figure 11: GFRS Expenses, FY 2018 - FY 2021 Actuals	67
Figure 12: GFRS Expense by Major Category, FY 2018-2021 Actuals	68
Figure 13: ECSS Budget and Finance Overview	69
Figure 14: ECSS, FY 2018-FY 2021 Actuals	70
Figure 15: ECSS Expense by Category, FY 2018-2021 Actuals	71
Figure 16: Consolidated Projected Expenses, FY23 - FY27	73
Figure 17: Association Agreement Wage Analysis	74
Figure 18: Cost Allocation Summary	75
Figure 19: Weighted Cost Allocation Summary	75
Figure 20: Cost Allocation w/Equal Weight Distribution	75
Figure 21: Cost Allocation w/Weighted Attribute	
Figure 22: Cost Allocation Scenario #1	77
Figure 23: Cost Allocation Scenario #2	77
Figure 24: Cost Allocation Scenario #3	
Figure 25: Cost Allocation Scenario #4	78
Figure 26: Cost Allocation Scenarios Summary	79
Figure 27: Cost Allocation by Area	105
Figure 28: Cost Allocation By Assessed Value	106
Figure 29: Cost Allocation by Engines/Staff (Example)	107
Figure 30: Cost Allocation by Service Demand	
Figure 31: Cost Allocation by Population	109



Appendix 3 - Cost Allocation Methodologies

What follows is a listing of system variables that can be used (singularly or in combination) to allocate cost between allied communities. Each option is summarized by the concept, its advantages and disadvantages, and other factors that should be considered. Regardless of the option(s) chosen to share the cost of community service, the resulting intergovernmental agreement needs to address the issues of full cost versus marginal cost and should be clear about the inclusion of administrative or overhead cost. In addition, agreements often must reconcile the exchange of in-kind services between the participating agencies.

ESCI has provided this set of cost allocation factors and service delivery options to provide the towns with an accurate and diverse view of a range of allocation possibilities. In addition to this analysis, ESCI has provided a cost-modeling tool that will allow the study participants to build scenarios and assumptions into the model for service options. This modeling tool will allow the changing and weighting of staffing and financial projections as well as a variety of budget and cost assumptions.

The following cost allocation strategies can be adopted in whole or in part to determine appropriate and fair costs to both towns.

Area

The cost of emergency service can be apportioned based on the geographic area served relative to the whole. For instance, the jurisdictional boundaries of the two towns represent approximately 525 square kilometers. The following figure displays the services area in square kilometers and the percentage for each jurisdiction.

Cost Allocation by Service Area Jurisdiction	Service Area in Square Kilometers	Percentage of Total
Georgina	287	54.7%
East Gwillimbury	238	45.3%
Total	525	100.00%

Figure 27: Cost Allocation by Area

Apportionment founded on service area alone may work best in areas that are geographically and developmentally homogeneous.

<u>PRO:</u> Service area is easily calculable from a variety of sources. Size of service area generally remains constant with few, if any, changes.

CON: Service area does not necessarily equate to greater risk or to greater workload.

<u>CONSIDER</u>: Service area may be combined with other variables (such as assessed value and number of emergencies) to express a compound variable (such as assessed value per square kilometer and emergencies per square kilometer).

Assessed Value

The assessed value (AV) of agencies is established by the Municipal Property Assessment Corporation under laws of the province. Usually, higher-valued structures and complexes carry



a greater risk to the community from loss by fire. Consequently, assessed value also tends to approximate the property at risk within an area. Fire and emergency departments are charged with being sufficiently prepared to prevent property loss by fire. Therefore, the cost of fire protection may be apportioned relative to the assessed value of the allied jurisdictions. Typically, AV is used to apportion cost of shared service by applying the percentage of each partner's AV to the whole. The following figure illustrates the allocation of cost by the assessed value of Georgina and East Gwillimbury.

Cost Allocation by Assessed Value	Assessed Value	Percentage of Total
Georgina	\$9,479,199,259	51.3%
East Gwillimbury	\$8,977,280,217	48.7%
Total	\$18,456,479,476	100.00%

Figure 28: Cost Allocation By Assessed Value

<u>PRO:</u> AV is updated regularly, helping to assure that adjustments for changes relative to new construction, annexation, and inflation are included. Because a third party (the assessor) establishes AV in accordance with provincial law, it is generally viewed as an impartial and fair measurement for cost apportionment. Fire and emergency services is typically considered a property-related service, thus, apportionment tied directly to property value has merit.

<u>CON</u>: AV may not reflect the property risk associated with certain exempt property, such as schools, universities, government facilities, churches, and institutions. AV may not always represent the life risk of certain properties, such as nursing homes or places of assembly, which might dictate more significant use of resources. In addition, some large facilities may seek economic development incentives through AV exemptions or reductions. Adjustments may need to be made to AV if such large tracts of exempt property in one jurisdiction cause an imbalance in the calculation. Last, AV typically includes the value of land, which is not usually at risk of loss by fire.

<u>CONSIDER</u>: Discounted AV depending on the class of property (commercial or residential), which may skew the overall proportion of those properties compared to risk. As an additional consideration, assessors usually establish the AV in accord with the property tax cycle, which can lag somewhat behind the budget cycle.

Deployment

The cost for service is based on the cost of meeting specific operational goals. Deployment goals may be tied to the physical location of fire stations, equipment, and personnel (strategic deployment) or by stating the desired outcome of deployment (standards of cover). A strategic goal could specify the location of two stations, two engines, and four on-duty firefighters (process). A standard of cover might state the desired outcome as four crews and 15 emergency workers on the scene of all structure fire emergencies within eight minutes 90 percent of the time (outcome). While both strategic and outcome goals can be used effectively



to assist in allocating cost, ESCI views outcome goals to be more dynamically linked to the quality of service and therefore preferable to strategic goals. This alternative is highly variable due to the independent desires of each community in regard to outcome goals.

A weighted scoring system uses a critical task analysis. This type of scoring system for each agency allows the ranking of each area based on the assigned risk as well as the apparatus, manpower, and Needed Fire Flow (NFF).

The following figures illustrate the allocation of cost by the number of resources deployed to serve each jurisdiction, including staff and frontline apparatus and assigned full-time operational personnel.

Cost Allocation by Engines	Number of Career Staffed Engines	Percentage of Total
Georgina	2	66.7%
East Gwillimbury	1	33.3%
Total	3	100.00%

Figure 29: Cost Allocation by Engines/Staff (Example)

Cost Allocation by Career Staff	Number of Career Staff	Percentage of Total
Georgina	40	68.97%
East Gwillimbury	18	31.03%
Total	58	100.00%

Cost Allocation by POC/Volunteer Staff	Roster of POC/Volunteer Staff	Percentage of Total
Georgina	60	42.86%
East Gwillimbury	80	57.14%
Total	140	100.00%

Cost Allocation by Total Staff	Number of Total Staff	Percentage of Total
Georgina	100	50.51%
East Gwillimbury	98	49.49%
Total	198	100.00%

<u>PRO:</u> Deployment and number of personnel is intuitively linked to the cost of overall services required. The outcome of deployment based on a standard of cover can be monitored continuously to assure compliance. Such deployment can be adjusted if standards are not met. This assures the continuous quality of emergency response throughout the life of a joint agreement.

<u>CON:</u> Strategic deployment may not equate to better service because such goals are prone to manipulation wherein resources may be sited more for political reasons and less for quality of



service reasons. Outcome goals require common reporting points and the automatic time capture of dispatch and response activities to assure accuracy. Record keeping needs to be meticulous to assure the accurate interpretation of emergency response outcomes.

<u>CONSIDER:</u> Agreements for deployment-based fire protection should address the inclusion of administrative or overhead cost, as well as capital asset cost, depreciation, rent, and liability insurance.

Service Demand

Service demand may be used as an expression of the workload of a fire and emergency services department or geographical area. Cost allocation based on emergencies would consider the total emergency response of the service area and apportion system cost relative to the percentage of emergencies occurring in the jurisdictions.

Cost Allocation by Service Demand	2021 Number of Calls	Percentage of Total
Georgina	2,245	64.6%
East Gwillimbury	1,231	35.4%
Total	3,476	100.00%

Figure 30: Cost Allocation by Service Demand

<u>PRO:</u> Easily expressed and understood. Changes in the workload over the long term tend to mirror the amount of human activity (such as commerce, transportation, and recreation) in the corresponding area.

<u>CON</u>: Service demand fluctuates from year to year depending on environmental and other factors not directly related to risk, which can cause dependent allocation to fluctuate as well. Further, the number of alarms may not be representative of actual workload, for example, one large emergency event requiring many emergency workers and lasting many hours or days versus another response lasting only minutes and resulting in no actual work. Last, emergency response is open to (intentional and/or unintentional) manipulation by selectively downgrading minor responses, by responding off the air, or by the use of mutual aid. Unintentional skewing of response is most often found in fire systems where dispatch and radio procedures are imprecisely followed. Further, service demand does not follow a predetermined ratio to land area. As such, the service demand per square mile ratios may produce large variations.

<u>CONSIDER:</u> Using a rolling average of alarms over several years can help to suppress the normal tendency for the year-to-year fluctuation of emergencies. Combining the number of emergencies with the number of emergency units and/or personnel required may help to align alarms with actual workload more closely. However, doing so adds to the complexity of documentation. In a similar manner (and if accurate documentation is maintained), the agencies could consider using the total time required on emergencies as an aid to establish the comparative workload represented by each jurisdictional area.



Fixed Rate

The use of fixed fees or rates (such as a percentage) to calculate allocation of shared cost is more common between municipalities and independent fire districts. Occasionally, fixed-rate contracts involve the exchange of in-kind services.

<u>PRO:</u> The concept is simple and straightforward. A menu of service options and the fees corresponding to those alternatives can be developed by the municipality supplying the service. The municipality can tailor a desired level of service based on risk and community expectation by choosing from the various menu items.

<u>CON:</u> Partnering communities may change (i.e., population, jobs, commerce, structures, and risk) at divergent rates, causing disconnection between the rationales used to establish the fee and the benefit received. A fixed-rate contract may be difficult to coherently link to the services provided and/or received, which can lead to a lack of support by officials and the community.

<u>CONSIDER:</u> Partnering agencies need to assure that provision for rate adjustment is included in the agreement, including inflation. The agreement should address the issue of full cost versus marginal cost. The inclusion or non-inclusion of administrative and/or overhead cost also requires statement, as does the reconciliation of in-kind service exchange. The ownership and/or depreciation of capital assets should be addressed, as should rent, utilities, and liability insurance. In the case of a fixed fee, the agreement should establish how the participation of other public agencies in the partnership would affect cost.

Population

Payment for service can be based on the proportion of residential population to a given service area. The following figure lists the population by jurisdiction and the percentage of the total number of individuals living in each service area.

Cost Allocation by Population	2022 Population Estimation	Percentage of Total
Georgina	49,000	57.0%
East Gwillimbury	37,000	43.0%
Total	86,000	100.00%

Figure 31: Cost Allocation by Population

<u>PRO:</u> Residential population is frequently used by governmental agencies to measure and evaluate programs. Statistics Canada maintains an easily accessible database of the population and demographics of cities, counties, and states. Estimates of population are updated regularly.

<u>CON</u>: Residential population does not include the daily and seasonal movement of a transient population caused by commerce, industry, transport, and recreation. Depending on the local situation, the transients coming in (or going out) of an area can be very significant, which can tend to skew community risk. Residential population does not statistically link with emergency workload; rather, human activities tend to be the linchpin that connects people to requests for emergency assistance.



For example, if residential population actually determined emergency workload, emergencies would peak when population was highest within a geographic area. However, in many communities where the residential population is highest from about midnight to about 6:00 a.m. (bedroom communities), that time is exactly when the demand for emergency response is lowest. It turns out that emergency demand is highest when people are involved in the activities of daily life traveling, working, shopping, and recreating. Often, the persons involved in such activities do not reside in the same area. Additionally, simply relying on population will not account for the effects that socio-economic conditions have on emergency service response activity.

<u>CONSIDER</u>: By counting the residential households within the area in question, then applying demographic estimates of persons per household, it may be possible to reach a relatively accurate estimate of population within the area in question. Alternately, residential population can be estimated by using information obtainable from some public utility districts by tallying residential electrical meters within a geographic area and then multiplying by the persons per household.

Both study agencies experience a daily or seasonal influx of people who are not counted as residential population. This transient population can be estimated by referring to traffic counts, jobs data, hotel/motel occupancy rates, and, in some cases, park visitor statistics. Residential population plus transient population is referred to as functional population. Where functional population is significantly different from residential population, service agreements based on population should be adjusted to account for it.



Appendix 4 – Implementation Strategy Sample – Consolidated Composite Department

Below are several detail steps to be used in the transition to a consolidated organization. The steps are broken down into functional categories that can be delegated to functional directors or supervisors. This list is to mostly answer the question, "If we're going to consolidate, what all do we need to do or be aware of?"

The steps are intended to be a "checklist of thought processes" and consequently the specific necessity and application of each step is left to each of the towns to customize. There may be steps that can be deleted and there may be steps a town chooses to add but it should be used as a reminder of the tasks to be done, mostly prior to the actualization of the consolidated organization.

The steps may be used in sequence but that also will vary to how the town chooses to implement its transition processes. The estimated hours are hours that it *may* take to accomplish the task but at the least it is minimal calendar time that should be set aside for the task. This gives ideas of how long certain processes will take and supports scheduling efforts. For example, the establishment of a Fire Chief's position may not take 150 hours to accomplish but at a work week of 40 hours, it could take almost four calendar weeks (150 hours) at a minimum to work through and complete the task. Also, most of the tasks are intended to be accomplished simultaneously with others and should not be viewed as one needs to be completed before going on to the next.

Lastly, where responsibilities are given to "Fire Chiefs", depending on how the towns approach the selection of a Fire Chief, whether one of the existing chiefs or a new one, the tasks outlined with "Fire Chiefs" responsibilities, may be given to an incoming fire chief depending on the wishes of the town and the departments.



1	Governance	Estimated Hours	Responsibility
1.1	Both towns elected officials vote to decide to consolidate fire department services. Output: Decision to move forward with a consolidation.	160	Elected Officials Chief Administrative Officers
1.2	Decide/establish primary and non-primary employer. Decide on primary and non-primary responsibilities along with accountability processes, and decision-making methodology. Output: Decision on who will be primary employer and how towns will make decisions.	160	Elected Officials Chief Administrative Officers
1.3	Decision on conducting a pilot exercise or begin full transition - Pilot would be an evaluation for a set period of time to determine long-term feasibility. Output: The extent of the consolidation process may be limited during a pilot phase.	160	Elected Officials Chief Administrative Officers Fire Chiefs
1.4	Select Fire Chief Outcome: A decision by both towns on whether to select one of the existing fire chiefs to lead the joint organization or to choose an external candidate.	480	Chief Administrative Officers
1.5	Approve a Governance Model - The primary models for governance are a joint governance council or a service board. The Ontario Fire Marshal has provided an opinion that service boards may not be an option for fire departments. Outcome: A governance model is selected.	160	Elected Officials Chief Administrative Officers Fire Chief
1.6	 Establish a Joint Transition Committee (administrative staff) and assign a dedicated Transition Manager (Project Manager) to lead the implementation, create the governance model and temporary Terms of Reference. To be approved by elected officials, this function would include: a. Setting formal terms of reference b. Creating selection process and reporting requirements c. Establishing relationships d. Recommending transition plan to move from current to future state e. Determining administrative support, government board logistics (meeting frequency, leadership rotations, etc.) f. Establishing budget approval process Outcome: A joint committee that is responsible for establishing the Terms of Reference for the new governance oversight group. 	160	Fire Chief
1.7	Inform necessary levels of government (province, fire marshal's office, etc.) of intent to consolidate the fire departments of each community. Output: Notification of any necessary government entities of the creation of the new organization.	80	Fire Chief



1.8	Approve a funding mechanism - cost sharing Output: An agreement between both organizations that outlines the new organization's funding and allocations between the two communities.	240	Elected Officials Chief Administrative Officers Fire Chief
1.9	Establish organizational Key Performance Indicators (KPIs) Outcome: Formalized measureable expectations of the KPIs of the new organizations. This may include response times, education hours, inspection quantities, etc.	160	Fire Chief
1.10	Approve a Joint Advisory Committee Output: Formal establishment of the governance committee	160	Elected Officials Chief Administrative Officers Fire Chief
1.11	Determine implementation date Output: A date in which the formal transition will take place. This is not the date that preparations begin but rather the date the new organization begins operating.	80	Joint Advisory Committee
1.12	Establish any necessary service level agreements between the Towns Output: Formal agreements between the two organizations as to how they will interact and provide accountability with each other.	160	Joint Advisory Committee
2	Organization and Operations Tasks	Estimated Hours	Responsibility
2.1	Joint Transition Committee is to prepare detailed project plan, including a Communication Plan, branding for a consolidated composite department (e.g. naming, logo, etc.), Change	80	Fire Chief
	Management, Risk Management Plan, etc. Implement a regular meeting schedule and update process. Outcome: Transition activities are well coordinated, and all parties are invested in the result.		
2.2	meeting schedule and update process. Outcome: Transition activities are well coordinated, and all	80	Fire Chief



2.4	Implement a Communications and Change Management Plan. Create and regularly distribute information to staff, departments in the area and the public about the transition. Emphasize that service continuity will be preserved. Outcome: The staff, departments and public are fully informed of transition activities and its impact on them.	150	Fire Chief Communications Division Project Manager
2.5	Identify location of joint fire prevention personnel. Arrange for space and furnishings. Outcome: Co-location with community development departments, if practical, promotes strong interaction.	10	Fire Chief
2.6	Develop a procedure for a joint review of new development proposals for building projects. Outcome: Developers experience a seamless transition of services between GFRS and ECSS.	20	Fire Chief Building Department
2.7	Establish a detailed matrix for the construction code elements that are reviewed by the Building and Fire Prevention staff. Outcome: Division of authority and responsibility between the Building and Fire Prevention and joint staff is clearly defined.	40	Fire Chief Building Department
2.8	Develop joint policies, procedures, and standard operating guidelines. Review current GFRS and ECSS policies, procedures, and standard operating guidelines for use as a base. Outcome: Joint organization policies, procedures, and guidelines are comprehensive and appropriate to achieved defined levels of service.	210	Fire Chief Dedicated staff
2.9	Identify alternative revenue opportunities to support joint operations. Propose revenue opportunities for implementation as appropriate. Outcome: GFRS and ECSS are capturing all appropriate revenue to support the delivery of services.	40	Fire Chief Finance Managers
2.10	Establish workflow procedures for the plans review and site inspection process. Outcome: Workflow expectations between the joint fire prevention department and the Building and Fire Prevention are clearly defined.	30	Fire Chief Building Department
2.11	Determine the most appropriate source of medical director services and execute agreements to provide that service. Consider using the current GFRS and ECSS medical director(s). Outcome: Medical director services are available on the transition date.	30	Fire Chief
2.12	Identify records maintained by GFRS and ECSS that should be transferred to the joint organization. Identify the most appropriate method for transferring the records to new organization and address record transfer costs. Outcome: All records maintained by the GFRS and ECSS that are needed by GFRS and ECSS have been identified and transferred.	20	Fire Chief Project Manager



2.13	Determine whether the joint organization can continue to use the GFRS and ECSS Knox Box keys or whether joint area boxes will need to be re-keyed. Outcome: The joint organization has access to Knox Boxes installed in its service area.	10	Fire Chief
2.14	Develop effective response forces, response assignments, and station order tables for the computer-aided dispatch (CAD) system. Provide assignments and station order tables to the dispatch provider for implementation. Outcome: Dispatch protocols are developed and in place by the transition date, ensuring seamless service delivery to the community.	60	Fire Chief Project Manager
2.15	Develop technology based policies and procedures for administrative functions to be performed by the joint organization. Outcome: Joint support staff members have the tools to assist them in performing their work.	70	Fire Chief IT
2.16	Determine the exact date and time for the transition of service delivery from the GFRS and ECSS to the joint organization. Develop a transfer of service process and notify all cooperating and area agencies of the details. Outcome: The transfer of service responsibility occurs with no impact on the delivery of fire and emergency services.	20	Fire Chief
2.17	Acquire occupancy and inspection records for the joint organization from GFRS and ECSS. Outcome: GFRS and ECSS fire prevention staff has any historic inspection information to use for their work.	20	Fire Chief
2.18	Quantify existing firefighting, EMS, etc., supplies inventory that will become part of the new joint service. Identify and acquire supplies that need to be in-stock. Outcome: Supplies are available on the date of transition.	50	Fire Chief Dedicated staff
2.19	Develop a radio communication utilization and deployment plan in conjunction with Richmond Hill Dispatch. Outcome: A radio communication and deployment plan are in place by the transition date.	70	Fire Chief
2.20	Determine the mapping system that will be used for the joint organization's mapping mobile data computers and map books. Produce new map systems for all joint apparatus. Outcome: Map systems using a common system are available by the date of transition.	120	Fire Chief GIS Representatives
2.21	Revise the station and apparatus numbering system for the joint organization. Outcome: The numbering system is established and all stations and apparatus are properly marked by the date of transition.	80	Fire Chief Fleet Manager
2.22	Develop and deliver training for all staff on geography, risks, and target hazards in the service area. Outcome: Staff are familiar with the service area.	100	Fire Chief Training Officers



2.23	 Purchase, as needed, any new firefighting and EMS equipment to be used by the joint organization. a. Personal Protective Equipment-for all firefighting, EMS activities b. Uniforms, badges, etc. c. Helmets d. Footwear e. Medical Equipment Outcome: Equipment consistency is provided to ensure effective operations and minimize training requirements. 	120	Fire Chief Deputy Fire Chief
2.24	Develop a list of community fire prevention programs delivered by staff. Determine which of these will be delivered by the joint organization. Outcome: The type and level of fire prevention services to be delivered are determined.	20	Fire Chief
2.25	Implement provincial and regional EMS protocols for all levels of EMS service to be provided. Gain approval by the joint organization's medical director. Outcome: EMS protocols are developed so that appropriate levels of EMS service can be delivered.	30	Fire Chief
3	Human Resources Tasks	Estimated Hours	Responsibility
3.1	Create and implement a HR management and transition plan. Prepare, refine and finalize the staffing plan and position list for all operations and support positions. Establish positions, including classification specifications. Outcome: A comprehensive staffing plan has been developed that fully supports jointly defined service levels.	60	Fire Chief Human Resources
3.2	Review potential new Human Resources workload and determine the staffing needed to effectively manage the workload. Outcome: Human Resources workload is quantified and resources required to support that workload have been identified	30	Fire Chief Human Resources
	for pay administration, records, employee relations, benefits administration, labour relations, legal, and training.		
3.3	for pay administration, records, employee relations, benefits	100	Fire Chief Human Resources



3.5	Develop promotional/classification specifications for all joint organization positions. Outcome: Promotional/Classification specifications are available for all positions.	80	Fire Chief Human Resources Labour Association
3.6	Identify wages, benefits, and other considerations for newly hired joint organization employees. Outcome: The wage and benefit packages have been identified.	40	Fire Chief Human Resources Labour Association
3.7	Complete a skills, knowledge, and certification inventory for all employees. Outcome: The current level of knowledge and capability of all employees is known.	80	Fire Chief Human Resources Training Officers
3.8	Based on the knowledge, and certification inventory, defined job requirements, and skills needed that are unique to each service area, develop a training plan that maintains required personnel capability and develops personnel for succession purposes. Outcome: A comprehensive training program is in place and ready to be delivered on the transition date.	80	Fire Chief Human Resources Training Officers
3.9	Develop curriculum and deliver orientation training to all new joint organization personnel. Outcome: All joint organization employees have received quality orientation training.	80	Fire Chief Human Resources Training Officers
3.10	Deliver compliance training to all joint organization employees (workplace harassment, substance abuse, etc.) Outcome: All joint organization employees have received quality compliance training prior to the transition date.	60	Fire Chief Human Resources
3.11	Identify personnel file information that will be maintained by the joint organization and information to be maintained by Human Resources. Establish procedures to ensure information is routed correctly. Outcome: Complete personnel files are maintained.	40	Fire Chief Human Resources
3.12	Negotiate labour association collective bargaining agreements for the new organization. Outcome: New joint collective agreement is established.	160	Fire Chief Human Resources Labour Consultants Legal
3.13	Review human resources rules to determine their suitability for the joint organization. Add or modify rules as appropriate to accommodate human resources activities. Outcome: Fully developed human resources rules have been established and are in place in the joint organization prior to transition.	40	Fire Chief Human Resources Labour Consultants



3.14	 Establish the joint organization and Human Resources functions: a. Employee complaints b. Disciplinary investigations c. Classification process Outcome: Responsibilities, authorities, and processes have been defined and acknowledged by all. 	20	Fire Chief Human Resources
3.15	Identify sources and costs for contracted EAP and wellness/fitness programs for the joint organization employees. Establish vendor relationships as appropriate. Outcome: Wellness/fitness programs are available to the joint organization employees.	40	Fire Chief Human Resources
3.16	Coordinate health benefits coverage with workers' compensation coverage provided to the joint organization employees. Outcome: Health insurance and workers' compensation benefits coverage have been coordinated.	30	Risk Management Human Resources
3.17	Provide joint organization employee count and payroll information to Risk Management for insurance application updates. Outcome: Information is provided that allows insurance applications to be updated.	20	Fire Chief Human Resources Management Services
3.18	Develop workers' compensation coverage to support joint organization staff members. Identify any alternative coverage for the joint organization as appropriate. Outcome: An administrator has been identified with the capacity to support the joint organization workers' compensation processes.	20	Fire Chief Human Resources
3.19	Determine if current staffing levels can manage the anticipated new workload associated with the joint organization. Identify staff and other resources that will be needed. Outcome: Risk Management workload is quantified and resources required to support that workload have been identified.	30	Fire Chief Human Resources
4	Finance Tasks	Estimated Hours	Responsibility
4.1	Identify appropriate funding for GFRS and ECSS transition costs. Outcome: Sufficient funds are available to complete transition activities.	80	Fire Chief Finance Manager
4.2	Establish and implement a process to ensure active coordination between Finance, Human Resources, and Technology Services as records systems, processes, and labour agreements are being developed and implemented to ensure GFRS and ECSS internal systems can support changes. Outcome: All related financial systems support the GFRS and ECSS operations.	10	Fire Chief Finance Manager Technology Services Human Resources



4.3	Identify the type and level of financial administration capability that should exist within the joint administrative staff. Determine if that capability is best provided by contracted services or full-time staff. If full-time staff, ensure that position(s) is included in the joint staffing plan: a. Budget development and reporting b. Annual audit preparation c. Other accounting activities d. Coordination with GFRS and ECSS Finance Department Outcome: Fiscal administration capability has been defined and the source of that capability identified.	80	Fire Chief Finance Manager Human Resources
4.4	Administer labour agreements regarding employee compensation with Finance to ensure financial systems and payroll can accommodate accounting requirements. Outcome: Financial systems can efficiently support employee compensation processing.	30	Fire Chief Finance Manager Human Resources
4.5	Establish cost centers within the financial accounting system so that costs can be appropriately attributed to functional activities. Outcome: Cost centers are established that provide detailed functional area cost accounting information.	20	Fire Chief Finance Manager Technology Services Human Resources
4.6	Develop a 10-year capital improvement plan for the joint organization. Outcome: The 10-year capital improvement plan has been developed and adopted.	40	Fire Chief Finance Manager
4.7	Negotiate and enter into a heavy equipment vendor contract. Outcome: Heavy equipment is available to support the joint organization response by the date of transition.	30	Fire Chief Finance Manager
4.8	Confirm that joint assets are accurately recorded in an asset management system. Update the system as needed for missing assets. Outcome: A complete and accurate list of GFRS and ECSS assets is available.	40	Fire Chief Finance Manager
4.9	Identify and establish open purchase orders needed to support joint organization operations. Outcome: Open purchase orders are in place to support joint organization activities.	50	Fire Chief Finance Manager
4.10	Identify the number of purchasing cards that will be needed for the joint organization operations. Establish a policy and procedure for the use of purchasing cards. Outcome: Purchasing cards are provided to appropriate employees, procedures are in place for their use, and training on the procedures has been provided.	20	Fire Chief Finance Manager
4.11	Develop and adopt One Employer budget process and strategy for the period of transition. Outcome: The joint organization has adopted budgets by the date of transition.	80	Fire Chief Finance Manager



5	Asset Management - Assets and Equipment Tasks	Estimated Hours	Responsibility
5.1	Develop a Fleet Master Plan. Meet with appropriate staff to establish a mutually agreeable fleet transition plan. Evaluate assigned fleet resources for condition and serviceability. Determine minimum standards for fleet acceptance. Evaluate the fleet to determine if surplus apparatus/vehicles exist and if sufficient numbers of apparatus by type are available. Surplus or acquire apparatus/vehicles as needed based on the evaluation. Outcome: A Fire Fleet Master Plan listing all apparatus reflecting the most appropriate quantity and type of front line and reserve equipment.	160	Fire Chief Project Manager Fleet Services Manager
5.2	Review workload of new Facilities Management staff and determine if additional staffing and other resources are needed. Outcome: Adequate staffing and resources are available to conduct facilities maintenance for the joint organization.	20	Fleet Managers
5.3	 Perform a space needs assessment study to identify space requirements for the joint organization administration based on, but not limited to, the following criteria: a. Employee count b. Functional needs c. Connectivity (telephone, computer, radio) d. Parking e. Power f. Growth Planning Outcome: Suitable building space is available for the joint organization's administrative personnel. 	60	Fire Chief Facilities Manager
5.4	 Complete a current condition assessment of the GFRS and ECSS stations: a. Conduct inspection b. Identify maintenance and repair needs c. Determine responsibility for repairs required prior to the transfer of operations. Outcome: Facilities staff has a thorough understanding of the current condition of GFRS and ECSS stations and any repair work required prior to the transition. 	20	Facilities Managers
5.5	Acquire maintenance and repair records for all apparatus. Retain an outside contractor and complete an evaluation of the condition of the apparatus/vehicles. Outcome: Equipment Services fully understands the condition of the fleet, can anticipate ongoing maintenance costs, and all repairs required prior to transition have been completed.	80	Fire Chief Fleet Managers Project Manager



5.6	Develop an accurate inventory of all apparatus and equipment. Evaluate apparatus, equipment, radios, station inventory, and other assets owned by GFRS and ECSS for suitability to the joint service area. Reach an agreement with GFRS and ECSS on inventory transfer to the joint organization. Develop specifications for any necessary apparatus and equipment that is needed or needs to be replaced. Develop an apparatus replacement plan. Outcome: The most appropriate apparatus type and configuration for joint operations have been defined. GFRS and ECSS owned assets have been converted by the date of transition.	50	Fire Chief
5.7	 Evaluate existing fire stations. Develop a plan for any modifications required. Identify station maintenance that will be provided by the individual towns and the staffing/budget needed by Facilities to support that service. Include appropriate costs in future joint organization facilities budgets. Outcome: Fire Stations renovation and replacement plan for a state of good repair. The impact of the additional work is identified and resources are available to maintain facilities. 	40	Fire Chief Facilities Managers Project Manager
5.8	Identify outside contracts that will be needed for station equipment and services such as communication/tech services, generator maintenance, alarm system maintenance, appliance maintenance, landscaping, etc. Outcome: All outside contracts are in place on the date of transition.	50	Fire Chief Facilities Managers
5.9	Decide how the fleet costs will be managed and planned for as the joint organization responsible for replacement planning. This should include agreement on the use of the one town's fleet in the other town. Outcome: The most appropriate method for charging fleet costs has been determined.	30	Fire Chief Fleet Managers
5.10	Set up apparatus and vehicles in a fleet records management system. Outcome: Apparatus and vehicle maintenance and repair can be accurately tracked in a fleet records system.	30	Fleet Managers
5.11	Establish preventative maintenance schedules for each apparatus and vehicle. Outcome: Schedules are in place on the date of transition.	20	Fleet Managers
5.12	Identify any GFRS and ECSS owned shop equipment, parts, and supplies that are devoted to GFRS and ECSS operations. Outcome: GFRS and ECSS owned shop equipment, parts, and supplies devoted to GFRS and ECSS operations have been identified.	10	Fire Chief Fleet Managers Project Manager



E 40			
5.13	Identify the annual cost of fleet maintenance and repair for a future joint organization budget. Outcome: The joint organization has budgeted sufficient funds for fleet repair and maintenance.	20	Fire Chief Fleet Managers Finance Managers
5.14	Identify parts that should be in stock for the joint organization's apparatus. Purchase and/or identify a ready source for the parts. Outcome: Parts are readily available to ensure a minimum of apparatus down-time.	30	Fleet Managers
5.15	Acquire fuel cards for apparatus that will need them. Consider the use of an independent system. Outcome: The source of fuel for the joint organization apparatus has been determined and made available.	10	Fleet Managers
5.16	Recruit, hire, and train new Equipment Services employees/fleet, if required. Outcome: New staff is employed and ready to begin service on the date of transition.	20	Fire Chief Fleet Managers Human Resources
5.17	Transition the fleet to the joint organization's maintenance. Outcome: Apparatus are transitioned to GFRS and ECSS maintenance.	10	Fire Chief Fleet Manager
		Estimated	
6	Risk Management Tasks	Hours	Responsibility
6 6.1	Risk Management Tasks Work with Clerks to develop a property and liability claims database for the joint organization. Outcome: A property and liability claims database is in place.		Fire Chief Technology Services Clerks
	Work with Clerks to develop a property and liability claims database for the joint organization.	Hours	Fire Chief Technology Services



7	Legal Tasks	Estimated Hours	Responsibility
7.1	Identify and implement a dispute resolution process to address disagreements regarding transition issues, costs, and activities. Outcome: A dispute resolution process has been implemented and disagreements are resolved through this process.	40	Fire Chief Human Resources Legal Project Manager Joint Governance Committee
7.2	Finalize and execute the transfer of all fleet and facility resources from GFRS to ECSS. Outcome: All fleet resources, facilities, and land are the sole ownership of the joint organization.	30	Fire Chief Project Manager Facilities Manager Fleet Manager
7.3	Identify and modify all applicable external service contracts and agreements as required to reflect the transition to the joint organizations operational service delivery. Outcome: All contracts and agreements have been modified and re-executed by the date of transition.	60	Fire Chief
7.4	By-law modification Outcome: All by-laws have been modified by the date of transition.	40	Fire Chief Legal Project Manager
8	Technology Tasks	Estimated Hours	Responsibility
8.1	Assign a dedicated technology resource to plan/analyze and implement technology needs. Conduct a walk-through of each station to review existing network, computer, and telecom equipment and systems. Outcome: A full and accurate inventory of existing IT systems has been developed.	30	Fire Chief Transition Rep Facilities Manager Fleet Manager Technology Services
8.2	Work with GFRS and ECSS Technology Department personnel to identify computer hardware, software, and other system components that need to be installed in joint organization facilities	80	Fire Chief Transition Rep Technology Services
	and apparatus. Outcome: A full and accurate inventory of existing system components has been developed.		reennology cervices
8.3	Outcome: A full and accurate inventory of existing system	30	Fire Chief Transition Rep Technology Services



8.5	Complete a technology assessment and plan to determine and quantify hardware and software requirements to fully support the joint organization's operations: a. Office use systems b. Communications equipment (cell, radios, tablets) c. Mobile systems (MCT, mobile laptops for operations, etc.) Outcome: Technology needs have been thoroughly assessed and a plan for implementation developed.	80	Fire Chief Facilities Manager Fleet Manager Technology Services
8.6	Determine if current technology staffing levels can manage the anticipated new workload associated with the joint organization. Identify and quantify staff and other resources that will be needed. Outcome: Technology Services workload is quantified and resources required to support that workload have been identified.	20	Fire Chief Technology Services
8.7	Acquire and implement a staff scheduling software system. Outcome: A staff scheduling software system has been acquired and installed prior to the date of transition that communicates with the accounting and payroll system.	20	Fire Chief Technology Services Human Resources
8.8	Based on the inventories and needs assessment, purchase and install new technology equipment, etc., as needed. Outcome: Technology systems and equipment have been acquired and installed as of the date of transition.	40	Fire Chief Technology Services
8.9	Evaluate available fire records management systems (RMS). Acquire, implement, and install suitable software. Develop policies and procedures for system use. Outcome: A fire records management system has been acquired and installed prior to the date of transition.	100	Fire Chief Technology Services
8.10	Meet with geographic information systems (GIS) staff to determine the capacity of GIS use in the joint organization for administrative and field use. Determine levels of GIS use in the joint organization, acquire and implement needed hardware and software equipment. Outcome: Geographic information systems software has been explored, acquired, and installed prior to the date of transition.	60	Fire Chief Technology Services
8.11	Develop a website for the joint organization. Outcome: The website is developed and is a useful source of information.	60	Fire Chief Technology Services
8.12	Develop curriculum and deliver training to the joint organization's employees on the use of computer systems and other technology. Outcome: All the joint organization's employees have received training on the technology systems they will use during the course of their employment.	120	Fire Chief Technology Services



9	External Relationship Tasks	Estimated Hours	Responsibility
9.1	Identify regional efforts in which the joint organization should be a participant. Determine the joint organization's appropriate participation level and the resources needed. Outcome: The regional initiatives GFRS and ECSS will participate in have been identified, and resources are assigned.	20	Fire Chief
9.2	Evaluate opportunities for sharing services between the joint organization and other regional departments for services. Outcome: Service-sharing opportunities are identified and evaluated.	70	Fire Chief
9.3	Determine EMS incidents by priority level that are appropriate for a joint organization response. Continue to focus on the use of tiered dispatch procedures. Outcome: Point of dispatch and response protocols have been developed that provide the most effective level of service to the community.	90	Fire Chief Tiered Response Committee
9.4	Work with EMS and base hospital to develop internal Continuous Quality Improvement program to measure the joint organization's EMS effectiveness and quality. Outcome: The way the joint organization will conduct CQI programs has been identified and implemented by the date of transition.	20	Fire Chief Tiered Response Committee



Appendix 5 - Graphics

Community Risk Reduction Opportunities & Influences 5 Horizontal & Vertical Response Time Turnout Tin Performanc. Time Measures Total Response Tim nt Time & R Mobilization Time 911 Center Policy - Behavior - Pr Nature & Negligence Socioeconomic Factors Operational Readiness & Training cial Fact icial & Cultural Influ Loss of Control Population I allable Technol nity Infrast Community Partnership ie: EM, Red Cross. etc By-Stander As Incident Cor mic Impact Co Hazarda Pre-Incident Plan Development After Action Review All Response Resource Time & Day - Weather - Social Climate Factors Governme Factors Focused Engagement 911 Center - Pre-Arrival Effectiveness nse Model Public Education Community Partnerships ie: Police, EM, Schools Station Design Post-Incident Rep (NFIRS) Code Inspections Pre-Incident Plan - Access, Use, & Effectivenest Responder Technology Crew Behavior Plans Review Focused Community Engagement & Education Post-Incident Community Canvas Building Construction & Code Building Construction & Code Resource Distribution & Concentration Fire Departme Factors Post-Incident Community Canvas Departmental Policy Alignmen Fire Investigatio Inclusive Hiring Practices Political Support v5.4 - Powers 2022 joe.Powres@esci.us

Community Risk Reduction Opportunities and Influences

Appendix 6 - Canadian Association of Fire Chiefs White Paper

Appendix 7 - International Association of Fire Chiefs White Paper





Redefining Fire: The Evolving Role of Fire Departments in Canada

Prepared for the CAFC by the Redefining Fire Committee and District Chief Don Enns

> February 2020 original publication September 2020 second edition

> > Canadian Association of Fire Chiefs 1 Rideau Street, Suite 700 Ottawa, Ontario K1N 857

> > > Tel: 1-800-775-5189 info@cafc.ca | www.cafc.ca



From the CAFC President and the Redefining Fire Committee Chair

It is our pleasure to present a CAFC report entitled *"Redefining Fire: The Evolving Role of Fire Departments in Canada"*. This report puts in words, many of our experiences in a rapidly changing and evolving sector. Our goal is simply to do what we do best: avert, plan for, and if necessary, respond to the changing pressures of the future.

We have much to be proud of, however we also have much to consider as we look ahead. Our goal in presenting this report is to help administrators, policy makers, and members of the public who are less versed in what we do, take stock of the current status of the sector and what is needed.

By drawing on case studies and advice from members across all provinces and territories, and across all types of departments, we have tried to put evidence behind the anecdote.

We hope you will find this report interesting. Our thanks to the members of the Redefining Fire Committee, to Winnipeg District Chief Don Enns who held the pen, and to our reviewers for their helpful comments on this paper. If you have any questions, please do not hesitate to contact CAFC's Executive Director, Dr. Tina Saryeddine, at tsaryeddine@cafc.ca.

Thank you for your support of our sector. We look forward to discussing these issues further together.



CAFC President
John McKearney



Redefining Fire Chair Michael Boyle

Redefining Fire: The Evolving Role of Fire Departments in Canada

Executive Summary

While the name fire department, suggests the obvious role of dealing with fires, today's fire departments have become all hazard respondents - ranging from climate disasters to active shooter incidents, from train derailments to hazardous material response, from high angle technical rescue to water and ice rescue, and from opioid, addiction, and social issues to emergency medical response and heavy urban search and rescue. It would also talk about social innovation, caring for vulnerable positions, changing value systems, data analytics, and increasingly complex construction and building product materials.

While we hope all communities are secure in the knowledge that fire departments will do more than put out the flames, the operating assumptions and business models that accompany this knowledge have not kept up in all communities. Canada operates a major public safety service on the auspices of 126,650 volunteers or paid on call staff. This accounts for about 83% of fire departments and firefighters. These individuals train continuously and are ready to put themselves into danger in the service of safety for their communities. The value systems and generational influences that have motivated their participation in the fire service may not be those of tomorrow. Now is the time to consider the future.

Without due consideration to the changing nature of firefighting, we risk insufficient community risk assessment, insufficient resources, and tragically, insufficiently trained and equipped individuals to respond when disaster strikes. Training and equipment are the vehicle to what Canadian Association of Fire Chiefs Past President Ken Block terms "intentional calmness" in the capacity to respond safely and efficiently to disaster, mitigate mental health injury, and reduce the incidence of presumptive illnesses. These concerns discourage individuals from entering the fire service and could compound future issues. By contrast, well trained, prepared, and resourced fire departments bring reward at the personal, professional, social, technical and economic level.

The issue becomes more pronounced when we compound with emergency, the economic and environmental impacts of innovation and disaster. The conversation is not about the cost of the fire department but the cost of inaction when we consider the lives, jobs, productivity, and revenues lost, and the consequences of for example carbon emissions.

Recruitment, resources, training, and community risk assessment are four requirements in the modern fire service. This report will help to contextualize this. It will tell the story of how fire departments used education, prevention and training to reduce the incidence of fire, while being prepared to manage and respond to other emergencies when needed using similar skills sets.

We hope this report will shed a light on the fire service of the future so that Canada is better prepared.

Table of Contents

Preface from the CAFC President and Redefining Fire Committee Chair	2
Executive Summary	3
1. Introduction	5
1.1 What's in a Name	
1.2 The Evolution of the Canadian Fire Service Paradigm	
1.3 Present State of the Canadian Fire Service	
1.4 Canadian Fire Service EMS Response	
 Specialty Rescue Services Community Emergency Preparedness and Management 	
2. So, What Does the Data Tell Us?	12
2.2 The Three Dominant Services Provided	
2.3 The Recruitment and Retention Challenge	
2.4 Physical and Mental Health	15
2.5 Operating Budgets	16
3. The Consequences of Inaction	17
3.1 Small Risk or Catastrophic Impact?	
3.2 Canada's First Line Response to the Consequences of Innovation	
3.3 Fire Departments During the Pandemic3.4 Protecting Local Economies	
3.5 Managing the Carbon Footprint of Communities	
4. What can be Done Municipally, Provincially and Federally?	
5. Conclusion	19
Committee Members	20
Acknowledgements	
the first of the second s	



1. Introduction

The purpose of this report is to describe the evolving role of Canada's fire departments from organizations historically built for fire suppression to ones relied upon for all hazard type responses in their communities.

When most people discover a grease fire in their kitchen or find their vehicle engulfed in flames, most automatically dial 911 and ask for the fire department. However, who do they call when they see children playing in the vicinity of a fast-moving river or when the residential carbon monoxide detector sounds an alarm, or when a dam bursts, or when a rail car derails, or when dangerous goods are spilled?

Most people are secure in their knowledge that they can call their local fire department twenty-four hours a day, seven days a week and the fire department will respond to the extent possible to any or all hazards as reported.

However, while the term fire department is universally known, it is not fully indicative of the many services they provide on a daily basis. This is not surprising given the history. When the majority of fire departments were formed, they were established to fight fires that threatened homes, businesses, and communities. For many years, most operated with the sole mission of fighting fire through fire suppression strategies, fire education and fire prevention.

Through many years of effective public education and community fire prevention, fire suppression activities began to decrease. At the same time, due to a renaissance in building construction, new materials, transportation modalities, climate change, and changing social conditions and societal norms, the need for all hazard response capacity increased. Fire departments of the past came to the realization that the valuable resources contained within their respective departments were needed in new contexts and situations. The question is whether the operating and resourcing structures of these organizations have kept up with their evolutions.

"We need to adapt to the ever changing dynamics and pressure put on our fire fighters."

Chief Cameron Abrey, Fire Chief, Dauphin Fire Department



1.1 What's In a Name...

There is a subtle disconnect between the all hazard work of fire departments and the operational supports dedicated to these organizations. This may be in part because of the prominence of the word fire in their respective departmental names. Over the last two decades several fire departments have been renamed to better reflect the expanded range of services they are called upon to deliver. Examples include Vancouver Fire & Rescue Service, or Edmonton Fire Rescue, or Regina Fire & Protective Services, or Brandon Fire & Emergency Services, or Winnipeg Fire Paramedic Service, or Toronto Fire Services, or Halifax Regional Fire & Emergency.

The change in operational realities of fire departments over the last few decades, have called for an expansion of the beloved but worn title of fire department to a service name that perhaps so much better identifies the multitude of services these respective departments now provide. In the coming decade we expect these departments to continue to evolve to better represent the "all hazards" type of response that they currently provide. As they do so, it's important that citizens and all levels of government understand that this shift is occurring and that the resources and policies required will need to keep pace with demand.

"The Canadian Fire Service is and should be one of the highest respected professions. With this the service of both management and union must be very respectful of adapting to the needs of our communities. I assume others are in a similar state of balancing budgets and community needs. The time is now to take a large step and evolve to be the next level All Hazard Service."



Chief Morgan Hackl, Fire Chief, Saskatoon Fire Department

1.2 The Evolution of the Canadian Fire Service Paradigm

As many jurisdictions began facing increased demand for a wide range of services, fire departments and the individuals within them demonstrated capacity towards meeting them. The nature of firefighting requires constant training. As demands shifted, the willingness to train continued.

At the same time, the mission of suppressing and preventing fires in the community also improved through effective firefighting operations, enhanced fire education and dedicated fire prevention practices, while other demands increased. The same skills proved necessary and viable in all hazard circumstances.

The same communities were increasingly making less traditional demands, such as emergency medical intervention and advanced specialty rescue services. Fire departments responded with the pragmatic response of training to meet them. As competencies evolved, the expectations became

ensconced in the structure. Municipal governments also recognized the need for an agency capable of providing a multitude of differing services and the fire service, already positioned to protect their community's citizenry, enthusiastically accepted the challenge.

"Generally speaking, our culture binds us to an outdated model of fire protection that is no longer sustainable or defensible. We need to focus on gathering data, sharing information, adopting best practices and matching our resources to identified risks if we want to effectively and efficiently serve our customers in the future."



Chief Bill Ireland, Fire Chief / Chief Executive Officer, Kennebecasis Valley Fire Department Inc.

While all departments maintained the expertise to fight fire through suppression, education, and prevention, the fire suppression effort itself has also seen substantial improvements through enhanced fire mitigation training based upon scientific research supplemented by superior fire apparatus, firefighting tools, personal protective equipment augmented by federal and provincial legislation focused entirely upon firefighter and public safety. Virtually every Canadian fire service provider improved upon their capability to fight fire as technology improved.

Three other areas of service expertise need consideration: Emergency Medical Service (EMS) response, the offering of specialty rescue and emergency mitigation services, and overall management of the community emergency management response. The mission of most Canadian fire service providers evolved to include a much greater response program dedicated to protecting their citizens not only from fire, but from a multitude of emergency situations that could easily have a huge impact upon their personal lives, and perhaps an even bigger impact upon the communities in which they reside.

1.3 Present State of the Canadian Fire Service

In February 2018, the National Fire Protection Agency (NFPA) issued a report entitled the "Canadian Fire Department Profile" which indicated that in the years 2014 to 2016 Canada had approximately 152,650 firefighters of which 17% or 26,000 were classified as Career Firefighters while 83% or 126,650 were classified as Volunteer Firefighters and/or Paid On Call Firefighters (POC).

During the same time period, Canada had approximately 3,672 fire departments providing fire protection of which 66 departments were composed entirely of Career Firefighters, while 44 departments were composed mostly of Career Firefighters, and 501 departments were classified as comprised of mostly Volunteer Firefighters, while the balance of 3,061 departments were composed entirely of volunteer firefighters and/or paid on call firefighters.

About 1.8% of Canadian fire service providers are All Career Firefighter departments which protect 40.9% of the population of approximately 37,250,000 Canadians, whereas 83.4% of departments are



classified as being All Volunteer Firefighter departments which subsequently protect 17.7% of the Canadian population.

Of the 3,672 Canadian fire departments, 682 departments protect a population of 5,000 or more residents, while 412 departments protect a population of 10,000 or more, while 179 departments protect a population of 25,000 or more, while 104 departments protect a population of 50,000 or more, while 61 departments protect a population of 100,000 or more, while 22 departments protect a population of 250,000 or more, and while 10 Canadian fire departments protect a population of 500,000 or more residents.

The vast majority of Canadian fire departments are municipal fire response services. However, 28 of the largest Canadian airports have separate aviation fire service providers or have agreements in place by which Aircraft Rescue Firefighting (ARFF) is contracted or augmented by a local municipal fire department. Each Canadian provincial and territorial government manage their respective wildlands fire response with overall coordination through the Canadian Interagency Forest Fire Centre, and the Canadian Government generally through the Canadian Forces employs firefighters that engage in aircraft rescue, structural, wild land and shipboard firefighting.

Finally, there exists many industrial fire departments in Canada protecting the employees and assets of many of Canada's larger private enterprise corporations.

1.4 Canadian Fire Service EMS Response

A significant number of Canadian fire service providers presently offer various levels of EMS response as part of the many services they provide. Many departments offer Basic Life Support (BLS) response while other departments offer a paramedical response ultimately providing Advanced Life Support (ALS). Many departments work alongside their local EMS provider to ensure prompt response times are achieved when answering requests from those these fire departments strive to protect.

The Winnipeg Fire Paramedic Service (WFPS) operates upon the largest Canadian fire-based EMS delivery model platform with about half of WFPS firefighters licensed as Primary Care Paramedics (PCP). The Red Deer Emergency Services (RDES) is classified as a dual service department that provides fire, rescue and emergency medical services to the residents of Red Deer, but provides the local ambulance response staffed by firefighters. For many Canadian fire service providers, the EMS response accounts for the majority of the department's annual call volume.

In terms of a more recent detrimental phenomenon to impact upon the fire service is the emergence of the opioid crisis to strike the Canadian fire service as highlighted in a report originating from the Public Health Agency of Canada. The opioid crisis has had a huge negative influence upon virtually every region in Canada and especially in British Columbia, Alberta, the Yukon and the Northwest Territories. Canada recorded 2,861 opioid related deaths in the year 2016, and this death rate is steadily increasing and with 16 opioid related hospitalizations each day. Consequently, the adverse effect upon the Canadian fire service performing as EMS providers has been extremely noticeable. Across Canada, most of the opioid related deaths involved males at a rate of 74% with 28% of opioid related deaths occurring amongst males aged 30 to 39 years of age.

During 2016 EMS providers in British Columbia attended 190 illicit drug overdoses per 100,000 residents resulting in one illicit drug overdose death for approximately each ten overdose events. In Alberta EMS providers responded to 1,600 opioid related events in 2016, resulting almost three opioid related overdose events for each apparent opioid related death, and 80% of these events occurred in the non-central urban cores of Calgary and Edmonton. In Manitoba, EMS response for opioid related events between 2015 and 2016 increased by 70%. The majority of these cases involved males between the ages of 20 to 29 years.

In 2018, Vancouver Fire & Rescue Services (VF&RS) Fire Chief Darrell Reid released a comprehensive report entitled City of Vancouver's Response to the Opioid Crisis detailing many of the operational, logistical, and economic ramifications to the EMS providers based in Vancouver. The report, which focused upon a \$ 3.5 million civic investment for first responders and for the community in response to the crisis, indicated that the VF&RS administered Naloxone 141 times in 2016 and 215 times in the year 2017. One fire station responded to 1,500 calls in just one month ultimately a major impact on the Vancouver's fire service resources.

Public Health Ontario developed an Interactive Opioid Tool to track the effects of the opioid crisis in Ontario. Data from this interactive tool indicates a steady increase in opioid related deaths in Ontario for more than a decade and since the year 2003, the number of opioid related deaths has increased 246% with more than 1,250 Ontarians in the year 2017 having died from opioid related causes. The effects upon Ontario, and subsequently upon all EMS providers is enormous and represents one of the most pressing issues the Canadian fire service-based EMS providers face at the present time.

"Both Fire Departments and EMS units provide a vital service to people in their time of need. Imagine what the benefits could be if these two entities combined their efforts and reduced redundancy. Their common goals now aligned all in the name of improving patient care, and overall departmental efficiencies for the better."



Chief Dustin Curry, Director of Protective Services, District of Tumbler Ridge

1.5 Specialty Rescue Services

The past three decades has also brought a change in the type of service most Canadian fire departments provide. Many Canadian fire service entities now include Hazardous Materials (HazMat) response, Water and Ice Rescue, Vehicle Extrication, High Angle Rescue, Trench Rescue, and Urban Search and Rescue (USAR), plus a multitude of other specialty rescue service occasionally specific to the demographical or geographical characteristics of the region in which the department operates. That said generally most fire departments engage in one of more of the following specialized rescue disciplines such as:

HazMat Response – Hazardous Materials / Dangerous Goods Vehicle Extrication – Rescue of motor vehicle collision occupants Wildlands Firefighting – Forestry, bush, scrub, and grasslands fires ARFF – Aircraft Rescue and Fire Fighting Marine Firefighting – Shipboard fire and rescue on water Industrial Firefighting – Fires on commercial properties Water & Ice Rescue – Persons and animals trapped on water and ice Fast Water Rescue – Persons and animals trapped on water and ice Fast Water Rescue – Flood waters and river rescue operations High Angle Rescue – Rescue operations above ground level Trench Rescue – Rescue operations below ground level Technical Rescue – Specialty rescue operations for unique situations USAR – Urban Search and Rescue HUSAR – Heavy Urban Search and Rescue

Each of these rescue disciplines represent a distinctive rescue technology requiring generally a large commitment of financial resources, training, and discipline governance based upon promoting firefighter and public safety.



Canada's Heavy Urban Search and Rescue Teams:

Canada has 6 Heavy Urban Search and Rescue teams. In Montreal, Toronto, Vancouver, and Halifax, these teams are head-quartered in the fire department. The teams are multi-disciplinary. They have very high skill sets and capacity to set up and operate a stand-alone village in the event of a disaster. Police, fire, paramedic engineering, medicine, nursing and other professions form part of the team.

1.6 Community Emergency Preparedness and Management

Based upon the availability of the invaluable skillsets readily contained by most fire service providers, many Canadian fire departments now manage, or substantially contribute to their respective community's emergency preparedness program. Reflecting upon that relationship, many Canadian fire departments routinely respond to emergencies associated with:



In many Canadian jurisdictions, the municipal fire department plays a prominent role every time a community plans for an emergency response, and every time a community opens their Emergency Operations Centre to mitigate a situation endangering the residents of their community.





2. So, What Does the Data Tell Us?

The Canadian Association of Fire Chiefs (CAFC) used eighteen fire departments as case studies for this report. The cases were selected to include large metropolitan departments, medium sized urban departments, smaller urban departments, and rural departments and career, paid on call, and volunteer departments. The departments were located in Montreal, Ottawa, Tumbler Ridge, Morden, Saskatoon, Simonds, Leduc, Winnipeg, Toronto, Kennebecasis Valley, Kelowna, Flin Flon, Calgary, Renfrew, Regina Beach, Dauphin, Fredericton, and County Forty Mile.

The data for the cases was collected by survey and through interviews. Individual departmental operating and capital budgets and annual service response totals over the last five-year period were examined. Additionally, departments provided responses to important issues such as current and future fire service challenges, significant and anticipated departmental changes, and current pressure points having a major impact on departmental operations. Also, eight department representatives from Montreal, Ottawa, Tumbler Ridge, Morden, Saskatoon, Simonds, Leduc, and Winnipeg participated in a more intensive interview to specifically discuss pertinent Canadian fire service issues.

"We are being pushed more and more into a data world, and I think that is a good thing."

Chief Kim Ayotte, Fire Chief, Ottawa Fire Service



2.1 The Economic Ramifications of Operating a Fire Department

The data collected from all four groupings, that being rural, small urban, urban, and metropolitan, examined the annual per capita costs of operation for each department in terms of the operating budgets and capital budgets for the time frame of the five-year period of the years 2014 to 2018. The results are shown in Table 1.

Table 1: Fire Service Provi				
ltem	Rural	Small Urban	Urban	Metropolitan
Per Capita Operating Budget Cost	\$ 94.10	\$ 211.58	\$ 155.65	\$ 166.32
Percentage of Operating Budget	3.57%	10.54%	11.71%	5.03%
Per Capita Capital Budget Cost	\$ 38.03	\$ 9.54	\$ 12.61	\$ 11.01

When examining the data derived from Canada's fire service providers, the function of population is a major consideration. Smaller departments generally have considerably lower wage costs because these departments generally consist of a volunteer and/or paid-on-call (POC) fire fighter composition,



while larger departments generally consist of career firefighters with the associated substantial wage and benefit costs. However, for jurisdictions with larger populations, these substantial wage and benefit costs are easily absorbed on a per capita basis. The end result is that the average per capita annual operating budget cost is \$ 156.91 for each Canadian citizen. Fire department operating budgets usually derive funding from their respective municipality's annual operating budget, and the average percentage for the fire service operating costs is 7.71% of the average Canadian municipal annual operating budget. In terms of capital budget, CAFC data found smaller jurisdictions face larger per capita annual capital budget costs simply because again these smaller communities do not have the depth of population to share capital budget expenditures that are dependent upon the locality's population. Consequently, while the average per capita capital budget cost is \$ 17.80, it is the rural grouping which dramatically drove up that average figure as the other three groupings had significantly lower average per capita annual capital budget costs.

2.2 The Three Types of Dominant Services Provided

Examination of the data emanating from within the CAFC data collection group determined that Canadian fire service providers respond mainly to three distinct call classifications, those being to Fires, to EMS calls, and to Other calls which includes specialty rescue, HazMat, false alarms, and miscellaneous incident responses. The breakdown in service demand is as displayed by the data in Table 2:

Table 2: 2018 Annual Call Volume Responses Percentage Breakdown				
Group	Fire	EMS	Other	
Rural	22.96%	31.68%	45.36%	
Small Urban	16.62%	61.21%	22.17%	
Urban	16.44%	52.51%	31.05%	
Metropolitan	14.43%	46.91%	38.66%	

While the percentage for Canadian fire service providers' response to active fire events constitutes the original historical response criteria, a five-year average of 17.61% of all calls can be attributed to this type of response. Conversely, Canadian fire service providers responded to EMS calls for an average

of 48.08% of the total calls generated. And in terms in the annual increase for service based upon call volumes, on average and based upon data collected by the CAFC, Canadian fire service providers saw an increase of 4.31% in their total call volumes from the year 2017 to the year 2018, an upward five-year trend that continues from the year 2014.

2.3 The Recruitment and Retention Challenge

Based upon interviews conducted by the CAFC with member fire service providers, the single most constantly recognized challenge that most, if not all, Canadian fire departments face moving forward is staff recruitment and retention. This is especially pertinent in an industry where 83.36% of fire departments are completely volunteer. However, the problem also exists in career departments for other reasons.

To operate an effective fire service provider, communities must develop a department composed of well trained and appropriately certified firefighters. As the service demand paradigm changes and as the educational and practical workload steadily increases, the need to train and certify staff in effective firefighting practices and in the maintenance of EMS designations requires a considerable



time and effort commitment by not only cross trained firefighter EMS practitioners, but by all firefighters. Simultaneously for fire services to provide the specialty rescue services for example such as hazardous materials response, auto extrication, water and ice rescue, fire fighters must attain rescue technician status to ensure they can effectively provide the expertise necessary to engage in various rescue operations in a safe manner not only for those being rescued, but also for the benefit of the rescue team. The time commitment required today of Volunteer and POC firefighters cannot be over emphasized.

Interviews conducted by the CAFC also found that departments that initiate a strong and viable program to attract and retain volunteers and/or POC firefighters through various incentive strategies have been successful to developing pools of a dedicated and ultimately content firefighter pool.

The issue of firefighters attaining the training and certification to enhance their capabilities only to leave the department shortly thereafter to move to a different department is also an issue presently

facing many Canadian fire departments. There are many fire colleges in Canada offering programming by which firefighter candidates can acquire the skillsets required to apply for many of Canada's career fire departments. Consequently, many Volunteer and/or POC fire departments as well as smaller and medium Career or Composite departments also offer the training required to attain the necessary certifications. Unfortunately, on many occasions once a firefighter has acquired these certifications, these firefighters apply to larger fire departments travelling on differing career path. The problem then becomes a continuous cycle whereby smaller departments become a resource for larger fire department staffing requirements incurring considerable cost and unfair financial loss to these smaller communities.

2.4 Physical and Mental Health

While insistence upon more rigid firefighter training requirements by the appropriate authorities of most provincial jurisdictions has ultimately created a better trained firefighter skilled in effective fire mitigation strategy while simultaneously operating more safely in an incredibly dangerous environment, the topic of firefighter wellbeing has certainly taken to the forefront as one of the most important issues the Canadian fire service presently faces. This focus upon firefighter wellbeing has taken two distinctly different routes in the attainment of the ultimate goal of ensuring the vibrant and healthy wellbeing of Canada's firefighters.

"Not any one department can afford to do it all. Sharing in cooperation of abilities and equipment will benefit who we serve and not be self-serving."



Chief Brian Hunter, Fire Chief, Simonds Fire - Rescue

With the growing recognition of occupational cancer awareness, most Canadian fire service providers have adopted fire hygiene protocols to protect firefighters from prolonged exposure to the carcinogenic materials found on the fire ground scene. Many departments have adopted or are in the process of adopting safer working practices to protect their firefighters through innovative industrial hygiene practices to minimize exposure. The Canadian fire service leads the world in the protection of all firefighters through fire related cancer research and most importantly in the creation and implementation of cancer presumption legislation to protect all Canadian firefighters. The expertise demonstrated by prominent leaders of the Canadian fire service in conjunction with the International Association of Fire Fighters in the education of government officials throughout the world on cancer awareness and protection is unparalleled with Canada exhibiting leadership as one of the first and only country to have presumptive legislation in all provincial and territorial jurisdictions.

A more recent phenomenon centres upon the high rates of post-traumatic stress disorder (PTSD) found within membership ranks of the fire service and the ramifications of the subsequent treatment strategies presently being developed to combat this issue. Without a doubt, firefighters similar to



police officers and members of the Canadian military, are constantly exposed to horrific events that eventually build and affect the wellbeing of the individual firefighter. Many fire departments are committing considerable resources to recognizing and then combatting this issue which has a major impact upon the fire service. Hence the reason for including this very real major issue in this report to promote further awareness.

"When referring to financial demands, we are just chasing our tails."

Chief John Lane, Fire & Paramedic Chief, Winnipeg Fire Paramedic Service



2.5 Operating Budgets

Without a doubt, the most prominent pressure point as indicated by 87% of all Canadian fire service providers interviewed by the CAFC centers upon the harsh realities surrounding their respective Fire Department Annual Operating Budget. The recent economic downturn predominantly in the resource sector has had a gigantic impact upon the economy of many Canadian provinces and especially that of the province of Alberta and in the Canadian Maritimes. Maintaining budgets to a relatively constant annual inflationary rate of approximately 2.00% has serious economic ramifications if the price of Canada's natural resources is under attack. The severity of this issue is compounded by the fact that service demand for all Canadian fire service providers submitting data to the CAFC found a trending five year cumulative increase of 16.88% in the annual demand for service. Past practices to counter lower than realistically required budgetary increases has resulted in a situation whereby fire service assets such as apparatus and rescue equipment has not been effectively and efficiently replaced to meet the steadily increasing demand for service. Consequently, an era of tax austerity has had a cumulative effect that many fire service providers cannot easily recover from especially as departments are expected to "do more for less". To succeed in an era where service demand is constantly evolving and subsequently continuously growing especially in the essential delivery of such services of EMS to an aging population, budgets must keep pace with demand or eventually the system could fail. Hence the reason why so many leaders in Canada's fire service have found shrinking Operating Budgets in relation to service demand to be their primary Pressure Point.

3. The Consequences of Inaction

The working environment firefighters face on a daily basis has dramatically changed over the last few years with a heavy infusion of firearms coupled with the emergence of more powerful drugs such as methamphetamine. This generation of Canadian firefighters are routinely being exposed to hazards once never imagined, and fire service providers have had to react. Consequently, it is not unusual to see firefighters responding to emergency incidents wearing body armour, another predicament of a changing world.

3.1 Small Risk or Catastrophic Impact?

Communities often hope and expect that disasters and emergencies won't occur with any frequency. This can lead to confounding small risk with catastrophic impact. If we do not plan and resource response capacity, the consequence can be disastrous from a human, financial, social, emotional, and moral perspective. It can shut down a community. As such, perhaps rather than planning on the size of risk, we need to plan on the size of impact. To this end, several best practices in community risk assessment are available. This requires municipalities to listen and hear what their local experts are recommending. The National Fire Protection Agency has an important guideline for community risk assessment. We encourage anyone responsible for public safety to become familiar with it.

3.2 Canada's First Line Response to the Consequences of Innovation

As Canada invests in social, technological, chemical, and construction innovations, it's essential to keep in mind that firefighters or all hazard responders, will be the first to experience the consequences of these innovations if and when they fail. The Canadian Association of Fire Chiefs is asking the federal government to ensure that there are adequate and sufficient training considerations in Canada's innovation agenda. This can apply to anything from agriculture to construction, and rail safety to hazardous materials.

3.3 Fire Departments During the Pandemic

During the current COVID-19 pandemic, as during the previous SARS, H1N1 and MERS pandemics, it remains particularly important to understand that firefighters are part of a tiered medical response. They need the same personal protective equipment and vaccine considerations as healthcare workers. The risk of this blind spot is important to note because healthcare planning and negotiation with the federal government is done provincially, where the majority of provincial healthcare workers are accounted for. Firefighters are most often under municipal jurisdiction.

3.4 Protecting Local Economies

Several studies have been completed in major cities such as Montreal, Phoenix, Sherbrooke, Levis, and Edmonton tracing the number of jobs and financial loss preserved by rapid fire service response to commercial business fires. For example, in Phoenix, the fire department's response to 42 commercial fires saved the potential loss of 6,951 jobs, \$650M in revenues, and \$30M in potentially lost state taxes. In Levis, the fire departments' response to 11 commercial fires, saved 695 jobs and \$63.5M in economic impact. In Sherbrooke, 11 fire responses saved 1,917 jobs and \$368M in revenues. These studies are available. Each has strengths and weakness in the methodology. However, the message is the same. While commercial fires will account for only a small percentage of a fire department's response, the economic impact is easily quantifiable and far greater than the cost of the fire service itself.



3.5 Managing the Carbon Footprint of Communities

The National Fire Protection Association, a major source of international best fire service industry practices, has developed a tool called ENCANA which can be used to assess the carbon footprint of various types of fires. Edmonton tested the usage of this tool and was able to demonstrate that in response to 10 fire events, there was a savings of 66,514 tonnes of carbon dioxide (CO²) which is approximately 63.2% of the total risk of greenhouse gases emissions due to no intervention. In the case of these 10 events that were evaluated during this project, it was found that the economic value of the associated environmental damage, specifically CO² equivalent had a potential of \$3,151,725 at risk of which Edmonton was able to theoretically save \$1,989,123 when considering a \$30 per tonne price for CO².

4. What Can Be Done Municipally, Provincially and Federally?

We believe that all levels of government must recognize that fire departments are more than just about the flames and consider appropriate risk assessment. They are all hazard respondents, including as part of a tiered medical response under normal and pandemic conditions. Many fire departments contain the region's emergency management response capacity. Since they are local, they are often on scene before industrial, federal, military or provincial resources. They are national resources.

The CAFC continues to recommend that the federal government consider a structure like the US Federal Emergency Management Administration and its US Fire Administration that can systems approach to fire sector planning in Canada. This might include everything from data, to training to recruiting, keeping up with innovation, to priority vaccine administration.

5. Conclusion

Ironically, the fire service has been fondly teased with the overused expression *"150 years of tradition unimpeded by progress"*. This couldn't be further from the reality of a sector that is called upon to respond to the issues of the day. When the call for diversity, water and ice rescue, incident command, EMS provision, HazMat response, community emergency preparedness, technical rescue, and innovation are added to the more traditional mixture of community fire education, effective fire prevention, risk assessment, and operational firefighting capacity, the Canadian fire service Likewise, when faced with budgetary pressure, recruitment and retention matters, economic conditions, firefighter wellbeing considerations and the paradigm of global warming, the Canadian fire service leadership must prove to be nimble, adaptive, and quickly responsive. By aligning mandates, resources and looking further into the future.



Members of the Redefining Fire Task Group

Members	Department	Location
Broderick Moore	City of Leduc Fire Services	Leduc, AB
Rob Evans	Redwood Meadows Emergency Services	Redwood Meadows, AB
Chad Cooper	The City Of Flin Flon	Flin Flon, MB
Michael Boyle	Kennebecasis Valley Fire Department	Rothesay, NB
Ihor Holowczynsky	Winnipeg Fire Paramedic Service	Winnipeg, MB
Daniel Perron	MRC de Marguerite d'Youville	Verchères, QC
Allan Ball	Retired	Millarville, AB
Jeremy Inglis	Fort Erie Fire Department	Fort Erie, ON
Dustin Curry	Tumbler Ridge Fire Department	Tumbler Ridge, BC
Don Enns	Consultant and Primary Author	
Anabel Therrien	Manager of Membership Services and Special Projects, CAFC	Ottawa, ON
Teresa Agyemang	Partnerships, CAFC	Ottawa, ON
Tina Saryeddine	Executive Director, CAFC	Ottawa, ON

Acknowledgements

The CAFC gratefully acknowledges all of the fire departments that were involved in this study. They include the departments in: Flin Flon, MB; Tumbler Ridge, BC; Kannabecasis Valley Fire Department, NB; Leduc, AB; Kelowna, BC; Calgary, AB; Ottawa, ON; Montreal, QC; and Winnipeg, MB.



21stCENTURY Fire and Emergency Services















Center _{for} Public Safety Excellence[®]

Acknowledgments

Thank you to the entire Subject Matter Expert group and the CPSE and ICMA staff that brought their experience, insight, and dedication to the development of this white paper.

Co-Chairs

- Randy Bruegman, CFO, FIFIReE (ret) Fire Chief, Anaheim Fire & Rescue, CA
- Pat Martel, ICMA-CM, (ret) City Manager, Daly City, CA

CPSE Members

- Micheal Despain, CFO, Fire Chief, Lincoln Fire & Rescue, NE
- Casey Grant, P.E., (ret) Executive Director, NFPA Research Foundation
- Sam Pena, Fire Chief, Houston Fire Department, TX
- Trisha Wolford, CFO, FM, Fire Chief, Anne Arundel Fire Department, MD

ICMA Members

- JJ Allen, City Manager, Clearfield City, UT
- Mike Boynton, Town Administrator, Medway, MA
- Tom Harmer, ICMA-CM, Town Manager, Longboat Key, FL
- Melissa Stevenson Diaz, City Manager, Redwood City, CA

Staff Contacts:

- Preet Bassi, CAE, Chief Executive Officer, Center for Public Safety Excellence
- Tad McGalliard, Director, Research and Development, International City/County
 Management Association

Center for Public Safety Excellence | CPSE | Chantilly, VA | www.cpse.org

International City/County Management Association | ICMA | Washington, DC | www.icma.org

Table of Contents

Introduction	2
White Paper Development Process	
Critical Issue A: RE-IDENTIFICATION	9
Critical Issue B: CULTURE	11
Critical Issue C: ROBUST USE OF DATA	13
Critical Issue D: HEALTH AND WELLNESS	16
Critical Issue E: PARTNERSHIPS	19
Critical Issue F: SUSTAINABILITY	21
Critical Issue G: TECHNOLOGY	25
Critical Issue H: INCLUSIVENESS	27
What the Future May Hold	29
Next Steps	

Introduction

The changing role of local government and its impact on the 21st Century Fire and Emergency Services

As the role of the federal government shifts away from responding to everyday needs, local governments have also begun addressing such issues as climate change, affordable housing, homelessness, immigration, the opioid epidemic, and behavioral health. This reality has led local fire and emergency services to become the health and safety net for communities. The DNA of fire departments is to respond to EVERYTHING and help EVERYTIME. While fires may be diminishing due to better engineering, codes, and enforcement along with an increased focus on community risk reduction activities, calls for service are up for every department. These calls are for help, and the calls received today are much boarder in scope. The services required often fall outside the traditional scope of fire and emergency services. Yet these departments are uniquely positioned to respond to such calls. This paper outlines several critical issues that are impacting local governments today and others that will have an effect over the course of the next three decades. Additionally, it outlines initiatives that local government and the

local response agency will need to consider to remain viable in the future. The objective is to remain relevant for our jurisdictions, have the greatest impact in a rapidly changing environment, be sustainable, and address the needs of the whole community — its residents, businesses, governing body, and the personnel who will be tasked with carrying out the mission.

The speed of change

Regardless of how long you have been a part of a community – whether serving in local government, living there, or owning a business there – if you reflect on the changes you have witnessed, you will agree that the speed of life has transformed dramatically. A reflective look shows just how much the fire and emergency services have evolved in just the last two decades. From the equipment in use, new applications in technology, changes in the workforce, use of social media, the speed of information, and the shift and "The whole 20th century, because we've been speeding up to this point, is equivalent to 20 years of progress at today's rate of progress, and we'll make another 20 years of progress at today's rate of progress equal to the whole 20th century in the next 14 years, and then we'll do it again in seven years. And because of the explosive power of exponential growth, the 21st century will be equivalent to 20,000 years of progress at today's rate of progress, which is a thousand times greater than the 20th century, which was no slouch to change."

Ray Kurzweil, American Author, Inventor, and Futurist increase in the calls responded to -- all have made for a dramatic difference as we transformed into the 21st century fire and emergency services.

The political dynamic at all levels of government in the past, while still challenging, was less polarized and much more collegial than exists today. This shift has resulted in organizations needing to position their efforts at times as much to address political dynamics as to do what is best for the community.

In the 21st century fire and emergency services are destined to experience much more change than the last several generations. Along with this rapid change, there are several critical global issues that will have long-term impact not only on the fire and emergency services but on local government as well. Thus, the purpose of this white paper is to not only spur dialog around these critical issues, but also to motivate local government to prepare and position their organizations for these anticipated changes. If organizations hope to maintain their effectiveness and remain sustainable in the future, they must act today to address these issues and develop the organizational bandwidth needed to resolve them.

Co-Chairs Statement

It has been our honor to co-chair the 21st Century Fire and Emergency Services White Paper on behalf of the International City/County Mangers Association and the Center for Public Safety Excellence. With more than 70 years of experience in local government between us, we bring a depth of perspective in the role and the importance of local government to every resident, visitor, and those passing through a local community. In the course of our careers, we have experienced a significant amount of change and realize the importance of this white paper to the future of the fire and emergency services.

This white paper is a culmination of several years of discussion between our two organizations and more than two years of work that included seven focus groups at national and regional conferences and two online surveys. Combined these efforts provided more than 1,200 responses from labor, fire department leadership, and city/county managers. That information was coalesced by a group of subject matter experts (SME)

comprised of city managers, fire chiefs, and associated industry professionals to provide the structure for this white paper.

It is our hope that this white paper stirs debate, creates dialogue, and promotes the critical conversations needed about the changes facing our next generation of leaders -- not only in the fire and emergency services but also in the entirety of local government. While local government leaders have always faced change, it has never been greater, more rapid, or occuring within an more unforgiving political environment.

This white paper outlines eight emerging issues that will have either positive or negative impacts on local government and the fire and emergency services, depending on how they are handled now and in the future. Two critical themes have emerged that must be addressed today to provide a healthy and sustainable environment for the future.

- First, the past strategies of deferring conclusive action on critical issues with short-term solutions and leaving them for the next set of leadership is not a sustainable strategy for the future. To continue to do so will worsen the eventual correction(s) that will have to be made.
- Second, we must begin recruiting talent with the mindset, skill sets, and resolve to help build a core organizational culture that can adapt and respond to rapid changes and that are not vested in a 20th century fire service paradigm or antiquated local government bureaucracy.

While there are challenges, the next 30 years hold great potential to refine and improve how services are provided at the local level. It is our hope that this white paper will help achieve that result.

Representing the Center for Public Safety Excellence

Chief Randy R. Bruegman (Retired), CFO, FIFIReE

Representing the International City/County Management Association

City Manager Pat Martel (Retired), ICMA-CM

White Paper Development Process

The SME group did not work in a vacuum in developing the white paper. From the onset, the importance of engaging numerous and diverse voices was repeatedly expressed. Seven in-person feedback sessions were held between January and May 2019. Coupled with the two web surveys,

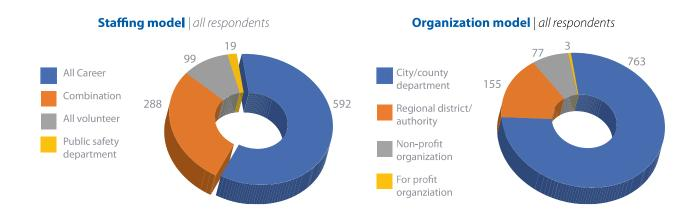
this generated feedback from more 1,200 fire and emergency services professionals and local government management professionals.

- January 2019 International Association of Fire Fighters Affiliates Leadership Training Symposium, Los Angeles, CA
- February 2019 ICMA Southeast Regional Conference, Greenville, SC
- March 2019 CPSE Excellence Conference, Garden Grove, CA
- March 2019 ICMA West Coast Regional Conference, Reno, NV
- March 2019 ICMA Mountain Plains Regional Conference, Omaha, NE



- April 2019 ICMA Northeast Regional Conference, New Brunswick, NJ
- May 2019 ICMA Midwest Regional Conference, Evanston, IL

In the web surveys administered by both CPSE and ICMA, identical patterns for fire and emergency services organization and staffing models emerged.

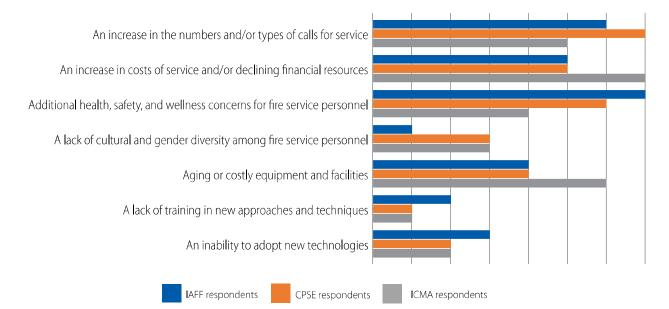


Expected future challenges for the fire and emergency services

Attendees at the IAFF feedback session were asked the same question as CPSE and ICMA survey respondents: Thinking about the fire and emergency services in your community, what are some of the major challenges that you expect your department to face in the future? While the exact order of the provided challenges differed among the groups, three expected future challenges rose to the top for ICMA groups – an increase in the number and/or type of calls for service, an increase in costs of service and/or declining financial resources, additional health, safety, and wellness concerns for fire and emergency services personnel.

The SME group saw an interesting connection between the highest rated future challenge of all three groups. CPSE respondents noted increased demand for services as the top future challenge, while ICMA respondents were most concerned with how to continue to supply fire and emergency services in an era of increased costs and declining financial resources. The IAFF respondents indicated that health, safety, and wellness of fire and emergency services personnel would be most impacted in the future.

Comparison of expected future challenges



How can the fire and emergency services innovate and be sustainable?

The three most important ways to facilitate a culture of innovation in the fire and emergency services were the same for both CPSE and ICMA respondents. During the IAFF feedback session, attendees were asked what changes in skills would be necessary for the fire and emergency services in the future. An overall increase in training emerged as a major theme during the inperson feedback session. Specific examples of training varied from enhanced medical training focused on new drugs and techniques, to increased decontamination training, and training with and on new technologies (e.g. virtual reality-based scenarios, unmanned aerial vehicles, and electric/hybrid vehicles). A frequent response for necessary future skills were leadership skills -- ranging from public speaking, program development, strategic thinking, and research.

Three most important ways to facilitate a culture of innovation in the fire and emergency services

Encouraging greater use of data to assess and use of analytics to solve complex community problems Ensuring that the services are up to date on the latest professional education, training, and credentialing Creating a spirit of partnership between the fire and emergency services and local government management

Given the unique perspectives of IAFF, CPSE, and ICMA respondents, the SME group was not surprised to learn that, when asked to select the three most important changes the fire and emergency services must implement to remain viable in the future, responses

from the three groups began to diverge. While the environments they work in are identical, the changes impacting them are similar, and they agree on the ability of the fire and emergency services to innovate, their specific solutions were very different.

Most important changes to be implemented

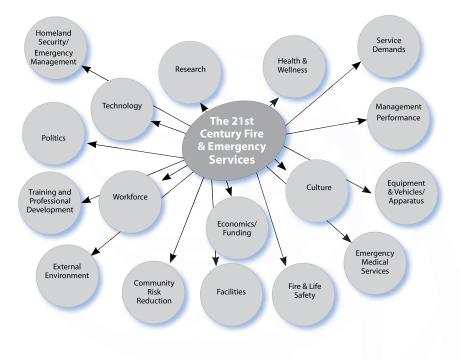
	IAFF	CPSE	ICMA
1	Increasing awareness and resources dedicated to personnel health and wellness	Identifying and implementing community risk reduction efforts	Researching and implementing alternative service delivery options
2	Increasing professional development opportunities for personnel	Increasing usage of data and data analytics	Identifying new partnership opportunities with neighboring jurisdictions and private and/or nonprofit organizations
3	Researching and implementing time and life- saving technologies	Fostering a culture of innovation in the department and among personnel	Fostering a culture of innovation in the department and among personnel

Forces Impacting the 21st Century Fire and Emergency Services

When we began the process of creating a vision for the fire and emergency services in 2050, the SME group began to brainstorm the specific factors having significant impacts today and how they could change the profession's appearance in 30 years. Over the last decade, local governments have witnessed an emerging set of issues including changing political dynamics within the community we serve, new expectations from the electorate, a demand for greater transparency, and a continual shifting of services from the federal and state level to local government. These dynamics have realigned the services we provide. The following graphic illustrates the initial brainstorm of factors that are impacting the 21st century fire and emergency services today and will continue to do so into the foreseeable future. While each will individually impact the fire and emergency services of the future, collectively these create the most change this profession has ever seen.

As the SME group investigated each area of influence, eight overarching themes emerged. These are areas of such importance that each individually, or collectively, will create significant stresses and shocks within the existing fire and emergency services. The SMEs reviewed the survey and in-person sessions feedback and determined that the feedback could be categorized into eight critical issues for the fire and emergency services in the next 30 years. These critical issues demand attention if the fire and emergency services is to thrive in the future:

- 1. Re-identification of the fire and emergency services
- 2. Culture of the profession
- 3. The robust use of data
- 4. Health and wellness threats
- 5. Opportunities for partnerships
- 6. Sustainability challenges
- 7. Technology advancements and adoption
- 8. Inclusiveness of the fire and emergency services



Initial brainstorm of factors



Forces impacting the 21st Century Fire and Emergency Services

CRITICAL ISSUE A: RE-IDENTIFICATION



Re-identification is the action of establishing a new identity for the fire and emergency services. Today, most agencies that respond to medical emergencies, fires, rescues, and many other types of calls still carry the legacy name "fire department." The fact is that for most agencies, fire response is less than 5 percent of the call types to which they respond. As the fire and emergency services begin to expand their services into mobile integrated health care, and many other related service deliveries, the legacy name fire department may no longer be relevant. While reidentification is not uncommon in the corporate world, this will be an emotional issue for this profession. Even so, creating a new identity is essential for the service to remain relevant and sustainable.

Initiative 1: Celebrate the heritage of the fire and emergency services while recognizing that services provided have evolved and will continue to experience significant changes over the next 30 years.

Strategies:

- 1. Explore changes to agency names to better reflect the services provided.
- 2. Engage storytellers and fire and emergency services experts who can provide a modern perspective of the adaptability of the fire and emergency services.
- 3. Recognize that the fire and emergency services are well positioned to be the hub of service delivery outside the typical emergency response system.
- 4. Establish focus on the community as the organizational priority.
- 5. Implement risk reduction, medical and injury prevention, and related social service support efforts for their community.

Actions

• Exalt and reward internal and external activities that support risk reduction and medical and injury prevention efforts.

- Establish messaging strategies for clarifying and supporting the role of first responders in addressing risk reduction, medical and injury prevention, and social services support.
- Set agency goals and strategies to reduce the number of 911 emergency calls, which reduces risk to the community and the first responder.
- 6. Provide for better service to the customer, through the deployment of personnel with the appropriate skills needed for the service(s) to be provided. For example, use advanced medical providers, social workers, mental health professionals, and other support service providers as a component of an agency's resource deployment.

Case Study: Mesa Fire & Medical Department (MFMD)

Location: Mesa, AZ

Coverage Area: 511,000 residents over 138 square miles

No. of Employees: 561

Annual Calls for Service: 68,000



With more than 75 percent of calls for service being medical in nature, in 2012 the department re-identified itself by changing its name to Mesa Fire & Medical Department. Building from this name change, MFMD began reidentifying itself in additional ways. These include deploying smaller medical response units, partnering with crisis counselors to staff a behavioral health unit, and coordinating regular immunization clinics that provide free vaccinations to the insured. MFMD has developed a community outreach division focused on reducing non-emergency 911 calls by providing education and social services. This division conducts such varied functions as training children on CPR, safe driving, and installing grab bars in homes.

CRITICAL ISSUE B: CULTURE

Culture is often defined as the learned behavior patterns of people – including what they think, say, do, value, and feel. Professional culture is the pervasive values, beliefs, and attitudes that characterize a profession and influence how it operates. The culture of the fire and emergency services is built upon a strong legacy and is steeped in tradition. These traditions are deeply engrained in the way services are provided, the image of the fire and emergency services, beliefs about how it should look, and in many cases, who should be included. The culture often drives decisions that are counter intuitive to what is best for the long-term health of the organization or the provision of better services to the customer. At its worst, the focus on tradition results in resistance to change, adaptation, and/or innovation. This creates a tremendous risk for the emergency services over the next 30 years, as we are entering a period of time which will undoubtably be an era of rapid change. Successful organizations will be able to adapt quickly, try new things, be willing to fail, and be accountable for the outcomes the organization needs to achieve.

In the private sector or local government, agility will be the new capital for organizations as we move into the next three decades. As W. Edwards Deming once stated, "It is not necessary to change.

Survival is not mandatory." This is a great reminder that all organizations are vulnerable if they fail to adapt to their changing environment. As we look to the future, the rate of change will be faster than ever, and culture will play a significant part in an organization's ability to sustain through such a period of rapid change.



Initiative 1: Enhance alignment between community, elected officials, management, labor/volunteer representatives, and overall workforce.

Strategies:

- Create a process that allows for goal setting, strategic planning, and periodic feedback by all stakeholders of the community and the members of the organization.
- 2. Encourage regular communication between all stakeholders on strategic issues, while continuing to address operational issues through the established chain of command.
- 3. Embrace the differences in generational understanding and approach to issues to be successful in addressing

the opportunities and challenges that will face organizations in the future.

- 4. Foster alignment between the community, elected officials, management, labor/volunteer representatives, and the overall workforce to create a culture of inclusion, adaptability, and innovation.
- 5. Establish a mechanism within the agency to monitor and promote cultural awareness and sensitivity reflective of the culture of the community served.

Initiative 2: Promote an organizational environment that is adaptable, open to change, innovative, and focused on continuous improvement.

Strategies:

- 1. Select and promote leaders and managers in the organization who model the desired organizational behavior of self-assessment and continuous improvement.
- 2. Encourage members of the organization to be engaged in outside organizations, both professional and community based.
- 3. Adopt a philosophy that promotes seeking out the best industry practices of other professional organizations and establish a process by which

the organization can evaluate those practices and implement those that are relevant in their own organization to improve performance.

- 4. Develop an organizational culture that embraces continuous improvement for the organization and its employees.
- 5. Recruit and hire employees who demonstrate the necessary knowledge, skill sets, and abilities to develop an effective and innovative organizational environment.

Initiative 3: Establish organizational expectations for employee education, credentialing, and continued professional development.

Strategies:

- Encourage and provide incentives for personal growth through a comprehensive organizational professional development plan that includes training and education, that is incorporated into the requirements for promotion to leadership positions, and that results in the increased professionalism of the fire and emergency services.
- 2. Develop a professional mentoring process to assist individuals in creating and achieving their professional development plan.
- Develop a reverse mentoring program where new employees engage with senior leadership to familiarize them with the latest technologies and thought processes of the emerging workforce and community.
- 4. Establish a process to continually assess the skills, knowledge, and abilities needed by the organizational workforce to meet the changing community demands for service, to meet the external challenges placing pressures on the organization, and to help address the changes and innovation that are occurring or will need to occur in the agency.

Case Study: Charleston Fire Department (CFD)

Location: Charleston, SC

Coverage Area: 150,000 residents over 104 square miles

No. of Employees: 401

Annual Calls for Service: 24,000

Serving one of the most historic cities in the United States, CFD is steeped in a rich history and tradition. An unfortunate part of its history is the 2007 Sofa Super Store fire that resulted in the line of duty deaths (LODD) of nine CFD firefighters. Since then CFD strategies have taken two distinct paths: those that advance the modern fire department and those that reinforce what it means to be a CFD firefighter. A recent recruit class was tasked with researching every LODD in the department's history, CFD has become a leader in incident command, fire tactics, and regional partnerships through strong strategic planning and a focus on constant improvement. Such traditions as company pride and badge pinning ceremonies remain integral to CFD's culture.



CRITICAL ISSUE C: ROBUST USE OF DATA

Data are individual units of information. In analytical processes, data are represented by variables. Although the terms data, information, and knowledge are often used interchangeably, each has a distinct meaning. While there have been significant improvements in data use during the last 20 years, the fire and emergency services have just scratched the surface of the full potential of using data effectively to manage daily operations and make decisions based on an agency's desired outcomes. Available data is often limited due to the poor documentation of an incident by the officer responsible for filling out the report. The exception to that is medical response, which requires substantially greater documentation due to medical and legal oversight. Therefore, establishing systems to ensure collection and management of quality data is critical if it is to be used effectively. Over the next 30 years, the amount of data available to the profession will transform the way the service operates, not only in emergencies, but in all the services provided. Smart cities, smart buildings, medical biometrics, artificial intelligence, predictive analytics, and real-time streaming insights into data are all on the horizon along with many others not yet imagined. Just think of where data use was 30 years ago and where it is today. We can only imagine what it will be like in 30 years. However, if the fire and emergency services hope to harness the true power of data, there has to be a transformation of mindset and culture to leverage data for effective decision making.

Initiative 1: Utilize quality data for evidence-based decision making to assess and produce the best outcomes.

Strategies:

- Educate and develop accountability for company officers, field inspectors, educators, and others deployed to capture the appropriate data at the incident to provide information that can be analyzed to achieve the organization's desired outcomes.
- 2. Champion a federal requirement that all fire and emergency services agencies regardless of size and structure be required to complete a National Fire Incident Reporting Systems (NFIRS) report for each call and submit to the state or federal government.
- 3. Champion a substantial update to NFIRS to become a more relevant and technologically robust system or

replace it with another system capable of integrating with new innovative data systems to provide advance analytics, and support evidence-based decision making, built upon the receipt of quality data for local agencies.

- 4. Leverage technology(s) to assure real-time data capture and analytics that provide insights for use by fire departments at the local level.
- 5. Assure a process is in place to track physical and traumatic event exposure(s) for all response personnel.

Initiative 2: Implement advanced data analytics to make informed decisions.

Strategies:

- Employ advanced analytics to assist in making predictive and prescriptive decisions that are focused on the outcomes the agency is trying to achieve.
- 2. Cultivate a data-driven culture that utilizes data insights to modify strategies, deployment models, and programs.
- 3. Ensure departmental personnel are aware of public disclosure laws, rules, and best practices in providing

data to other organizations, the media, and the general public.

- 4. Establish best practices for data cleansing and for tracking data access to safeguard its integrity.
- 5. Establish clear roles and responsibilities among city data managers, private-sector data collection entities, and records management software (RMS) companies.
- 6. Establish a clear definition of the data ownership the agency produces.

Initiative 3: Develop comprehensive records management systems (RMS) to collect and analyze data effectively.

Strategies:

- Urge RMS vendors to design systems that bring together all data needs in the agency into an integrated platform, that can provide analytical evaluation for the data collected toward the outcomes trying to be achieved by the agency.
- Establish data warehousing best practices for collecting data from multiple data sources, including RMS, for complete and faster data analysis.
- 3. Require department IT managers to use best practices and transmission law(s) relevant to cybersecurity, data collection, and storage.

Initiative 4: Focus on developing outcome-based data for all measurable operations and functions within the organization.

Strategies:

- 1. Develop an outcome-based performance measurement system consisting of four elements:
 - The goals of the agency to support the health and welfare of the community.
 - The performance metrics relevant to the goals the agency is trying to achieve
 - The benchmark level of performance the agency is striving to achieve.

- The consequences for the agency and the community being served if the goals are not met.
- 2. Use aggregated data to inform and improve system performance.
- 3. Champion legislative changes to allow for sharing of patient data between hospitals and responding agencies and encourage interagency cooperation to promote the evaluation of patient outcomes based upon the entirety of the response to that patient.

Case Study:

Edmonton Fire Rescue Service (EFRS)

Location: Edmonton, AB

Coverage Area: 972,000 residents over 303 square miles

No. of Employees: 1,300

Annual Calls for Service: 55,000



Combining incident data with non-fire databases (such as census and other demographic information) EFRS has harnessed insights to guide planning, development, and community risk reduction. EFRS conducted longitudinal analysis of river rescue operations before and after the closure of a station located along the North Saskatchewan River. Highlighting the negative impact on the outcomes of the rescues following the closure compelled the City Council to reopen the previously closed station. Cross referencing of response data with fire investigator's data has determined the locations for EFRS' smoke alarm program. EFRS robust use of data has aided other governmental entities namely the geocoding of overdose events and naloxone administration by firefighters for the provincial government showing the impact of recently opened supervised consumption services.

CRITICAL ISSUE D: HEALTH AND WELLNESS

The increase in emergency responder health concerns including post-traumatic stress (PTSD/ PTSI), and other health related problems is a critical issue for the profession. Daily exposures in the fire and emergency services include sleep disruption and deprivation, the continual witnessing of tragic events, and exposures to toxic environments. These exposures are all contributing factors to the increased cancer rates in firefighters and their predisposition to many health-related issues and psychiatric disorders, including suicide. To understand the interrelationship of all these factors and their impact on response personnel will require research specifically directed at fire and emergency personnel, necessitated by the fact that similar research conducted in other professions will likely be discounted and not be accepted by the 21st century fire and emergency services. While use of battle-worn gear has been a source of pride for many in the service and is embedded in the tradition and culture of the profession, it has contributed to extended exposure to toxins and many of the health-related issues experienced by fire and emergency services personnel. As such, decontamination plays a vital role in protecting fire and emergency services personnel and their long-term health. The focus for decontamination goes beyond the emergency scene and includes all the transport mechanisms (e.g., personal protective equipment (PPE), hand tools, hose, and apparatus) and facilities where exposure is intensified because of

extended time frames and other exposure pathways (e.g., respiratory, dermal, and digestive). Further, there is a real concern that personnel are bringing contaminants outside of fire stations and exposing friends and family members. A prime example is the volunteer firefighter who, because of limited agency resources, takes gear home to be cleaned, cross contaminating their personal vehicles and home washing machines.



Initiative 1: Champion research on the health impacts specific to the fire and emergency services to evaluate the health risk of consecutive hours worked, sleep disruption, and the impacts on employee health.

Strategies:

- Conduct research on the impacts of current work cycles on the health of the workforce and the impacts of sleep deprivation and sleep hygiene on the longterm health of the individual and their cognitive abilities while on duty.
- 2. Utilize the results of that research to make any needed operating policy changes, incorporate research results into appropriate standards, and pursue potential legislative changes to protect the health of the workforce.

Initiative 2: Proactively address the increased mental health challenge(s) facing the fire and emergency services.

Strategies:

- Engage outside professional assistance to allow employees a confidential process to seek assistance for themselves or family members who may be struggling with mental health concerns.
- 2. Embrace an organizational atmosphere that removes the stigma and barriers for those seeking mental health assistance while safeguarding employee confidentiality.
- 3. Develop organizational processes that protect the confidentiality of what an employee is being treated for, while alerting the agency to any recommended restrictions to the employee's essential job functions and assignments.

- 4. Develop a comprehensive plan to address the need for employee assistance in those situations that warrant immediate intervention.
- Develop on-going mental health assessments for emergency responders to promote early recognition of developing mental health issues aligned with a mental health assistance process if issues are detected.
- Develop pre-employment hiring processes that provide for professional mental health pre-screening of candidates to avoid exposure for those that are highly susceptible to post-traumatic stress.

Initiative 3: Adopt and support fitness and wellness best practices throughout the whole organization and incorporate this philosophy in every aspect of operations.

Strategies:

- 1. Institutionalize employee wellness and fitness into the culture, practices, operational procedures, and training practices of the organization.
- 2. Provide structured support to maintain a healthy workforce.
- 3. Evaluate the level of fitness of each employee, and for those found to be unfit, assist employees in attaining a proper fitness level. If unsuccessful, address the issue with the employee.

Initiative 4: Ensure ongoing physical fitness and wellness requirements are standardized, adopted, and used within every department.

Strategies:

- 1. Adopt physical performance and annual fitness testing requirements for fire and emergency services employees to ensure the responder can safely do the job without injury or risk to their health.
- 2. Once these policies are developed, engage the workforce to adopt and implement strategies that will be employed by the agency.

Initiative 5: Continue research toward the development of comprehensive decontamination procedures for the fire and emergency services.

Strategies:

- 1. Address the traditional culture of the profession that promotes the wearing of soiled gear and transform it to one that sees it as contamination.
- 2. Conduct continued research to develop a comprehensive approach to reducing exposures, the best method(s) for decontamination, and periodic

testing to help ensure a safer environment for the workforce.

3. Use research to develop best practices, comprehensive standards, and potentially, new legislation to protect the workforce.

Initiative 6: Urge personal protective equipment (PPE) manufacturers to develop new PPE and bio-metric sensors to ensure effectiveness, reduce equipment weight, and provide for the enhanced ability to monitor the physiologic health and stress markers for personnel during response to an incident.

Strategies:

- Urge the PPE manufactures to develop a more effective ensemble that offers the protection needed and reduces the weight.
- 2. Champion the research and development of technologies to monitor the physiological health indicators of personnel during incident response and to determine when those indicators indicate personnel are at risk.
- 3. Urge PPE manufactures to design a more comprehensive ensemble for wildland firefighting that provides for better protection of personnel.
- 4. Provide recognition awards to manufacturers and vendors that make meaningful improvements to PPE.
- 5. Challenge the existing practice of allowing the PPE manufacturing industry to vote on standards that affect their business while recognizing their input is critical to the design of the PPE.

Case Study: Broward Sheriff Fire Rescue and Emergency Services Department (Broward)

Location: Fort Lauderdale, FL

Coverage Area: 1.95 million residents over 1,323 square miles

No. of Employees: 775

Annual Calls for Service: 50,000

Broward formalized its health and wellness initiatives under a division chief of health and safety. A departmental joint occupational safety and health committee meets bi-monthly to discuss safety issues and concerns. Broward conducts mandatory biannual Life Scan physicals for all personnel. Numerous exposure reduction steps, such as use of particulate filtration/blocking structural firefighting protective hoods and synthetic radio straps, issuance of post exposure reduction decontamination kits, and deployment of "healthy cab" initiatives, have been implemented by Broward. All front-line personnel have been issued ballistic protection. Working with the local University of Miami Sylvester Cancer Center, Broward has participated in a research project for the education and reduction of cancer exposures.



CRITICAL ISSUE E: PARTNERSHIPS

A partnership is often thought to be a form of business, where two or more people come together to share ownership, responsibility, and profits from a given business venture. In every community across our nation, a partnership exists between the fire and emergency services and the general public that is built upon a shared commitment to the health and safety of its residents. The fire and emergency services are in an enviable position in communities, as they are well positioned to be the hub of service provision for many supporting services already found within their community, and that align with organization's core mission. The importance of this has been clearly proven during homeland security threats, through the interagency cooperation, intelligence sharing, and joint response to those events by law enforcement and the fire and emergency services. There are significant opportunities to create partnerships with allied health care, mental and behavioral health providers, and various social service agencies to leverage the talents of each agency with a focus on improving service to the community. Too often agencies respond multiple times to the same individual who calls 911 as their only known access for assistance, when the need is truly not an emergency, but could be met by

another service provider in the community. Over the next 30 years, the fire and emergency services will need to partner with related service providers to create a local response network that can provide a host of services under the umbrella of a multifaceted organization, if it hopes to meet the needs of the community served.



Initiative 1: Acknowledge the need to work with a wide range of partners to serve the community and develop local strategies to create new approaches to providing services more effectively.

Strategies:

- Inventory and leverage the allied services

 (law enforcement, health, social services, nongovernmental organizations) in the community to provide more effective and efficient services.
- 2. Partner with insurers and health providers to innovate existing response strategies, improve patient outcomes, and reduce system costs.

Initiative 2: Promote a symbiotic relationship with other internal departments and outside agencies that are routinely allied responders to an incident.

Strategies:

- Routinely meet, train, develop standardized operational response plans, and share real-time intelligence of what is happening in communities with allied responders to increase response capability and coordination during a homeland security event.
- 2. Develop goals and outcomes with a wide array of agency stakeholders, both internally and externally, to meet the objective of providing for a safe and healthy community.
- 3. Promote regular communication between all stakeholders on strategic issues, while continuing to handle operational issues through the established chain of command.
- 4. Develop opportunities for stakeholders to appreciate the roles and responsibilities of all other stakeholders toward better alignment of service delivery.

Initiative 3: Continue to expand community emergency response capabilities.

Strategies:

- Promote individual and neighborhood self-sufficiency though existing programs (e.g. community emergency response teams, the radio amateur civil emergency service, volunteers in patrol, and senior Medicare patrol volunteers) to create greater resiliency in the community.
- 2. Focus on creating personal accountability in preparation for community-wide emergencies.
- 3. Identify and support community functions that are critical for recovering from and adapting to community-wide disasters.

Case Study: Rockford Fire Department (RFD)

Location: Rockford, IL

Coverage area: 147,000 residents over 65 square miles

No. of Employees: 318

Annual Calls for Service: 29,000



Identifying the increase in EMS calls and understanding that collaboration would benefit the department and community, RFD partnered with Swedish American Health System to develop a mobile integrated health (MIH) program. Twelve patients with chronic illnesses were selected for the 2015 pilot. As a result, ER visits were reduced by 54 percent, hospital admissions by 28 percent, and ambulance transports by 38 percent for this group. Enrollment in the program has grown with visits, admissions, readmissions, and transports continuing to be reduced. The MIH program scope expanded through a partnership with Winnebago County Health Department to train community members to recognize opioid overdoses and treat with them naloxone kits. In a one-year period, 1,500 people were trained, and more than 1,200 naloxone kits were distributed.

CRITICAL ISSUE F: SUSTAINABILITY

Sustainability is often defined as meeting the needs of the present without compromising the ability of future generations to meet their needs. The concept of sustainability has three pillars: economic, environmental, and social. If we look through the lens of local government today, there are reasons to be concerned that local government may not be sustainable in the future. Many agencies across the United States are struggling with the cost to provide services at the levels needed to meet a growing population, an aging population, and a population with changing service demands. Those cost pressures are exacerbated by unfunded pension costs along with and the cost to maintain and replace aging infrastructure and response vehicles. Shifting responsibilities from federal and state governments to the local level have forced many local government to balance ever growing service demands with funding available within their jurisdiction. This will be an on-going issue and will necessitate doing business differently in the future, not only in the fire and emergency services but throughout all services provided by local government as well.

The volunteer fire service has struggled in the last decade in many parts of the United States to recruit and retain enough volunteers to provide adequate services. With the mission of providing services to more than 70 percent of U.S. jurisdictions, volunteer recruitment and retention is becoming a national problem.



Today business, government, and society are learning from the science of change that they must recreate themselves even when they would like to believe the old way of business will go on forever. As Peter Drucker put it, "the best way to predict the future is to create it." The future of the fire and emergency services will rest upon those who are in it. If the fire and emergency services hope to sustain itself in the future, it must be willing to redesign itself and address the issues that are having a negative impact on the service today. Failure to address these issues will lead to what author Max Bazerman calls "predictable surprises." Predictable surprises are those events or outcomes that catch us by surprise, yet both were predictable and preventable. If this occurs, the fire and emergency services will be placed at risk to continue to be the community's safety net. Ultimately, local government will be faced with making difficult choices about how to provide the services needed and the level of services to be provided. That is why the issue of sustainability is so important and must be addressed now, rather than being left to the next generation of leaders to resolve.

Initiative 1: Address aging fire and emergency services vehicles and building structures.

Strategies:

- Establish a comprehensive building renewal and replacement plan and provide the needed funding to address the short- and long-term community needs.
- 2. Urge the architectural profession and equipment manufacturing industry to anticipate and plan

for the future designs needed by the fire and emergency services to address changes in response and deployment methods, building constructions, building densities, road infrastructure, and SMART cities and SMART building design.

Initiative 2: Reconsider and revamp current deployment methods.

Strategies:

- 1. Ensure response protocols and opportunities for consolidation are explored to ensure effectiveness of service delivery is balanced with cost efficiency.
- 2. Adopt staffing models based on statistically known call demand factors, such as time of day, special events, and seasonal changes while maintaining an adequate baseline deployment required to meet the health and safety needs of the community and employees.
- 3. Evaluate consolidation of seldom used specialty and single-purpose pieces of equipment to maintain effective cost management and capacity of those services for the threat environment that exists within the jurisdiction.
- 4. Develop a better understanding of community needs and their changing demands for services so as to modify the service delivery model(s) to meet them.

Initiative 3: Develop sustainable pension model.

Strategy:

1. Promote collaboration between labor groups, local government, and state government to ensure existing pension financial commitments are met

while ensuring adequate service levels within the communities being served.

Initiative 4: Adopt and implement a community risk reduction strategy

Strategies:

- Embrace a comprehensive strategy to minimize incidents and, if an incident does occur, to minimize the impact on the people, the community, and the emergency responder.
- Adopt the concepts outlined in "Vision 20/20 National Strategies for Fire Loss Prevention," and incorporate these recommendations into the daily agency operation to minimize the impacts to the community and emergency responders.
- Develop strategies locally and nationally that reduce risk through proper vegetation management, designing new fixed fire protection systems that can be used in wildland urban interface, and zoning

changes that prohibit building in the wildland urban interface.

- 4. Embrace the use of fire sprinkler technology in all buildings through the rapid adoption of codes and ordinances at the federal, state, and local government levels to dramatically reduce the incidence of deadly and costly fires.
- 5. Urge the sprinkler industry to develop a more costeffective means to retrofit existing buildings with sprinklers or other fire suppressant technology.
- 6. Develop standards and a tiered code methodology that would support a phased in retrofit plan for existing buildings.

Initiative 5: Improve resource allocation by focusing on the outcomes trying to be achieved.

Strategy:

- 1. Evaluate resource allocation using department response data.
- 2. Alter deployment methods to assure better outcomes and desired services levels for communities including EMS, community paramedicine, or increased prevention efforts.

Initiative 6: Examine fixed costs associated with current delivery models and associated contracts.

Strategy:

1. Negotiate labor contracts with the flexibility to promote innovation in service delivery and servicing models, while still providing a fair and equitable wage,

benefit, and pension package for the workforce that is economically sustainable.

Initiative 7: Explore public/private partnership opportunities.

Strategies:

- Solicit success stories and best practices of effective public/private partnerships related to capital investments and operating costs.
- 2. Create, maintain, and regularly update a national repository of best practices available to all agencies at no cost.

Initiative 8: Research strategies to assist communities in sustaining their volunteer fire and emergency services or, if needed, how to transition to a new model.

Strategy:

1. Champion the establishment of a federal commission to develop a national plan of action to ensure

volunteer fire and emergency services agencies remain viable in the future.

Initiative 9: Dramatically revamp the fire and emergency services education and training model to provide the needed skill sets, knowledge, and abilities required for the anticipated changes in the future and to remain current with the application of emerging technologies.

Strategy:

- Urge academic institutions to develop the means to speed up their course development model and to be able to quickly adapt and develop new courses that will be required to sustain the needed workforce skill sets.
- 2. Encourage academia to use of state-of-the-art technology to meet the educational learning styles of future generations.

Case Study: South Metro Fire Rescue (SMFR)

Location: Centennial, CO

Coverage area: 540,000 residents over 287 square miles No. of Employees: 716

Annual Calls for Service: 45,000



Serving 12 municipalities and unincorporated areas of three counties, SMFR has addressed the critical issue of sustainability. A 2016 merger with Parker Fire Protection District lowered the mill levy saving taxpayers \$11.2 million over 3 years. An upcoming merger with Cunningham Fire Protection District will result in additional savings of \$4.7 million. Consolidating dispatch centers and adopting more efficient coverage models has delivered better service to the community with SMFR rated as an ISO Class 1. Funding is now available for staffing community risk reduction efforts that in turn lead to a reduction in demand for service. Enhanced community connectivity and less susceptibility to changing politics has permitted SMFR to adopt long-term strategic initiatives furthering its sustainability.

CRITICAL ISSUE G: TECHNOLOGY

Futurist Ray Kurzweil's predictions about trends in technological advance, which have been correct 86 percent of the time, are widely used by governments and large companies to prepare for the future. He has predicted that every 12 to 18 months computers will double their capabilities along with the information technologies that use them. Among his predictions are that in five years, we will experience 32 times more technological advancement, and in 10 years,

a thousand times more. It is hard to imagine what that will translate to for the 21st century fire and emergency services, but it will undoubtedly change the way the local response agencies are doing business today.

Initiative 1: Adapt to and leverage rapidly evolving technology to improve service delivery.

Strategies:

- 1. Anticipate that artificial intelligence, smart technology, and robotics will shape future service delivery dramatically in the next 30 years and will change response methods requiring a new skill set and strategic processes for fire and emergency services agencies.
- 2. Leverage technology developed for other applications, professions, and purposes for use by

emergency responders (e.g., robotics for the military, training simulation tools for the gaming industry, aviation flight simulation) to provide for better response and training.

3. Develop data sharing between departments/agencies that could benefit from shared applications and hardware, thus reducing the silos of data information in order to improve services.

Initiative 2: Develop a change mindset to help anticipate and support appropriate use of emerging technology and encourage the development of new technologies.

Strategies:

 Champion the United States Fire Administration, in concert with other national organizations, to develop a fire advanced research challenge to promote application of technology developments for use in the emergency services through proof of concept and competitive challenges, similar to the Defense Advanced Research Projects Agency (DARPA) challenge utilized by the Department of Defense.

 Coordinate national organizations to recognize and celebrate successful applications of emerging technology and help to spur future innovation at a more rapid pace for the fire and emergency services.

Case Study: City of Lenexa Fire Department (LFD)

Location: Lenexa, KS

Coverage Area: 50,000 residents over 34 square miles

No. of Employees: 96

Annual Calls for Service: 6,300



On the cutting edge of technology adoption, LFD received a FAA Certificate of Waiver or Authorization (COA) for Unmanned Aircraft Systems (UAS) in 2014. The COA permits LFD to use several UAS for aerial viewing and videography of both apparatus and personnel. LFD has utilized UAS for such varied activities as wildland hot-spot recognition, fire investigation, incident mission, and recruit training review. LFD requires interconnected smoke detectors in all new home-based day cares and permits Bluetooth detectors in older properties. Both configurations result in faster alerting of LFD to fire incidents in these high-risk properties. To protect its personnel, LFD has experimented with a waterproof arm band transmitter for its recruits monitoring their biometrics and pushing notifications during adverse situations.

CRITICAL ISSUE H: INCLUSIVENESS

Communities served have continued to become more diverse in their culture, languages spoken, and norms. The workforce of many fire and emergency services agencies no longer reflect the people they serve. A workforce demographic that mirrors the community make-up helps to build trust with the community and promotes a better understanding by the agency. While

firefighting is now a relatively small part of what agencies do, it is the most technically and physically demanding. Many fire departments are working with underrepresented groups to prepare them for the rigorous testing processes of joining the fire and emergency services. If the fire and emergency services hope to attract the right workforce to deliver the services conducted, then changes in culture and current perceptions are necessary to achieve more representative service.



Initiative 1: Make it an organizational priority to recruit, select, and promote members who reflect the demographic makeup of the community they serve.

Strategies:

- 1. Remove economic barriers to candidates desiring to participate in the fire and emergency services.
- 2. Remove social barriers to candidates desiring to participate in the fire and emergency services.
- 3. Remove non-validated physical ability barriers for candidates desiring to participate in the fire and emergency services.
- 4. Create pathways to attract, prepare, and hire underrepresented personnel into the fire and emergency services.
- 5. Establish an agency goal for the optimal demographic make-up of the agency.
- 6. Develop a plan to achieve that optimal goal for the agency within a specified time period.

Initiative 2: Understand the community characteristics, culture, and diversity that exist and determine the most appropriate way to serve and interact with all community members.

Strategies:

- 1. Provide opportunities for employees to engage with various community groups.
- 2. Promote cultural understanding and humility within the workforce to increase the quality of interactions and the services provided to the community.
- 3. Engage the community in helping to develop cultural humility within the agency.
- 4. Involve the community in agency decisions that affect them.

Case Study: Hartford Fire Department (HFD)

Location: Hartford, CT

Coverage Area: 124,000 residents over 17 square miles

No. of Employees: 361

Annual Calls for Service: 30,000

A majority-minority community, Hartford's residents are 44 percent Hispanic, 35 percent African American, 15 percent White, and 3 percent



Asian. Striving to be a more inclusive fire department to better serve their diverse community, HFD has adopted strategies focused on enhanced two-way communication, team building, and fostering a department identity while permitting individuality. Meetings with all affinity groups allowed the chief to discuss challenge and concerns. These groups included the Emerald Society (Irish), Latin Society of Firefighters (Latino/Hispanic), Phoenix Society (African American), St. Florian Society (Italian), and Women in Fire & Emergency Services. Wide department representation on health and safety, strategic planning, and apparatus committees along with involvement of members in the development of HFD's first professional development program led to a greater sense of inclusion. Custom-designed company logos are permitted on apparatus while intra-mural activities bring together the entire department.

What the Future May Hold

The responder of the future and how agencies deploy available resources will likely differ significantly from today's fire and emergency services system of response. While the system will have to rely on a strong core response team to adequately respond to emergency situations, the responder of the future will likely come from a variety of disciplines, with varying education, certifications, and training to provide the array of needed services to their community.

Calling 911 may result in dispatching units to an emergency response or deploying an advanced medical provider, a social worker, a behavioral health specialist, community risk reduction officer, or other specialist who can provide the most appropriate set of skills needed by the caller. The fire and emergency services must be prepared to play a much larger role in the health and welfare of the community and anticipate that there will be a variety of specialists that make up the response team, creating a larger network of professionals that are deemed first responders.

Technologies and robust data analytics will have dramatic impacts on society, the workplace, and the fire and emergency services and will create a time of substantial organizational transformation. As smart cities develop during the next 30 years, the amount of data readily available to local government, the response agency, and the citizen will be substantial. Data will drive decisions as local governments focus to deliver better services, promote economic growth, and provide for a safe and healthy community. But to do so will require a new way of thinking for most local governments and the agencies that work with in them. The quickly advancing fields of automation and artificial intelligence will most certainly revolutionize every aspect of human life and are already making an impact on everything from military strategy to medical procedures. As robots take over increasingly complex tasks, new forms of human-machine interaction will emerge, and the structure of both industry and

society will evolve to accommodate this emerging and symbiotic relationship.

For this first time in history, we have five generations in the workforce. Two new generations are just entering: Gen Z and Gen Alpha. Gen Z is the first that is a true digital generation. This generation has been exposed to the internet, mobile systems, and social media from a very young age. They are hypercognitive, comfortable multitasking, and often have multiple devices in operation at the same time. Generation Alpha, also known as the iGeneration, are the first entirely born in the 21st century. This generation is set to be the most transformative generation yet. Alphas haven't just grown up with technology, they've been completely immersed in it since birth.

During the next 30 to 50 years, a nearly equal distribution of population bands will emerge. This will be a shift in global demographics and will undoubtably have dramatic impacts on the workplace and the workforce.

Whether it's a more diverse workforce, a more demanding community, a more complex response system, or a shift caused by societal changes, as we look to 2050, the fire and emergency services will look vastly different that it does today.

Next Steps

If you have been working in local government during the last decade, you have experienced some of the most dramatic shifts in how it operates. Whether it's the political dynamic, the elevated threshold for transparency, the lack of civility, or the demands placed on local government to provide more services, it has been a time of real change. As we look to the future, those dynamics may continue, but other forces of change will emerge, making the leading and managing of tomorrow's governmental system very exciting, very challenging, and very fast.

The more than 1,200 people that shared their vision for the 21st Century Fire and Emergency Services all agreed that the fire and emergency services is an integral local government function. However, they felt that changes will be needed in how these vital services will be provided. The subject matter experts and the CPSE and ICMA boards indicate that a collaborative effort will be needed to address the rapid societal changes coming and should include city/county managers, elected officials, community members, fire and emergency response leadership, and the representative workforce. The changes foreseen and the rate at which change may occur will undoubtably accelerate the transformation of the fire and emergency services. Thus, it is critical that we address the issues outlined in this white paper. We must begin today to position our agencies to be able to create an organizational DNA that can adapt quickly, embrace new technologies, and be open to unforeseen changes. These will need to be critical organizational characteristics if local government hopes to sustain the fire and emergency services so it can continue to serve as the health and safety net for our communities.

We invite local governments and institutions to begin addressing the initiatives and research efforts outlined in this white paper. It is our hope that national organizations, such as CPSE, ICMA, and others, will address the topics outlined in the critical issues and prepare their members to meet these challenges going forward.







Appendix 2

Mercury Executive Summary and Report - Joint Fire Fleet Services

"The Town of Georgina and the Town of East Gwillimbury Joint Fire Fleet Services Alternatives Assessment"

> Report No. ECSS2023-01 February 14, 2023 Total pages - 74

Executive Summary

Georgina and East Gwillimbury Joint Fire Fleet Services Alternatives Assessment

Background:

The purpose of this document is to provide a summary of the Town of Georgina and the Town of East Gwillimbury Joint Fire Fleet Services Alternatives Assessment, undertaken in collaboration with the Mercury Associates Inc. Mercury is the largest dedicated fleet management consulting firm in North America. Mercury's expertise includes assisting organizations with improving their fleet management practices, increasing operational safety and efficiency, optimizing asset utilization and reliability, and operating a cost competitive fleet operation. Mercury has some familiarity with Georgina's Operations and Infrastructure Department, Fleet Division, having undertaken work on their behalf in 2020.

The details to support this Summary are provided in Mercury's report entitled, "Towns of Georgina and East Gwillimbury, Study for Fire Fleet Services Alternatives Full Report" and dated, January Jan 17, 2023.

Current state:

- Georgina Fire and Rescue Services (GFRS) fleet is starting to be serviced by Georgina's Operations and Infrastructure Department, Fleet Division and by third-party fleet maintenance and repair providers; and
- East Gwillimbury Emergency and Community Safety Services (ECSS) vehicles are serviced by a third-party fleet maintenance provider.

Objectives:

The purpose of the study was to determine whether ECSS vehicles could also be serviced by Georgina's Fleet Division, and if so, would there be benefits for both departments. The study is limited to the maintenance and repair functions for the fire fleet assets in the Town of East Gwillimbury and the Town of Georgina, while the Towns' overall fleets are considered for context. The main objectives include the exploration of cost efficiency through economies of scale and improved service levels and quality.

Key project components are:

- Establish the current mode of operation (CMO) for both Towns;
- Develop options or scenarios for future mode of operation (FMO);
- Compare and contrast the FMO options and identify the most optimal option;
- Identify impacted areas highlighting the critical success factors for the FMO option; and
- Provide conclusions and recommendations for the FMO.

Staffing Requirements for Fire Fleets:

• Workforce (number of technicians) determined by calculating total required demand hours (workload) based on Vehicle Equivalent Unit (VEUs) and projected technician tolerance levels (i.e., annual demand hours per technician):

	Georgina Fleet Including Fire Fleet	Georgina Fire Fleet	East Gwillimbury Fire Fleet	Subtotal for Two Fire Fleets	Total for Three Fleets
Number of active assets	268	24	25	49	293
Number of VEUs	406	103	89	192	495
Demand hours	4,872	1,236	1,062	2,298	5,934
Number of required technicians	3.4	0.9	0.7	1.6	4.1

- Currently, Georgina Fleet Services has two technicians and with the GFRS fleet migration to Fleet Division, there is a staffing shortage;
- It was indicated by Georgina that budget has been requested for one additional technician in 2023;
- Fire fleet maintenance and repair work migration to Georgina fleet services has just begun and a significant amount of work is still being sublet to external commercial vendors;
- Some maintenance and repair work for the Town fleet (i.e., not fire fleet) is also sublet; and
- The calculation indicates that at least two more technicians will be required for maintenance and repair work for the two fire fleets for work in-house.

Options for fire fleet maintenance and repair – Future Mode of Operation:

Options	Georgina	East Gwillimbury	Advantages	Disadvantages
1. Status Quo	 Continue with migration of Georgina fire fleet maintenance into the Operations and Infrastructures, Fleet Division Continue to utilize external vendors Continue with asset specifications that facilitate in-house maintenance and repairs 	 Continue with external vendors for fire fleet 	 One additional mechanic requested in 2023 budget No process or procedural change 	 Long downtimes Service quality not optimized and quality uncertainty Cost uncertainty Two drivers and long travel time to sublet vendor Time to empty asset/refill asset
2. Sublet Contract	 Leverage both fire fleet contract external vendo procurement process Ensure contract include agreement, e.g., turnar type, corrective measur right to inspect and auc Develop and conduct ve assurance methodology 	or(s) through a es service level ound times for work res, service quality, dit, etc. endor work quality	 Potential for higher priority with contracted vendor Cost certainty Service quality optimized 	 Up-front effort for the procurement process for contract Additional effort for quality assurance Active contract management required Long downtimes continue if established service levels cannot be met Time to empty asset/refill asset

Options		Georgina	E	ast Gwillimbury		Advantages		Disadvantages
3. Transition	•	Georgina Fleet Division manages East Gwillimbury maintenance and repairs Georgina Fleet Division uses some in- house and largely sublet vendors for East Gwillimbury fire fleet	•	Migrate East Gwillimbury fire fleet maintenance and repairs to Georgina Fleet Division - similar process to Georgina's fire fleet Use Work Order management system for maintenance and repairs workflow	•	Cost consistency and potential for reduction, if combined with Option 2 above Potential for reduced vehicle downtime especially for small and running repairs Downtime improvement Reduction in 2-drivers for delivery and pick- up Reduction in time to empty asset/refill asset	•	Additional mechanic and admin staffing System of Record and FMIS establishment Cost transfer process establishment Operating guidelines establishment
4. In-house maintenance and repairs (Final Future State)	•	Largely in-house work at Georgina Fleet Division facility with some sublet work for specialty repairs Stocked parts inventory and management for commonly used fire fleet parts		Provides vehicle and information for maintenance and repairs work Arranges for asset transportation to/from Georgina facility	•	Much more influence and control over work quality, prioritization, and scheduling Cost control Ability to set maintenance and repair priorities Downtime improvement Increased subject	•	Enhanced facility – significant modification or careful work planning for mix of light and heavy vehicles in facility at the same time. Facility enhancement is important for long-term efficiency. Additional mechanic and admin staffing System of Record and FMIS establishment

Options	Georgina	East Gwillimbury	Advantages	Disadvantages
			matter expertise for Fire apparatus	 Cost transfer process establishment Operating guidelines and service level establishment

Key success factors for in-house fire fleet maintenance and repair at Georgina fleet services:

Governance	Staffing	Facilities	Maintenance and Repairs Work Design and Management	Fleet Management Information System
Oversight, operating guidelines, service level agreements, business reviews and issue resolution	Bandwidth - need more technicians and a parts person at Georgina Fleet Division	Modifications to facility and/or work planning to accommodate Fire Fleets M&R. Facility enhancement is required for long-term efficiency	Preventative Maintenance program, Legislated Inspections – CVOR and NFPA; garage process and procedure improvement	One system of record for assets and enabling fleet workflows
Cost transfer (e.g., chargeback method and rate) from Georgina to East Gwillimbury, and invoicing (e.g., accounts payable and accounts receivable)	Technician - training, fire fleet knowledge and Emergency Vehicle Technician (EVT) qualifications	MTO certification for maintenance and repairs	Quality Assurance	Maintenance and repairs parts, labour, and sublet cost capture for rate plan development

Governance	Staffing	Facilities	Maintenance and Repairs Work Design and Management	Fleet Management Information System
Insurance considerations - East Gwillimbury vehicles at Georgina garage	Labour Union and Collective Agreement implications		Parts inventory and management	Management reports, ad-hoc reports, key performance indicators (KPIs) and maintenance and repairs performance management and metrics
Liability considerations, i.e., who is liable if vehicle is unsafe due to deficient maintenance and repairs			Warranty and recall management	Cost capture and billing for East Gwillimbury fire fleet

Significant cost elements for final future state:

- 1. <u>One-time costs:</u>
 - Fleet Maintenance Information System (FMIS) selection and implementation as the system of record for all fleets that Georgina Fleet Division maintains and repairs, and to facilitate garage workflows cost will depend on the chosen system and fleet functions to be implemented;
 - Facility enhancement for long-term efficiency;
 - Process and procedure improvement for Georgina's garage services;
 - Training for mechanics to have their EVT certification current cost for a 4-day course is \$650 USD per person; and
 - Parts management process development.

2. Ongoing costs:

- Additional technicians cost of 2 FTE of which budget has been requested for 1 FTE in 2023;
- Addition of a parts person at 0.5 FTE the same individual would do sublet management, service writing, and admin tasks for a full FTE role;
- Subscription or licence cost for the FMIS; and
- Ongoing training and professional development cost.

Anticipated Benefits:

- More control over work scheduling and quality when Fire Fleet work is done in-house.
- Economies of scale with both Fire Fleets and Georgina Town Fleet using the same garage services, the same external vendors and the same FMIS.
- Asset downtime reduction.
- Reduction in time to empty asset/refill fire asset.
- Improved negotiating position with external vendors due to larger quantity of assets to establish higher priority and service levels.
- Potential for external vendor cost reduction for both Town Fire Fleets.
- Reduction in time to empty/refill fire assets and for driving assets to an external vendor.

Next Steps:

- A stepped approach is recommended, and the four options provided herein are building blocks that ensure a migration path to the final future state in which Georgina Fleet Services largely does the M&R in-house for both Towns' Fire Fleets.
- A deeper dive for each step is required to develop the detailed implementation and transition plan. Key Performance Metrics (KPIs) and detailed Service Level Agreements between the two Towns can only be developed thereafter.
- Key success factors or enablers need to be developed and implemented as the Towns move towards the final future state. The core enablers such as staffing, FMIS implementation, and facility enhancement are time consuming and therefore, the planning work needs to be started well in advance.

Implementation Steps, Timeline and Level of Effort for Final Future State:

- The table below depicts a conceptual timeline and level of effort as Low (less than 3 months), Medium (3 to 6 months) and High (more than 6 months).
- Task details need to be developed for the Steps to refine the timelines and level of effort.
- A project management approach is recommended.
- Level of Effort column indicates whether Internal and/or External resources may be utilized.

	202	22 Q		20	23			20	024			20	25		Level of Effort
Steps															External (E)
	3	4	1	2	3	4	1	2	3	4	1	2	3	4	Internal (I)
Fire Fleet maintenance and repair alternatives															
study															E - Low
Budget request for additional mechanic for															
Georgina (completed)															
Budget request for Georgina garage facility minor															
upgrade (completed)															
Continue Georgina Fire Fleet migration to Fleet															I - Medium
Garage process improvement and work flow															
documents															I, E - Medium
Planning and execution to establish Sublet															
Contracts															I, E - Medium
Planning for FMIS and budget request															I, E - Low
Planning for Facility enhancement or new facility															
and budget request															I, E - Medium
Budget request for 1 mechanic and 1 parts/admin															
person															I - Low
Planning for East Gwillimbury Fire Fleet migration															
to Georgina Fleet Services															I, E - Medium
Development of cost transfer and invoicing															
method															I - Medium
Development of Georgina garage performance															
metrics															I, E - Medium
Development of operating guidelines and SLA															
between the two Towns															I, E - Medium
Start of East Gwillimbury Fire Fleet migration to															
Georgina Fleet Services															I - Medium
FMIS procurement															I, E - Medium
FMIS implementation as System of Record, and															
enabler of key work flows, cost transfer data files,															
KPIs, etc.															I <i>,</i> E - High
Facility enhancement															I, E - High
Completion of migration of Fire Fleets to															
Georgina Fleet Services															I - Medium





MERCURY

Towns of East Gwillimbury and Georgina

STUDY FOR FIRE FLEET SERVICES ALTERNATIVES

Final Report January 18, 2023

SUMMARY





Table of Contents

- Purpose
- Project Description
- Methodology
- Options for Fire Fleet Maintenance and Repair
- Key Success Factors
- Significant Cost Elements for the Final Future State
- Anticipated Benefits
- Conclusions and Recommendations
- Implementation Timeline and Level of Effort



Purpose

- The project objective includes an assessment of Georgina Fleet Services Division providing fleet maintenance and repair services for East Gwillimbury Fire and Emergency Fleet.
- The purpose of this project deliverable is to document the project team's findings, conclusions and recommendations.





Project Description

- Study is limited to the maintenance and repair functions for the Fire Fleet assets in the Towns of East Gwillimbury and Georgina while the Town Fleets are considered for context.
- Key project components are:
 - Establish the current mode of operation (CMO) for both Towns.
 - Develop options or scenarios for future mode of operation (FMO).
 - Compare and contrast the FMO options and identify the most optimal option.
 - ^o Identify impacted areas highlighting the critical success factors for the FMO option.
 - Provide conclusions and recommendations for the FMO.
- Objectives
 - Cost efficiency through economies of scale.
 - Improved service levels and quality.
- Compressed Project timeline:
 - Project initiation and kickoff on October 19, 2022.
 - Mercury Request for information was sent on October 23, 2022, and documents and data received as recently as December 20, 2022.
 - Mercury interviews with both Towns concluded on November 21, 2022.
 - Draft report provided for feedback from Towns' project working team on November 30, 2022.
 - Report revised and in-depth discussions were held on December 21, 2022 and on January 5, 2023.



Methodology

	Develop alternatives for future me	ode
 Fire Fleet inventory data normalized to Vehicle Equivalent Unit (VEU) to derive staffing requirements, and Cost per VEU. Establish current mode of operation for Fire Fleet maintenance and repair for both 	Considerations for future mode: •- Current situation and readiness for	Conclusions and recommendations
Georgina and East Gwillimbury. •Conduct facility assessment for Georgina and East Gwillimbury. •Gather qualitative benefits of Georgina	change to ensure success. - Status of required enablers, e.g., Fleet Management Information System (FMIS), facility, staffing, etc.	In-house maintenance and repair of Fire Fleets requires technology (FMIS) enabler, garage process improvements, facility enhancements.
Fire Fleet maintenance and repair migration to Fleet Services. •Develop Georgina and East Gwillimbury	 Practicability – difficulty, time requirement, budget requirement. Probability of success. 	Garage staffing of an additional two mechanics (one requested in 2023 budget), parts person/ admin.
Town Fleet context.	- Systematic building block approach to minimize wasted effort or work.	Parts stockroom for commonly used parts for Fire Fleets.
	Comparison of four options which can be standalone or used as migration steps: (1) Status Quo, (2) Sublet Contracts, (3) Transition, (4) In-house Final Future State.	Facility with 6 to 8 work bays are required for a total of 4 mechanics – the current 5 times 2 bays may suffice depending on the mix of light and heavy vehicles for maintenance and repair at a given time. For efficient operation, the facility needs to be enhanced for the long-term.



Staffing Requirements for Fire Fleets

Workforce (number of technicians) determined by calculating total required demand hours (workload) based on VEUs
and projected technician tolerance levels (i.e., annual demand hours per technician).

	Georgina Fleet Including Fire Fleet	Georgina Fire Fleet	East Gwillimbury Fire Fleet	Subtotal for Two Fire Fleets	Total for Three Fleets
# of Active Assets	268	24	25	49	293
# of VEUs	406	103	89	192	495
Demand Hours	4,872	1,236	1,062	2,298	5,934
# of Required Technicians	3.4	0.9	0.7	1.6	4.1

- Currently, Georgina Fleet Services has two technicians and with the Fire Fleet migration, there is a technician staffing shortage.
- Fire Fleet M&R work migration to Georgina Fleet Services has just begun and a significant amount of work is still being sublet to external commercial vendors.
- Some M&R work for the Town Fleet (i.e., not Fire Fleet) is also sublet¹.
- The calculation indicates that at least two more technicians² will be required for M&R work for the two Fire Fleets for work in-house.

² It was indicated by Georgina that budget has been requested for one technician in 2023.



¹ Findings documented in: *Georgina - Mercury Associates Fleet Diagnostic Review FINAL Report* 12092020

Options for Fire Fleet M&R – Future Mode of Operation (FMO)

Options	Georgina	East Gwillimbury	Advantages	Disadvantages
1. Status Quo	 Continue with migration of Georgina Fire Fleet into Fleet Services Continue to utilize external vendors Continue with asset specifications that facilitate in-house M&R 	 Continue with external vendors for Fire Fleet 	 One additional mechanic requested in 2023 budget No process or procedural change 	 Long downtimes Service quality not optimized and quality uncertainty Cost uncertainty Two drivers and long travel time to sublet vendor Time to empty asset/refill asset
2. Sublet Contract	 Leverage both Fire Fleet asset quare external vendor(s) through a procure Ensure contract includes service level turnaround times for work type, correservice quality, right to inspect and a Develop and conduct vendor work of methodology 	ement process /el agreement, e.g., ective measures, audit, etc.	 Potential for higher priority with contracted vendor Cost certainty Service quality optimized 	 Up-front effort for RFP and procurement process for contract Additional effort for quality assurance Active contract management required Long downtimes continue if established service levels cannot be met Time to empty asset/refill asset



Options for Fire Fleet M&R – FMO Cont'd

Options	Georgina	East Gwillimbury	Advantages	Disadvantages
3. Transition	 Fleet Services manages East Gwillimbury M&R Fleet Services uses some in-house and largely sublet vendors for East Gwillimbury Fire Fleet 	 Migrate East Gwillimbury Fire Fleet M&R to Georgina Fleet Services - similar process to Georgina's Fire Fleet Use Work Order management system for M&R workflow 	 Cost consistency and potential for reduction if combined with Option 2 Potential for reduced vehicle downtime especially for small and running repairs Downtime improvement Reduction in 2-drivers for delivery and pick-up Reduction in time to empty asset/refill asset 	 Additional mechanic and admin staffing System of Record and FMIS establishment Cost transfer process establishment Operating guidelines establishment
4. In-house M&R (Final Future State)	 Largely in-house work at Fleet Services facility with some sublet work for specialty repairs Stocked parts inventory and management for commonly used Fire Fleet parts 	 Provides vehicle and information for M&R work Arranges for asset transportation to/from Georgina facility 	 Much more influence and control over work quality, prioritization and scheduling Cost control Ability to set M&R priorities Downtime improvement Reduction in time to empty asset/refill asset Increased subject matter expertise for Fire apparatus 	 Enhanced facility – significant modification and/or careful work planning for mix of light and heavy vehicles in facility at the same time. Facility enhancement is important for long-term efficiency. Additional mechanic and admin staffing System of Record and FMIS establishment Cost transfer process establishment Operating guidelines and service level establishment



Key Success Factors for In-house M&R at Georgina Fleet Services

Governance	Staffing	Facilities	M&R Work Design and Management	FMIS
Oversight, operating guidelines, service level agreements, business reviews and issue resolution	Bandwidth - need more technicians and a parts person at Georgina Fleet Services	Modifications to facility and/or work planning to accommodate Fire Fleets M&R. Facility enhancement for long-term efficiency.	PM program, Legislated Inspections – CVOR and NFPA; garage process and procedure improvement	One system of record for assets and enabling fleet work flows
Cost transfer (e.g., chargeback method and rate) from Georgina to East Gwillimbury, and invoicing (e.g., accounts payable and accounts receivable)	Technician - training, Fire Fleet knowledge and EVT qualifications	MTO certification for M&R	Quality Assurance	M&R parts, labour, and sublet cost capture for rate plan development
Insurance considerations - East Gwillimbury vehicles at Georgina garage	Labour Union and CBA impact		Parts Inventory and Management	Management reports, ad hoc reports, key performance indicators (KPIs) and M&R performance management and metrics
Liability considerations, i.e., who is liable if vehicle is unsafe due to deficient M&R			Warranty and recall management	Cost capture and billing for East Gwillimbury Fire Fleet



Significant Cost Elements for Final Future State

One-time or Transition Cost

- FMIS selection and implementation as the system of record for all fleets that Georgina Fleet Services maintains and repairs, and to facilitate garage workflows – cost will depend on the chosen system and fleet functions to be implemented.
- Facility enhancement for long-term efficiency.
- Process and procedure improvement for Georgina's garage services.
- Training for mechanics to have their EVT certification – current cost for a 4-day course is \$650 USD per person.
- Parts management process development.

Ongoing Cost

- Additional technicians cost of 2 FTE of which budget has been requested for 1 FTE in 2023.
- Addition of a parts person at 0.5 FTE the same individual would do sublet management, service writing, and admin tasks for a full FTE role.
- Subscription or licence cost for the FMIS.
- Ongoing training and professional development cost.



Anticipated Benefits

- More control over work scheduling and quality when Fire Fleet work is done in-house.
- Economies of scale with both Fire Fleets and Georgina Town Fleet using the same garage services, the same external vendors and the same FMIS.
- Asset downtime reduction.
- Reduction in time to empty asset/refill fire asset.
- Improved negotiating position with external vendors due to larger quantity of assets to establish higher priority and service levels.
- Potential for external vendor cost reduction for both Town Fire Fleets.
- Reduction in time to empty/refill fire assets and for driving assets to an external vendor.





Conclusions and Recommendations

- Anticipated benefits from East Gwillimbury Fire Fleet M&R migration to Georgina Fleet Services similar to benefits seen by Georgina Fire Fleet.
- Benefits seen by Georgina Fire Fleet from migration:
 - Turn around times seem to be better, i.e., truck returns to service faster metrics not available.
 - Fire apparatus-related knowledge has increased in Fleet Services.
 - Frequently used parts are in stock for faster turn-around.
 - Fleet Services has direct input for apparatus specifications.
 - Similar Heavy Duty Trucks and the same OEM for aerials will lessen the learning curve.
- Georgina Fire Fleet migration to Fleet Services is in early stages with significant remaining work pertaining to
 process and procedure improvement and the need for enablers.
- Chargeback or cost transfer rates can only be developed once M&R cost capture is systematic and supporting back-up data can be made available with relative ease.
- A stepped approach is recommended and the options provided herein ensure a migration path to the final future state in which Georgina Fleet Services largely does the M&R in-house for both Towns' Fire Fleets.
- A deeper dive for each step is required to develop the detailed implementation and transition plan. Key
 Performance Metrics (KPIs) and detailed Service Level Agreements between the two Towns can only be
 developed thereafter.
- Key success factors or enablers need to be developed and implemented as the Towns move towards the final future state.





Implementation Timeline for Final Future State

- This table depicts a conceptual timeline and level of effort as Low (less than 3 months), Medium (3 to 6 months) and High (more than 6 months).
- Task details need to be developed for the Steps to refine the timelines and level of effort.
- A project management approach is recommended.
- Level of Effort column indicates whether Internal and/or External resources may be utilized.

Steps	2022 Q		2023				2024				2025				Level of Effort
	3	4	1	2	3	4	1	2	3	4	1	2	3	4	External (E) Internal (I)
Fire Fleet maintenance and repair alternatives study															E - Low
Budget request for additional mechanic for Georgina (completed)															
Budget request for Georgina garage facility minor upgrade (completed)															
Continue Georgina Fire Fleet migration to Fleet Services															I - Medium
Garage process improvement and work flow documents															I, E - Medium
Planning and execution to establish Sublet Contracts															I, E - Medium
Planning for FMIS and budget request															I, E - Low
Planning for Facility enhancement or new facility and budget request															I, E - Medium
Budget request for 1 additional mechanic and 1 parts/admin person															I - Low
Planning for East Gwillimbury Fire Fleet migration to Georgina Fleet Services															I, E - Medium
Development of cost transfer and invoicing method															I - Medium
Development of Georgina garage performance metrics															I, E - Medium
Development of operating guidelines and SLA between the two Towns															I, E - Medium
Start of East Gwillimbury Fire Fleet migration to Georgina Fleet Services															I - Medium
FMIS procurement															I, E - Medium
FMIS implementation as System of Record, and enabler of key work flows, cost															
transfer data files, KPIs, etc.															I, E - High
Facility enhancement															I, E - High
Completion of migration of Fire Fleets to Georgina Fleet Services															I - Medium



ATTACHMENT: DETAILED REPORT





Table of Contents

- Purpose
- Project Overview
 - Background and Objectives
 - Description
 - Approach and Deliverables
- Baseline Metrics for Fire Fleets
 - Georgina
 - East Gwillimbury
 - Staffing Requirements
- Current Mode of Operation for Fire Fleets
 - Maintenance and Repair Process
 - Facility

- Options for the Future Mode of Operation
 - Considerations for Options
 - Options
 - Key Success Factors for Final Future State
 - Anticipated Benefits for Final Future State
 - Cost
 - Conclusions and Recommendations
- Appendices
 - A: Interview Details
 - B: Georgina Fleet Metrics
 - C: East Gwillimbury Asset List and Downtime
 - D: About Mercury Associates, Inc.



Purpose

- The project objective includes an assessment of Georgina Fleet Services Division providing fleet maintenance and repair services for East Gwillimbury Fire and Emergency Fleet.
- The purpose of this project deliverable is to document the project team's findings, conclusions and recommendations.
- This document has been revised to address the feedback received from the Towns' project teams as of January 12, 2023.



PROJECT OVERVIEW





Project Background and Objectives

- As part of the overall assessment, the Towns of Georgina and East Gwillimbury are interested in assessing the impact of any potential fleet maintenance and repair (M&R) services that may be offered by Georgina Fleet Services Department for the East Gwillimbury Fire and Emergency Fleet including specialty apparatus, vehicles, and other support equipment.
- Project started on October 19th with a formal project kickoff meeting. Mercury sent the request for information for both Towns on October 23rd.
- The majority of documents and data received by the Mercury Team on or about November 11th and additional information and revised documents provided until Jan 9,2023 which are used for this document. Fleet data can change over time.
- Mercury interviews with both Towns concluded on Nov 21st with relevant personnel in East Gwillimbury and Georgina – interview details are provided in Appendix A.
- Previous Town of Georgina Diagnostic Review Report completed in 2020 by Mercury was leveraged for background.
- Objectives:
 - Cost efficiency through economies of scale.
 - Improved service levels and quality.



Project Description

- Study is limited to the Fire Fleet assets in the Towns of East Gwillimbury and Georgina while the Town Fleets are considered for context.
- Project scope examines fleet maintenance and repair functions only.
- Key project components:
 - Establish the current mode of operation (CMO) for both Towns.
 - Develop options or scenarios for future mode of operation (FMO).
 - Compare and contrast the FMO options and identify the most optimal option.
 - Identify impacted areas highlighting the critical success factors for the FMO option.





Approach and Deliverables

- Collaborative approach requiring Fire Chiefs and Deputy Chiefs, Fleet Directors, and other stakeholders' active involvement.
- Information collection for CMO through:
 - Review of documents and analysis of fleet inventory data received as recently as December 20, 2022.
 - Interviews with fleet management personnel and Fire Department representatives.
- Findings and conclusions presented in project report on November 30, 2022. Written feedback addressed.
- Full report review by project working team completed in two sessions: December 21, 2022 and January 12, 2023.
- Presentation document including an Executive Summary to Georgina and East Gwillimbury Senior Staff by December 28, 2022.
- Final Mercury deliverables and project closure January 18, 2023.



BASELINE METRICS FOR FIRE FLEETS





Georgina Fire Fleet Data

- Two Fleet Management Information Systems (FMIS) are being utilized
 - Fleet Services utilizes WorkTech™ Pearl as its FMIS which has Fire Fleet asset inventory along with the Town fleet assets (see Appendix B).
 - Maintenance and repair (M&R) cost by asset was not be provided.
 - ^o Fire Fleet uses *TargetSolutions*[™] for M&R work orders, however, M&R costs by asset were not provided.
- Work orders are not centralized in one system, i.e., Fleet Services cannot see M&R history for an asset for which the Work Order was in *TargetSolutions*. Complete M&R history is important for the mechanic to know warranty and recall work performed and to identify any rework/quality issues.
- Fire Fleet category costs were provided as follows (Source document: *Copy of Fire services budget history, November 4, 2022*):

		Actuals (\$)				Budget (\$)	
Fleet Expenses	2018	2019	2020	2021	2021	2022	
Internal Vehicle Maintenance	17,212	18,955	22,599	24,348	18,000	76,000	
Fuel-Vehicles	72,395	68,035	57,485	57,177	58,900		
Repairs	147,943	157,207	199,787	241,467	147,500	147,500	
Reserve for Fire Eqmt	474,900	474,900	474,900	529,700	529,700	529,700	
Total	712,450	719,097	754,771	852,692	754,100	753,200	



Georgina – Fire Fleet Profile

Count and percentage of active assets by Asset Type¹

Asset Type	Active Count	% of Active Fleet
Pickups	2	8%
Trailer	4	17%
HD Truck	11	46%
Sport Utility	5	21%
Watercraft	2	8%
Total	24	100%

¹ Source document, *Book 2, December 15, 2022* included fire fleet data, however, further granularity was provided by Georgia Fire directly, and it is shown in this table.

Vehicle Equivalent Unit (VEU)² for active assets by Asset Type

Asset Type	VEU Sum	% of Active Fleet
Pickups	3	3%
Trailer	4	3%
HD Truck	80	77%
Sport Utility	9	8%
Watercraft	8	8%
Total	103.0	100%

² Mercury uses an analytical technique based on the Vehicle Statistical Referencing System (VSRS). This technique allows us to compare statistics from diverse fleets by converting vehicle and equipment types to their equivalent in terms of the level of effort required to maintain a standard passenger sedan, which is used as a baseline and given a value of 1.0 Vehicle Equivalent Unit (VEU).





East Gwillimbury Fire Fleet Data

- Fire Fleet does not have or use an FMIS for work orders.
- Detailed asset level maintenance and repair information is not being captured and reported.
- Fleet cost information is summarized below (Source documents: Fleet Repair Variance Analysis 2020- Mercury, Fleet Repair Variance Analysis 2021- Mercury, Fleet Repair Variance Analysis 2022- Mercury, November 11, 2022).

	2020	2021	2022 YTD
Actual (\$)	200,007	170,861	163,372
Budget (\$)	42,235	50,000	100,000
Variance (\$)	(157,772)	(120,861)	(63,372)

- During an interview, it was indicated that the 2023 budget request will be increased to \$200,000.
- The Fire truck replacement cycle is 12 years and funding is reserved for such replacement.
- The other vehicles in the Fire Fleet are replaced dependent on vehicle age, odometer reading, and condition.



East Gwillimbury – Fire Fleet Profile

Count and percentage of active assets by Asset Type¹

Asset Type	Active Count	% of Active Fleet
HD Truck	10	40%
Pickups	8	32%
Trailer	4	16%
Carts (ATV and UTV)	2	8%
Van	1	4%
Total	25	100%

¹The Source Document, *Vehicle Information Listing - EG, November 11, 2022* was used to summarize the information shown in this table. Fleet data can vary over time.

Vehicle Equivalent Unit (VEU)² for active assets by Asset Type

Asset Type	VEU Sum	% of Active Fleet
HD Truck	71.0	80%
Pickups	12.0	14%
Trailer	2.0	2%
Carts (ATV and UTV)	2.0	2%
Van	1.5	2%
Total	88.5	100%



² Mercury uses an analytical technique based on the Vehicle Statistical Referencing System (VSRS). This technique allows us to compare statistics from diverse fleets by converting vehicle and equipment types to their equivalent in terms of the level of effort required to maintain a standard passenger sedan, which is used as a baseline and given a value of 1.0 Vehicle Equivalent Unit (VEU).

Georgina Fleet Employees (FTEs) and Fleet Size

	Georgina		
	Town Fleet Fire Flee		
FTE			
Director or Deputy	0.2	0.25	
Supervisor or Coordinator	1.0	0.0	
Mechanics	2.0	0	
Admin	0.5	0.2	
Active Asset Count	244	24	
VEU Count	305	103	

• Mercury estimated the VEU for each asset provided in the fleet inventory data to calculate the VEU Counts.





East Gwillimbury Fleet Employees (FTEs) and Fleet Size

	East Gwillimbury		
	Town Fleet Fire Flee		
FTE			
Director or Deputy	0.1	0.35	
Supervisor or Coordinator	1.0	0	
Mechanics	0	0	
Admin	0	0.15	
Active Asset Count	103	25	
VEU Count	128	88.5	

• Mercury estimated the VEU Count using vehicle and equipment Class Codes at a high level.



Staffing Requirements for Fire Fleets

• Workforce (number of technicians) determined by calculating total required demand hours (workload) based on VEUs and projected technician tolerance levels (i.e., annual demand hours per technician).

	Georgina Fleet Including Fire Fleet	Georgina Fire Fleet	East Gwillimbury Fire Fleet	Subtotal for Two Fire Fleets	Total for Three Fleets
# of Active Assets	268	24	25	49	293
# of VEUs	406	103	89	192	495
Demand Hours	4,872	1,236	1,062	2,298	5,934
# of Required Technicians	3.4	0.9	0.7	1.6	4.1

- Currently, Georgina Fleet Services has two technicians and with the Fire Fleet migration, there is a technician staffing shortage.
- Fire Fleet M&R work migration to Georgina Fleet Services has just begun and a significant amount of work is still being sublet to external commercial vendors.
- Some M&R work for the Town Fleet (i.e., not Fire Fleet) is also sublet¹.
- The calculation indicates that at least two more technicians² will be required for M&R work for the two Fire Fleets for work in-house.

¹ Findings documented in: *Georgina - Mercury Associates Fleet Diagnostic Review FINAL Report 12092020*

² It was indicated by Georgina that budget has been requested for one technician in 2023.





CURRENT MODE OF OPERATION FOR TOWN OF GEORGINA AND TOWN OF EAST GWILLIMBURY FIRE FLEETS





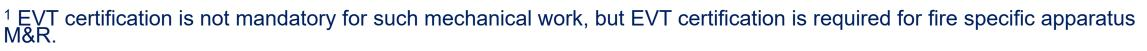
Georgina – Fire Fleet M&R Process

- M&R work is largely identified as a result of pre/post trip inspections.
- Fire staff creates a work order (WO) in *TargetSolutions* for M&R work. Fire staff determines whether the work will be performed by Georgina Fleet Services or an external vendor. Fleet Services has only recently started performing M&R services for the Fire Department.
 - Work assignment decision to use external vendor or Fleet Services is not clear and not documented.
- Fire Fleet asset database exists in *WorkTech* and in *TargetSolutions* and Work Orders are created as follows:
 - For external vendors, WO is created in *TargetSolutions*.
 - For inhouse work Georgina fleet services takes the information flag from TargetSolutions and creates a Fleet work order in WorkTech.
 - Fleet Services creates WO in *WorkTech.*
- No data exchange between the two systems -- Fleet Services would need to look up the WO in *TargetSolutions* for M&R history.
- An external vendor, comes in bi-monthly to conduct inspections and perform minor repairs, and some large repairs (e.g., pump).
- Three external vendors are used on a regular basis and some long downtime issues were reported.
- No vendor contracts, performance requirements, service level agreements, etc. are in place.



Georgina Fleet Services Role for Fire Fleet

- A recent endeavour is to migrate M&R for fire fleet assets from external vendors to Georgina's Fleet Services.
- Georgina has one Emergency Vehicle Technician (EVT).
- EVT provides input on specifications that facilitate in-house M&R.
- Fleet Services performs running repairs (i.e., quick repairs).
- Fleet Services performs mechanical repairs such as brake jobs¹.
- Fleet Services has performed warranty work in-house and invoiced the OEM for the costs of this work.
- Fleet Services occasionally performs small engine repairs only if mechanics have capacity.
- Fleet Services manages mechanical sublet work on behalf of Fire Fleet, e.g., Cummins for EGR, transmission work, etc.
- Some Fire Fleet parts are kept in stock at Fleet Services.
- It was indicated that the intention in 2023 is for Fleet Services to bear all Fire Fleet M&R costs.





Reported Improvements – Georgina Fire Fleet Migration to Fleet Services

- Turn around times seem to be better, i.e., truck returns to service faster metrics not available to support this viewpoint, however, anecdotal evidence would suggest significant positive result in that at times it is worth it for Fire staff to wait for a repair to be completed rather than travelling to drop-off and thereafter, travelling to pick-up the truck.
- Fire apparatus-related knowledge has increased in Fleet Services, i.e. for common repairs and required parts.
- Frequently used parts are in stock for faster turn-around.
- Reduction in two drivers to deliver asset to external vendor and time to empty and refill asset.
- Fleet Services provides input for apparatus specifications which might result in added costs, but the benefits are:
 - Reduction in M&R work through use of better components (i.e., a better and more durable coolant hose, chassis lubrication system, moisture ejectors).
 - Improved safety due to use of disc brakes.





East Gwillimbury – Fire Fleet M&R Process

- Fire Fleet M&R is sublet to an external vendor in Brampton, Ontario which is about an hour drive from East Gwillimbury.
 - Long downtimes reported (see Appendix C) using this approach Fire uses their own units that are not currently in use to maintain critical service numbers while the unit is at the Brampton shop.
 - Two drivers are needed to shuttle vehicles back and forth to the vendor.
 - Apparatus has to be changed out before sending an empty asset to the vendor and then again when the asset returns¹.
- Some minor fixes may be done by Queensville Fire personnel, but not routinized or planned.
 On-site small repairs can be scheduled with the vendor, but appointments are approximately 2 weeks out.

¹ In industry we typically see anywhere from 30 minutes to 2 hours depending on the level of change out.



East Gwillimbury – Town Fleet Services

- The Fleet Services facility is located in the newly built Operations Center. The facility is not staffed with a mechanic.
- Facility is not MTO (Ministry of Transportation Ontario) certified for CVOR (Commercial Vehicle Operator Registration) vehicles.
- Only running repairs are being done by the Fleet Coordinator who has a 310S (Sedan) and 310T (Truck) licence.
- No diagnostic tools are available. All M&R work requiring diagnostics are sublet to external vendors.
- As a new facility, fleet M&R infrastructure and work practices are currently under development and evolving.
- Approximately 80 percent of all M&R is sublet to external vendors.
- Fleet Services does not utilize an FMIS *Excel*[™] is used for fleet management.



Georgina Maintenance and Repair Facility

- Town of Georgina maintains its fleet at a single maintenance facility located at 25291 Warden Avenue ("Bell Haven Yard").
- The five-bay drive in/back out configured shop is approximately 500 square meters (5,400 square feet). Each bay can reportedly accommodate 2 light or 1 heavy vehicle.
- The facility sits on approximately 4.5 acres. A separate cold storage building and two material domes are also situated on the property.
- Most of the driving/parking/staging surface is hard-packed material or old asphalt/concrete surface. The remaining property is a grass field.





Georgina – Facility Cont'd

- The shop services all of the Town's vehicles and equipment that are not outsourced to local commercial vendors.
- The facility includes a maintenance and repair shop, tool room, two offices, two restrooms, a lunch/break room, and a mezzanine that is used for storage of parts, tires, and other seasonal tools, equipment, etc.
- A small area in the shop has been designated as a tire repair area.


- The shop air compressor is situated on the shop floor against an exterior wall.
- A small overhead gantry crane, a vehicle exhaust system, and a two-post vehicle lift are available in the shop.
- Natural light appears to be abundant through windows throughout the shop including the overhead garage doors.





Georgina – Facility Cont'd

- The effective bay sizes (actual working area of the bays) are approximately 5.5m x 15m (18' x 50').
- The standard for a heavy duty maintenance bay is 7m x 13m (24' x 45').
- For the Town of Georgina and the Town of East Gwillimbury, a bay sized at 7m x 15m (24' x 50') would be appropriate for large fire apparatus.







Georgina Facility Assessment for Future Mode of Operation

- Some large aerial ladders, quints, platforms, booms, etc. may require up to 25' of unobstructed overhead clearance so that for example a ladder can be raised far enough to allow for the cab to be tilted forward for access to the engine.
- The site has two points of ingress/egress and appears to have space to either expand or replace the fleet maintenance shop and add additional parking and vehicle and equipment staging depending on the placement of the septic system and provided there are no other limitations in the field area. The additional space would be required for large fire apparatus parking (i.e., dead line, ready line, etc.).
- Using standard bays to technician ratios, the shop as currently sized and configured can reasonably accommodate 2.5 to 3.5 wrench turning full-time equivalent technicians.

- Based on the staffing analysis, the total Fleet would require 4 full-time 100 percent wrench turning technicians.
- Using the minimum bay to technician ratio of 1.5 bays for every technician, a total of 6 bays would be the minimum number of bays required to maintain the combined fleet.
- However, the optimal number of bays to maintain the fleet would be 8 bays (2 bays per technician) to accommodate poor weather conditions, delays in part acquisition, peak demand (i.e., winter storms), indoor quick fixes, etc.
- Additional shop space would also be required to appropriately store additional shop equipment (i.e., portable column vehicle lifts, work benches, toolboxes, etc.) without impacting the actual working space within the bays.



Georgina Facility Assessment for Future Mode of Operation Cont'd

- To serve the entire Town of Georgina and the Town of East Gwillimbury Fire Fleet, consideration should be given to:
 - Number of existing maintenance and repair bays
 - Effective size of each bay and unobstructed overhead clearance
 - Additional available workspace in the shop, shop support space (i.e., parts room, bulk fluid storage, compressor room, tool storage, shop equipment storage, reference library, etc.), employee amenity areas (i.e., lunch/break room, restrooms, locker rooms, wellness center, etc.)
 - Administrative areas (i.e., offices, workstations, business machines, collaboration areas, meeting rooms, conference rooms, file storage, etc.).

- Based on the limited size of the bays, no additional workspace, lack of appropriately configured shop support areas, etc., the current facility should only be considered for this additional workload as a temporary solution until a larger more appropriately configured facility is available to support the fleet maintenance and repair mission. Facility enhancement is required for long-term efficiency.
- A formal space needs assessment and the development of a Fleet Maintenance Facility Master Plan should be accomplished to identify the appropriate space requirements for a properly sized and configured fleet maintenance facility.
- This would include primary and secondary adjacencies, general space characteristics, critical equipment, all developed with an eye towards improving the effectiveness of the fleet maintenance operation.



East Gwillimbury Facility

- In 2021, the Town of East Gwillimbury opened a new Operations Centre at 19850 Woodbine Avenue.
- The facility supports many core services including Roads, Fleet, Water and Wastewater, Parks, Facilities, and Emergency Services training and emergency operations.
- Based solely on photographs provided and the EG Operations Centre Virtual Tour, it appears that the 58,000 square foot facility was constructed with many features that positively support these operations including administrative space, training rooms, lunch/break room, locker rooms, etc.
- It is worth reiterating that 80% of the core services Fleet M&R work is sublet due to lack of staffing, diagnostic tools, etc. and the facility is not MTO certified.







East Gwillimbury Facility Cont'd

- Based on photographs provided, there are two large drive through maintenance and repair bays (or 4 standard size bays if utilized as drive in/back out configuration).
- Adjacent to the shop there appears to be an office and some partially secured space for tools, parts, supplies, and other equipment.
- Unobstructed overhead clearance appears to be adequate.
- There is an abundance of natural light in the shop area.
- There is also a large drive through vehicle wash bay with two standard high-pressure manual hose wands and center drain. Circulation and vehicle/equipment staging on the site appears to be adequate.
- For reference purposes, the two fleet maintenance facilities are approximately 17 km from each other.

- The shop is appropriate for 2 fleet maintenance technicians. Any additional workload from the Town of Georgina Fire fleet would add additional workload and a requirement for another fleet maintenance technician.
- Three technicians in this space would put pressure on the facility to accommodate workspace, the workforce, additional tools, work benches, etc.





OPTIONS FOR FUTURE MODE OF OPERATION





Future Mode of Operation – Considerations for Options

- Synthesis of information gathered from:
 - Documents, data files, photographs, and online information (e.g., virtual tour of East Gwillimbury Operations Centre).
 - Interviews with key fleet personnel and project leaders.
 - Industry norms.
- Current situation and readiness for change to ensure success.
- Status of required enablers, e.g., FMIS, facility, staffing, etc.
- Practicability difficulty, time requirement, budget requirement.
- Probability of success.
- Systematic building block approach to minimize wasted effort or work.



Options for Fire Fleet M&R – Future Mode of Operation

Options	Georgina	East Gwillimbury	Advantages	Disadvantages
1. Status Quo	 Continue with migration of Georgina Fire Fleet into Fleet Services Continue to utilize external vendors Continue with asset specifications that facilitate in-house M&R 	 Continue with external vendors for Fire Fleet 	 One additional mechanic requested in 2023 budget No process or procedural change 	 Long downtimes Service quality not optimized and quality uncertainty Cost uncertainty Two drivers and long travel time to sublet vendor Time to empty asset/refill asset
2. Sublet Contract	 Leverage both Fire Fleet asset quantitie external vendor(s) through a procureme Ensure contract includes service level a turnaround times for work type, correcti quality, right to inspect and audit, etc. Develop and conduct vendor work qual methodology 	ent process agreement, e.g., ve measures, service	 Potential for higher priority with contracted vendor Cost certainty Service quality optimized 	 Up-front effort for RFP and procurement process for contract Additional effort for quality assurance Active contract management required Long downtimes continue if established service levels cannot be met Time to empty asset/refill asset



Options for Fire Fleet M&R – FMO Cont'd

Options	Georgina	East Gwillimbury	Advantages	Disadvantages
3. Transition	 Fleet Services manages East Gwillimbury M&R Fleet Services uses some in-house and largely sublet vendors for East Gwillimbury Fire Fleet 	 Migrate East Gwillimbury Fire Fleet M&R to Georgina Fleet Services - similar process to Georgina's Fire Fleet Use Work Order management system for M&R workflow 	 Cost consistency and potential for reduction if combined with Option 2 Potential for reduced vehicle downtime especially for small and running repairs Downtime improvement Reduction in 2-drivers for delivery and pick-up Reduction in time to empty asset/refill asset 	 Additional mechanic and admin staffing System of Record and FMIS establishment Cost transfer process establishment Operating guidelines establishment
4. In-house M&R (Final Future State)	 Largely in-house work at Fleet Services facility with some sublet work for specialty repairs Stocked parts inventory and management for commonly used Fire Fleet parts 	 Provides vehicle and information for M&R work Arranges for asset transportation to/from Georgina facility 	 Much more influence and control over work quality, prioritization and scheduling Cost control Ability to set M&R priorities Downtime improvement Reduction in time to empty asset/refill asset Increased subject matter expertise for Fire apparatus 	 Enhanced facility – significant modification and/or careful work planning for mix of light and heavy vehicles in facility at the same time. Facility enhancement is important for long-term efficiency. Additional mechanic and admin staffing System of Record and FMIS establishment Cost transfer process establishment Operating guidelines and service level establishment



Other FMO Options Considered

Discussion took place for option to provide a Georgina mechanic at East Gwillimbury Operations Centre Facility. This is not a practicable solution due to:

- The current Fleet area is a "flex" space which is jointly used by either Fleet or Roads operations subject to evolving daily needs. There is a future "wing" being planned for Town Fleet M&R, however the time horizon is quite long and reportedly it is part of a much larger buildings project.
- Georgina garage services would be impacted negatively due to mechanic shortage.
- Inefficient use of mechanic resource, especially if the required parts for M&R are not readily available.

We also discussed the option to provide an external vendor mechanic at East Gwillimbury Operations Centre Facility. This is not a practicable solution due to:

 Reportedly, currently on-site work request to external vendors can take a long time – there is no contract, priority establishment, or service level agreements.





Key Success Factors for In-house M&R at Georgina Fleet Services

Governance	Staffing	Facilities	M&R Work Design and Management	FMIS
Oversight, operating guidelines, service level agreements, business reviews and issue resolution	Bandwidth - need more technicians and a parts person at Georgina Fleet Services	Modifications to facility and/or work planning to accommodate Fire Fleets M&R. Facility enhancement for long-term efficiency.	PM program, Legislated Inspections – CVOR and NFPA; garage process and procedure improvement	One system of record for assets and enabling fleet work flows
Cost transfer (e.g., chargeback method and rate) from Georgina to East Gwillimbury, and invoicing (e.g., accounts payable and accounts receivable)	Technician - training, Fire Fleet knowledge and EVT qualifications	MTO certification for M&R	Quality Assurance	M&R parts, labour, and sublet cost capture for rate plan development
Insurance considerations - East Gwillimbury vehicles at Georgina garage	Labour Union and CBA impact		Parts Inventory and Management	Management reports, ad hoc reports, key performance indicators (KPIs) and M&R performance management and metrics
Liability considerations, i.e., who is liable if vehicle is unsafe due to deficient M&R			Warranty and recall management	Cost capture and billing for East Gwillimbury Fire Fleet



Anticipated Benefits

- More control over work scheduling and quality when Fire Fleet work is done in-house.
- Economies of scale with both Fire Fleets and Georgina Town Fleet using the same garage services, the same external vendors and the same FMIS.
- Asset downtime reduction.
- Reduction in time to empty asset/refill fire asset.
- Improved negotiating position with external vendors due to larger quantity of assets to establish higher priority and service levels.
- Potential for external vendor cost reduction for both Town Fire Fleets.
- Reduction in time to empty/refill fire assets and for driving assets to an external vendor.





One-time or Transition Costs for Final Future State

- FMIS selection and implementation as the system of record for all fleets that Georgina Fleet Services
 maintains and repairs, and to facilitate garage workflows cost will depend on the chosen system and fleet
 functions to be implemented.
- Significant facility enhancement or a new facility 2023 budget request includes minor upgrades only.
- Process and procedure improvement for Georgina's garage services.
- Training for mechanics to have their EVT certification current cost for a 4-day course is \$650 USD per person (<u>https://www.oafc.on.ca/fdsoa-emergency-vehicle-technician-class-f1-f2-0</u>) for:
 - LEVEL 1 / F-1 Maintenance, Inspection & Testing
 - This course covers the maintenance, inspection and testing of Fire Apparatus as described in NFPA 1911, Standard for the Inspection, Maintenance, Testing and Retirement of In-Service Fire Apparatus.
 - LEVEL 1 / F-2 Design & Performance Standards and Preventative Maintenance of Fire Apparatus
 This course covers the standards for fire apparatus as described in NFPA 1901, Standard for Automotive Fire
 Apparatus, and in NFPA 1911, Standard for the Inspection, Maintenance, Testing and Retirement of In-Service
 Automotive Fire Apparatus.
 - Level 2 and Master EVT certification programs are also available, and the associated cost will need to be considered for this training.





Ongoing Cost Elements for Final future State

- Additional technicians cost of 2 FTE of which budget has been requested for 1 FTE in 2023.
- Addition of a parts person at 0.5 FTE the same individual would do sublet management, service writing, and admin tasks for a full FTE role.
- Subscription or licence cost for the FMIS.





Conclusions and Recommendations

- Anticipated benefits from East Gwillimbury Fire Fleet M&R migration to Georgina Fleet Services similar to benefits seen by Georgina Fire Fleet.
- Benefits seen by Georgina Fire Fleet from migration:
 - Turn around times seem to be better, i.e., truck returns to service faster metrics not available.
 - Fire apparatus-related knowledge has increased in Fleet Services.
 - Frequently used parts are in stock for faster turn-around.
 - Fleet Services has direct input for apparatus specifications.
 - Similar Heavy Duty Trucks and the same OEM for aerials will lessen the learning curve.
- Georgina Fire Fleet migration to Fleet Services is in early stages with significant remaining work pertaining to process
 and procedure improvement and the need for enablers.
- Chargeback or cost transfer rates can only be developed once M&R cost capture is systematic and supporting backup data can be made available with relative ease.
- A stepped approach is recommended and the options provided herein ensure a migration path to the final future state in which Georgina Fleet Services largely does the M&R in-house for both Towns' Fire Fleets.
- A deeper dive for each step is required to develop the detailed implementation and transition plan. Key Performance Metrics (KPIs) and detailed Service Level Agreements between the two Towns can only be developed thereafter.
- Key success factors or enablers need to be developed and implemented as the Towns move towards the future state.



INTERVIEW DETAILS

Appendix A





Interview Details

Interview Date	Town Represented	Town Attendees' Titles
November 10, 2022	Georgina	 Fleet Services: Director Supervisor Coordinator Fire Fleet: Deputy Fire Chief Admin
November 16, 2022	East Gwillimbury	Fire Fleet: Deputy Fire Chief
November 18, 2022	East Gwillimbury	Director of Operations
November 21, 2022	Georgina	Fleet Services Supervisor

All calls were attended by the Towns' project manager and interviews were conducted by Mercury team.



GEORGINA FLEET METRICS

Appendix B





Town of Georgina Fleet Profile by Division or Department

Asset Count

VEU Count

Asset Type	Active Count	% of Active Fleet
Parks	95	32.8%
Roads	80	27.6%
Fire and Emergency Services	24	15.9%
Water	20	6.9%
Facilities - Elect. Mainten.	9	3.1%
Fleet	8	2.8%
Facilities - GIP	6	2.1%
Recreation and Culture	6	2.1%
Building	5	1.7%
MLEO	5	1.7%
Development Engineering	3	1.0%
Facilities - SA	2	0.7%
Administrative Services	1	0.3%
Facilities - Civic Centre	1	0.3%
Facilities - Egypt Hall	1	0.3%
Facilities - Peff. Ice Pad	1	0.3%
Public works	1	0.3%
Total	268	100%

Asset Type	Active Count	% of Active Fleet
Parks	111.1	26%
Roads	116.4	27%
Fire and Emergency Services	103	28%
Water	20.9	5%
Facilities - Elect. Mainten.	13.0	3%
Fleet	2.7	1%
Facilities - GIP	8.0	2%
Recreation and Culture	4.8	1%
Building	6.5	2%
MLEO	6.5	2%
Development Engineering	4.5	1%
Facilities - SA	3.0	1%
Administrative Services	2.0	0%
Facilities - Civic Centre	1.0	0%
Facilities - Egypt Hall	1.0	0%
Facilities - Peff. Ice Pad	1.0	0%
Public works	1.5	0%
Total	407	100%



Town of Georgina Fleet Age by Asset Type

We calculated the Mean and Median averages for fleet age as well as showing the Minimum and Maximum age. Generally, the Median average can be used to calculate the de facto replacement cycle.

Asset Type	Min Age	Mean Age	Median Age	Max Age
Grounds Equip	0.6	7.1	5.1	27.6
Pickups	0.6	4.5	3.6	9.6
Trailer	0.6	12.3	12.6	34.6
Attachments	0.6	10.1	10.6	22.6
Off Road and Construction	0.6	8.5	5.6	29.6
Mounted	0.6	7.8	4.1	27.6
HD Truck	0.6	9.4	6.6	24.6
Sport Utility	0.6	3.9	3.6	12.6
MD Truck	1.6	3.6	3.6	7.6
Van	2.6	8.1	6.6	14.6
Stationary	1.6	13.6	17.6	22.6
Non Self Propelled	8.6	12.6	12.6	17.6
Carts	2.6	10.6	7.1	25.6
Material Handling	11.6	20.3	22.6	26.6
LD Truck	2.6	2.6	2.6	2.6
Watercraft	2.6	8.6	8.6	14.6
Total	0.6	8.1	5.6	34.6





EAST GWILLIMBURY FIRE FLEET DOWNTIME

Appendix C





November 2022 Fire Fleet Downtime Tracking

ADMINISTRATION STATION 2-4

Car 1	GMC Sierra	2020	BB56177	2 days
Car 2	GMC Sierra	2021	BK25927	10 days (warranty)
Car 3 (E14-25)	Chevrolet Silverado	2014	BP86535	2 days
Car 4 (E13-24)	Dodge Ram 1500	2013	BP86534	5 days
Car 5 (E15-27)	Chevrolet Silverado	2015	AL81261	2 days
Car 6 (E15-26)	Chevrolet Silverado	2015	AL81256	2 days
Car 7 (E16-21)	Chevrolet Silverado	2016	AN76069	2 days
Car 8 (E16-22)	Chevrolet Silverado	2016	AN82220	2 days
Pub Ed Van	GMC Savannah	2018	BL91080	2 days
ATV	Honda TRX350FE6	2006	96KM4	2 days

HOLLAND LANDING STATION 2-4

Pumper 241	Spartan Advantage	2008	834WK	46 days
Tanker 244	Spartan Metro Star	2011	1598ZZ	23 days
Aerial 246	HME Specter 111'	2017	BA40680	7 days plus 120 days for warranty work
Trailer	ATMT 7x16 TA2	2020	S5926T	1 day
Trailer	ATMT 6x12 SA	2020	S7311W	1 day





2022 Fire Fleet Downtime Cont'd

MOUNT ALBERT STATION 2-6

Pumper 261	Spartan Metro Star	2014	AJ35390	12 days	
Tanker 264	Spartan Gladiator	2012	AJ71213	10 days	
Rescue 269	Freightliner FM2	2016	AN42537	7 days	
Trailer (E16-51)	Neo 716	2016	N9096J	1 day	
Polaris (E16-41)	Polaris Ranger 6x6	2016	2EM56	16 days	
Trailer	NEO 610	2018	P9185S	1 day	

QUEENSVILLE STATION 2-8`

Pumper 281	Spartan	2021	BN167790	15 days
Tanker 284	Spartan	2015	AK52883	12 days
Aerial 286	Freightliner 80	2003	DP2380	14 days
Rescue 289	Freightliner FM2	2016	AN42536	7 days



ABOUT MERCURY

Appendix D





About Mercury Associates, Inc.

- Established in 2002
- Largest dedicated fleet consulting and technology service provider in North America
- Serve fleets of 50 to 250,000 vehicles and pieces of equipment
- Assist organizations improve fleet management practices, increase operational safety and efficiency, optimize asset utilization and reliability, and operate a cost competitive fleet operation



Headquarters - Rockville, MD





Canada Client List

- Alberta Treasury Bureau
- Aurora, ON
- Calgary, AB
- Capital Regional Dist., BC
- Gravenhurst, ON
- Guelph, ON
- Halton, ON
- Medicine Hat, AB
- Metro Vancouver, BC
- North Bay, ON
- Oakville, ON
- Prince George, BC

- Province of Saskatchewan
- Province of New Brunswick
- Quesnel, BC
- Red Deer, AB
- Region of Waterloo
- Saint John, NB
- Strathmore, AB
- Surrey, BC
- City of Sault Ste. Marie
- Town of Georgina
- Waterloo



Select United States Client List

- Alexandria, VA
- Annapolis, MD
- Asheville, NC
- Baltimore, MD
- Boston, MA
- Boynton Beach, FL
- Brownsville, TX
- Corpus Christi, TX
- Cumberland City, NC
- Delray Beach, FL
- District of Columbia
- Duluth, MN
- Encinitas, CA
- Fresno, CA
- Glendale, CA
- Gresham, OR
- Harford City, MD
- Harris City, TX

- Huntington Beach, CA
- Jamestown, NY
- Janesville, WI
- Kent, WA
- Kissimmee, FL
- Lincoln, NE
- Los Angeles City, CA
- Maricopa City, AZ
- Mequon, WI
- Montgomery City, MD
- Montgomery City, OH
- Mountain Brook, AL
- Norman, OK
- Oak Brook, IL
- Odessa, TX
- Olympia, WA

- Orange City, CA
- Orange City, FL
- Orlando, FL
- Palm Beach, FL
- Palo Alto, CA
- Port Moody, BC
- Prince George, BC
- Richardson, TX
- Richmond, VA
- Sacramento, CA
- Sacramento City, CA
- Salem, OR
- San Francisco, CA
- Sioux Falls, ID
- Topeka, KS
- Travis City, TX
- Wilmington, DE





Mercury Clients Overview

- ≈ 50 unique clients served per year
- 33 of 50 largest cities in U.S., including 10 largest, and many of the largest counties
- 34 states / 4 provinces
- U.S. Army, Navy, Air Force, Marines
- GSA, NASA, U.S. Postal Service
- 13 of 16 executive branch agencies including Defense (202,000 vehicles), Homeland Security (58,000 vehicles), State (15,000 vehicles)



Mercury Project Team



Tony Yankovich Project Executive tyankovich@mercury-assoc.com



Bannu Hurtig Project Manager <u>bhurtig@mercury-assoc.com</u>



Scott Rood Maintenance & Repair Lead srood@mercury-assoc.com



Brian Franklin Maintenance & Repair Consultant <u>bfranklin@mercury-assoc.com</u>





Appendix 3

Refreshed Fire Master Plan

Report No. ECSS2023-01 February 14, 2023 Total pages - 188



Town of East Gwillimbury Emergency and Community Safety Services



Fire Master Plan

January 2023 Update



Introduction

Background

Within the Region of York, the six most northerly local area municipalities (known as "The N6") have a long history of working collectively and cooperatively together. Through this arrangement, many successes have been achieved in the way of shared services and cost efficiencies. The N6 continue to explore alternative and ground-breaking service delivery options to the mutual benefit of their municipalities.

Over the past several years, the fire chiefs, representing the five fire departments of the N6, have combined efforts to explore opportunities and determine innovative and cost-effective methods for delivering Fire Protection Services.

Last year, a high-level assessment was performed to examine potential areas of improvement between the N6 Fire Departments. Through this assessment, a number of strategic and operational areas of improvement have been identified. In some cases, opportunities exist that would pertain to all fire departments, whereas in other cases, opportunities would only apply to two or more of the fire departments. From the results of the assessment, it was determined that updating the Fire Masterplans, as a coordinated effort, would be the first priority.

During the period of assessment, Central York Fire Services had already entered into an agreement for the development of a Fire Masterplan. As such, and in light of comparable business practices, the remaining fire departments agreed to proceed in a collective fashion representing:

- The Town of East Gwillimbury
- The Township of King
- The Town of Georgina
- The Town of Whitchurch-Stouffville

It was agreed that these four municipal fire departments would combine efforts for the purposes of:

- a) Preparing individual Fire Masterplans for each of the four municipalities
- b) Analyzing the results of each of the Fire Masterplans to identify opportunities for new operational strategies, innovative and unique approaches to service delivery, shared services, common Key Performance Indicators (KPIs), alternative work methodologies, etc.

In turn, a "Collaboration Initiative" Project was established, overseen by a Project Steering Committee comprised of the four fire chiefs and the Town of Georgina CAO.



Objectives of this Collaboration Initiative Project

The Objectives of the "Collaboration Initiative" Project are summarized below:

- Assess the impacts of existing conditions and future growth patterns and project the anticipated community needs in all areas of fire and emergency services in relation to the Ontario Fire Marshals three lines of defence: Education, Enforcement and Response.
- Thoroughly review existing research, information, and strategies as well as conduct a detailed trend analysis including issues and best practices regarding fire and emergency services.
- Development of a Comprehensive Community Risk Assessment as the basis for determining the appropriate level of emergency response deployment to meet the municipalities legislative responsibilities, as well as appropriate level of fire prevention and response to meet the needs of the building stock and risk in the municipality.
- An analysis of current Office of the Fire Marshal, Ontario Public Fire Safety Guidelines and National Fire Protection Association Standards to determine options for the optimal level of emergency response deployment to meet the needs and circumstances of the community.
- Work with representatives of Fire Underwriters Survey for the purposes of determining opportunities for insurance premium savings within municipalities.
- A comprehensive consultation program to seek input from fire services staff and other stakeholders.

Additional Unique Aspects of the "Collaboration Initiative" Project

The benefits of this Collaboration Initiative project are many, including expanded opportunities for fire services expertise given that four fire chiefs are supporting each other's efforts and providing input on practices that are common to all departments. This project also incorporates two unique perspectives:

a) The OFM "Three Lines of Defence"

Contrary to a single focus on fire suppression activities, a foundational element of this study is that it is based on the Office of the Fire Marshal and Emergency Management (OFMEM), three lines of defence in relation to servicing the community, which include:



- Education Fire safety education is the key to mitigating the fire and life hazards before they start. With the growth of the community, how will EGES continue to meet the fire safety educational needs of the community?
- 2. Inspections and Enforcement If the public education program does not prove effective, the next step is for the fire department to enforce fire safety requirements through inspections and possible charges. Having a full-time Fire Prevention Division goes a long way to addressing these education and enforcement requirements.



3. **Emergency Response** – If the first two lines of defence fail for whatever reason, the community, through its fire department, should be prepared to respond in an efficient and effective manner to put the fire out and/or mitigate the emergency itself. By evaluating the effectiveness of the fire stations, its staff and equipment, this report will be able to make recommendations for related efficiencies.

b) Fire Underwriters Survey

Fire Underwriters Survey (FUS) is a national organization providing data on public fire protection for fire insurance statistical work and underwriting purposes of subscribing insurance companies. Subscribers of Fire Underwriters Survey represent approximately 85 percent of the private sector property and casualty insurers in Canada.

FUS Certified Fire Protection Specialists conduct detailed field surveys of the fire risks and fire defences maintained in built-up communities and the results of these surveys are used to establish a Public Fire Protection Classification (PFPC) for each community. The information provided through the Fire Insurance Grading Index is a key factor used in the development of Commercial Lines property insurance rates. The PFPC is also used by underwriters to determine the capacity of risk they are willing to assume in a given community or section of a community.

FUS also uses PFPC information to develop the Dwelling Protection Grade (DPG), which is utilized by Personal Lines insurers in determining property insurance rates for detached dwellings. The Dwelling Protection Grade is a measure of the ability of the protective facilities of a community to prevent and control the structure fires in detached dwellings by evaluating the adequacy, reliability, strength and efficiency of the protective facilities and comparing the level of protection against the level of associated fire risk. The work of FUS was undertaken in parallel with the analysis required for the preparation of the East Gwillimbury Fire Masterplan, the results of which have been incorporated into the key recommendations outlined within this document.

Collaboration Initiatives to Follow

Much reference has been made to the collaboration initiatives aspect of this project. This report brings forward the intended deliverable of the project, of which, the East Gwillimbury Fire Masterplan is the third phase. For the final chapter to be written, i.e. the actual outline of potential new operational strategies/innovative practices, all four individual Fire Masterplans must be completed, and an overarching assessment undertaken. It is anticipated that this work will be finalized by Summer of 2017.

ESCI Update: (2022) Report Format

In the creation of this updated report, the fire chiefs of Georgina and East Gwillimbury discussed how best to present the updated information. A few issues developed regarding how to present the report:

Should the original content of the report just be updated?

- If it is updated, should the original data be retained?
- Should we keep all the original language and add relevant updated sections where appropriate?
- How are updates references?

In the end, the fire chiefs elected to retain the previous report format and data and provide a separate blue update box where appropriate throughout the report. However, additional material has been added to the report changing page number references. Those page number references and the table of contents were updated to the current report page numbers.

In addition, the EGES acronym in the ESCI sections of the report only have been replaced with East Gwillimbury's new acronym, ECSS (Emergency and Community Safety Services).

Collaboration Initiative Update

The "Collaboration and Innovation Report" was an outcome of the Collaboration Project. It was a formal project to support the originally established objectives. The original objectives may no longer be relevant, however, the intent and spirit of the project is still active. The Province of Ontario and Office of the Fire Marshal still advocate for greater collaboration amongst local communities and their fire departments. The subsequent updates in this report identify progress on the objectives that were initially established by the project:

Objective #1: "Assess the impacts of existing conditions and future growth patterns and project the anticipated community needs in all areas of fire and emergency

services in relation to the Office of the Fire Marshal's Three Lines of Defence:

- Public Education
- Inspection and Code Enforcement
- Emergency Response
- Objective #2: "Thoroughly review existing research, information, and strategies as well as conduct a detailed trend analysis including issues and best practices regarding fire and emergency services."
- **Objective #3:** "Development of a Comprehensive Community Risk Assessment as the basis for determining the appropriate level of emergency response deployment to meet the municipalities legislative responsibilities, as well as the appropriate level of fire prevention and response to meet the needs of the building stock and risk in the municipality."
- **Objective #4**: "An analysis of current Office of the Fire Marshal, Ontario Public Fire Safety Guidelines and National Fire Protection Association Standards to determine options for the optimal level of emergency response deployment to meet the needs and circumstances of the community."
- Objective #5: "Work with representatives of Fire Underwriters Survey for the purposes of determining opportunities for insurance premium savings within municipalities."
- Objective #6: "A comprehensive consultation program to seek input from fire services staff and other stakeholders."

Fire Underwriters Survey (FUS)

FUS also evaluates and accredits alternative water supplies for public fire protection. To provide fire protection, most communities across Canada utilize water as the primary extinguishing agent. In areas without pressurized, municipal-type water supply systems, alternative water supplies are used in firefighting operations. When developed and executed with a high level of proficiency, systems of shuttling water to and from alternative water supply sources can be as effective as municipal-type water supplies, although typically more labour intensive.

Insurers are advised that Superior Tanker Shuttle Service Accredited areas may be rated as 'hydrant protected.' As a result of this accreditation, residents who own detached dwellings within 8 road kilometers from any accredited stations may be eligible to receive a cost reduction in their fire insurance rates.



Table of Contents

INTRODU	ICTION	2
	ROUND	
	IVES OF THIS COLLABORATION INITIATIVE PROJECT	
Additio	DNAL UNIQUE ASPECTS OF THE "COLLABORATION INITIATIVE" PROJECT	
Collab	ORATION INITIATIVES TO FOLLOW	5
EXECUTI	/E SUMMARY	9
OVERVIE	W	14
PROJEC	T INITIATION	14
Review	PROCESS AND SCOPE	14
Perfor	MANCE MEASURES AND STANDARDS	
PROJEC	t Consultants	
SECTION	1: DEPARTMENT AND COMMUNITY OVERVIEW	20
1.1	FIRE DEPARTMENT COMPOSITION	21
1.2	COMMUNITY OVERVIEW	23
SECTION	2: PLANNING AND STAKEHOLDER SURVEYS	
2.1	THREE LINES OF DEFENCE	
2.2	STRENGTHS, WEAKNESSES, OPPORTUNITIES AND THREATS	
2.3	NATIONAL FIRE PROTECTION ASSOCIATION (1201, 1221, 1710 AND 1720)	
2.4	ESTABLISHING & REGULATING BY-LAW	
Core	e Services	
2.5	COMMISSION ON FIRE ACCREDITATION INTERNATIONAL (CFAI)	
2.6	Stakeholder Surveys	
Recom	MENDATION(S)	48
SECTION	3: RISK ASSESSMENT	51
3.1	COMMUNITY RISK ASSESSMENT – CURRENT AND FUTURE NEEDS	
3.2	SIMPLIFIED RISK ASSESSMENT	53
3.3	INTEGRATED RISK MANAGEMENT WEB TOOL	
3.3.	1 Home Fire Sprinklers	
RECOM	MENDATION(S)	66
SECTION	4: DEPARTMENT STAFFING	69
	NATIONAL FIRE PROTECTION ASSOCIATION STANDARDS	
4.2	ADMINISTRATION BRANCH	73
4.2.1	Commission on Fire Accreditation International	-
4.3 FIRE	PREVENTION AND PUBLIC EDUCATION	
4.3.1	Determination of Current Staffing Requirements	
4.4 IRA 4.4.1	NINING AND EDUCATION BRANCH	
	COMMISSION ON FITE ACCIEDITATION INTERNATIONAL	
	IMENDATION(S)	
SECTION		
5.1	Fire Suppression/Emergency Response	
5.2	Service Level Standards – Dispatching Services	94
5.3	RELIABILITY AND VEHICLE MOVEMENTS	95
Recom	MENDATION(S)	96

SECTION 6: F	ACILITIES	107
6.1 FIRE ST	ATION REVIEW, LOCATIONS, AND SUITABILITY FOR FUTURE GROWTH	
Recommendati	ON(S)	121
SECTION 7:	/EHICLES AND EQUIPMENT	
	pparatus - New and Replacement Schedules	
	ENANCE	
	ON(s)	
SECTION 8: E	MERGENCY MANAGEMENT	
	ENCY MANAGEMENT PROGRAM	
	on(s)	
SECTION 9:		
	AL AID, AUTOMATIC AID & FIRE PROTECTION AGREEMENTS	
	ON(S)	
	INANCE, BUDGETING, AND CAPITAL INVESTMENT PLAN	
	ON(S)	
	REVIEW OF PREVIOUS FMP	
	NG FROM THE EXISTING FIRE MASTER PLAN OF 2006	
	Prevention and Education	
	RGENCY PLANNING	
	RATIONS	
	ARATUS AND EQUIPMENT	
	ure Staffing Requirements	
	T STEPS	
Recommendati	on(s)	152
SECTION 12: F	IRE UNDERWRITERS SURVEY	
	erwriters Survey Report	
SECTION 13: S	UMMARY OF RECOMMENDATIONS	
Recommendati	ONS AND ESTIMATED COSTS	
SECTION 14:	APPENDICES	170
APPENDIX A – DI	EFINITIONS AND REFERENCES	171
APPENDIX B – ST	AFF SURVEYS	
	DMMUNITY SURVEYS	
	JBLIC FIRE SAFETY GUIDELINE - RECRUITMENT AND RETENTION OF VOLUNTEER	
	Solic Fire Safett Goldeline - Recroitment and Refention of Volonteer	178
APPENDIX E – CA	LL AND RESPONSE DATA FOR 2014 AND 2015	185

Executive Summary (2016)

To create a plan for the future, an assessment of the past and present must first be conducted. This initial review of the community of East Gwillimbury and its Emergency Services will create a baseline and understanding of where the Emergency Services is in relation to meeting community and staff needs. Once a review is completed, the next step is to look at the future growth of the community and how this growth might affect service demands and expectations. As a final step, coupling the initial review with anticipated future expectations, a set of benchmarks and probable needs can be presumed and recommended.

The Town of East Gwillimbury is located in the northern part of York Region, just 30 minutes north of Toronto, encompassing an area of 238 square kilometres (91.89 square miles). It is a balanced community with the assets of both an urban and rural area. The Town consists of a number of growing urban areas and villages including Holland Landing, Queensville, Mount Albert, River Drive Park, and Sharon.

Currently, East Gwillimbury is serviced by a composite Fire Department that consists of three fire stations. These stations are located in Holland Landing - Station 2-4, in Mount Albert - Station 2-6, and in Queensville - Station 2-8. In total, there are 97 personnel; the Fire Chief, Deputy Fire Chief, an Administrative Assistant, two Fire Prevention Officers, and one Training Officer, along with 16 full- time firefighting staff, and 75 volunteer firefighting staff.

The East Gwillimbury Emergency Services (EGES) responds to over 1,550 calls for service per year. These incidents include, but are not limited to, fire related incidents, medical assistance, water/ice rescues and motor vehicle collisions.

To ensure that they are meeting the needs of the community and its staff, EGES recognizes that it is necessary to update and maintain a Fire Masterplan (FMP) for the purposes of providing high-quality fire services to the residents and businesses of the community, along with its visitors. With the creation of a new FMP, the Town of East Gwillimbury is evaluating all aspects of its service including the operational costs and capital budgets required to maintain or enhance the service.

This FMP for the EGES reviews and identifies current and probable community fire risks and needs over the next 10-20 years. This information will greatly assist the Fire Department with future planning relating to staffing and response, fire and life safety programming and for asset management.

This review has examined and researched all aspects of EGES operations including planning, fire prevention, training and education, communications, apparatus and equipment, maintenance, human resources, station suitability (accommodations) and locations, budgets, and large-scale emergency preparedness.



This Fire Masterplan document is a culmination of three individual reports:

- \circ The 2017 Fire Masterplan document, which contains a total of 16 recommendations
- The present (2017) Fire Underwriters Review document (FUS), which contains a total of 17 recommendations
- As noted in the 2006 2016 FMP review, there were a total of 41 recommendations. Of these more than 30 recommendations have been completed. Recommendations in relation to Fire Prevention, staffing, and the Green Lane Corridor fire station are being evaluated, along with the concepts of combined recruitment and training initiatives. Many of these concepts have also been noted within this present (2017) Masterplan document.

Based on this 2017 assessment, there is a total of 33 recommendations for consideration by the EGES and its Council. It should be noted that the previous FMP and FUS documents have been evaluated and information on what is still outstanding has been noted in this document.

A quick reference chart has been included within this executive summary, along with a more detailed chart that includes timelines for implementation and estimated costs, which can be found in Section 13 of this document.

	FMP Recommendations for East Gwillimbury Emergency Services				
Rec #	Recommendation				
	It recommended that the Department actively recruit for volunteer/paid-on-call firefighters				
	that work rotating shifts or straight nights to improve daytime response numbers by the				
	volunteer/paid-on-call firefighters who are not available during daytime hours. Another				
1	option for consideration is to hire those that may not live in East Gwillimbury, but do work in				
	the area and have support from the local employer to occasionally leave work to attend				
	emergency incidents.				
	It is recommended that upon completion of the SRA/CRA and IRM, the Fire Chief provides				
	Council with a draft policy for review and passage that outlines a fire inspection program to				
2	address identified needs and expected outcomes of the program. This program should outline				
	the building types and the frequency of inspections.				
	It is recommended that the Fire Department meet with appropriate local community groups				
	to form a partnership in relation to organizing fire safety and public education events that				
2	can be tailored to the unique needs and challenges within the community.				
3	 In the community stakeholder meeting held on November 29, 2016, the idea of greater community utilization was noted, along with more use of electronic media for public education awareness. 				

4	 It is recommended that to verify that the Training and Education Branch is meeting related NFPA (and other) training program recommendations, the Training Officer should identify: what training programs are required in relation to the services that EGES is providing; the number of hours that are required to meet each of those training needs; resources required to accomplish this training; joint partnerships with bordering fire departments and private organizations that can be entered into to achieve the training requirements identified by the Training Officer; and should continue to enhance the annual and multi-year program development, with noted goals and expectations, which are measured and reported in relation to completion success rate at the end of each year.
5	EGES should continue to search out opportunities to conduct joint training programs with other N4 departments by securing/scheduling neighboring training facilities whenever
6	 possible. It is recommended that EGES explore partnership opportunities to build a training facility within the N4 capture area, which would be a cost-effective measure for all the N4 departments. This training facility could start off with simply securing land, which is located within a somewhat central area and can be easily accessed by all four fire departments. Once that land is secured, training pads, structures and more can be built as time and finances allow. Another option available is to inventory present facilities and what opportunities these offer for joint training programs, whether that be for present training needs and/or for recruit firefighter training.
7	It is recommended that continued enhancement of the full-time Fire Officer resources be incorporated into an annual fire prevention program on a more formal basis. To accomplish this, all full-time officers should be trained and certified to at least: • NFPA 1031 – Fire Inspector I, and • NFPA 1035 – Fire and Life Safety Educator I By having all full-time officers trained to the noted levels, EGES will have a greater number of resources to draw upon in its public fire safety education and inspection programs.
8	To prepare for future staffing retirements and/or promotions, succession planning for Community Education and Prevention Branch and Training Branch personnel should be addressed to ensure trained personnel are ready to take over when the existing personnel retire.

9	The Fire Chief should investigate opportunities to promote retention of the volunteer/paid- on-call firefighters as noted in the OFMEM document (Appendix "D"). The Fire Chief should continually recruit for volunteer/paid-on-call firefighters in areas that are presently understaffed or have issues with response numbers to calls.
10	The Department should complete certification for staff for each position (that requires or recommends certification) and ensure that certifications are maintained.
11	It is recommended that the Fire Chief present a standard of cover for Council approval. This standard would also speak to response time criterion, whether that is the NFPA 1720 – 15 staff in 9-minutes rule for urban communities or the 10 staff in 10-minutes rule for suburban community populations.
	A look at the NFPA 1710 standard of 4-minute drive-time for full-time crews should be considered when EGES grows its full-time staff beyond the present level.
12	It is recommended that the Fire Chief continue to track call volumes and response times to the
	Green Lane and 2 nd Concession corridor to ensure that EGES is able to keep up with the
	increase in service demand for this growing area of the Town.
	This tracking of calls should be coupled with identifying any reliability related concerns with
	the Holland Landing Station's ability to serve this area.
13	The present dispatching agreement with the current dispatch provider should be updated to
	include NFPA related standards for EGES to incorporate the necessary performance measures as per the NFPA 1221 standard.
14	It is recommended that EGES continue to follow through with the three-year
	repair/upgrade plans for the Holland Landing fire station.
15	The Town (with support from EGES) should follow through with the hiring of a vehicle
	maintenance technician who is qualified to work on large and small fire department vehicles
	and has the Emergency Vehicle Technician (EVT) certification, or can obtain it after being
	hired. This can be accomplished by EGES hiring its own EVT or partnering with the other N4
	departments.
	• This recommendation offers a collaboration opportunity for the N4 group by utilizing
	existing facilities that are central to all four departments. This cost sharing initiative of
	one EVT to service the N4 group could be accomplished either through a fixed facility and/or mobile response unit.
	 One other option is for a 3rd party service company be contracted to work on the
	fire department vehicles out of a joint facility.

	It is recommended that a full review of mutual aid agreements that are in place be completed in the short-term to identify any required revisions.
16	 It is further recommended that EGES explore and enter into any automaticaid agreements that would support opportunities for service and cost related efficiencies.

Overview

Project Initiation

In 2016, the Town of East Gwillimbury along with the Town of Georgina, Township of King and Town of Whitchurch-Stouffville, participated in overseeing the issuance of an RFP on behalf of the municipalities involved for the preparation of the four Fire Masterplans and the collaboration analysis.

In describing the comprehensive, collaborative nature of the RFP process, it was also made clear that there was no intention to investigate any aspect of fire amalgamation.

As the successful bidder, Emergency Management and Training Inc. (EMT) has worked collaboratively with the Town of East Gwillimbury and the East Gwillimbury Emergency Services in the gathering of data and development of this FMP. EMT would like to thank all staff and the community for their input into this plan.

Review Process and Scope

Emergency Management and Training Inc. (EMT) has based its review process on the Town's initial Request for Proposal (RFP) and the response document submitted by EMT.

The noted specific areas (in the N4's RFP) were reviewed by utilizing best practices, current industry standards, and applicable legislation as the foundation for all work undertaken. EMT also used both quantitative and qualitative research methodologies to develop a strong understanding of current and future needs and circumstances of the community, and customer service demands of the public.

The review included, but was not limited to, the following key areas:

- a. <u>Staffing needs</u> review capabilities of existing staffing and identify future needs for each of the following divisions: Suppression, Training, Prevention and Administration.
- b. <u>Facilities</u> review capacity and condition of existing facilities and plan for future needs. Specific attention is required regarding the facility needs for the Training Division, Prevention Division and Administration.
- c. <u>Station location</u> review of existing locations relative to the current and future demands and consideration of potential needs for relocation or additional stations.
- d. <u>Apparatus</u> review existing vehicles and replacement plans relative to the existing and expected demands as well as the review of how apparatus maintenance is conducted and best practices thereof.
- e. <u>Service Level Standards</u> review established benchmarks to ensure they meet the communities' needs and reflect best practices and establish comparable joint Key Performance Indicators that can/will be used to identify performance of the various fire services.

- f. <u>The report is a review of the existing Fire Masterplan</u> and an expansion of that document.
- g. <u>Plan outcomes must establish strategic priorities</u> complete with action plans. These shall be expressed in terms of goals, objectives, action steps, resources (human and financial) and the timelines required to successfully complete the priorities.

The study is to also include an updating of the Fire Underwriters Survey (FUS) rating to identify potential opportunities for insurance premium savings for property owners in the municipality.

The review process included a survey of the Council members, the Chief Administrative Officer (CAO), the community, fire administration, and firefighters to seek input regarding the project components.

Based on the previously noted seven criteria (a - g), through meetings with the Fire Chief and other stakeholders, the consulting team was able to complete a thorough review of elements that are working well and those requiring improvement within the EGES. During the program review, the consulting team conducted an assessment of staffing, fire facilities, vehicles and related operations. Data provided by the Fire Department was also reviewed in relation to all the previously noted items contained in the Town's request for proposal (RFP).

Based on the review of the Fire Department's facilities, equipment, programs and related data, EMT is submitting a total of 16 recommendations (noted in this FMP report) that can be implemented.

The Fire Underwriters group also conducted their own review of the EGES and has submitted a total of 17 additional recommendations. The recommendation summary found in the FUS report has been included in Section 12 of this document.

Performance Measures and Standards

This FMP update has been based upon (but not limited to) Key Performance Indicators that have been identified in national standards and safety regulations such as:

- The Ontario Fire Marshal's Office and Emergency Management (OFMEM) Public Safety Guidelines
- The Fire Prevention and Protection Act
- The National Fire Protection Association (NFPA) Standards
 - NFPA 1221 addresses recommended standards in relation to communications/dispatching services
 - NFPA 1710 addresses recommended standards for career fire departments
 - NFPA 1720 addresses recommended standards for volunteer fire departments
 - NFPA 1730 addresses recommended standards for fire prevention and education activities
- The Commission on Fire Accreditation International, which is a program that evaluates a Fire Department based on related NFPA standards, local legislation and industry best practices (the parent organization for CFAI is the Centre for Public Safety Excellence (CPSE))
- Office of the Fire Marshal and Emergency Management's (OFMEM) Integrated Risk Management program
- The Ontario Health and Safety Act., National Institute for Occupational Safety and Health (NIOSH)
- Ontario Fire Service Section 21 Guidelines
 - The Section 21 Committee is based on Section 21 of the Ontario Occupational Health and Safety Act. This committee is charged with reviewing industry safety concerns and developing recommended guidelines to reduce injuries for the worker.

Project Consultants

Although several staff at Emergency Management and Training Inc. were involved in the collaboration and completion of this Plan, the overall review was conducted by:

- Darryl Culley, President Emergency Management and Training Inc.
- Lyle Quan, Fire & Emergency Services Consultant
- Richard Hayes, Fire & Emergency Services Consultant, and
- Paul Leslie, Fire & Emergency Services Consultant

Together, the team has amassed a considerable amount of experience in all areas of fire and emergency services program development, review and training. The EMT team have worked on

projects that range from fire service reviews, creation of strategic and fire masterplans and development of emergency response programs for clients.



ESCI Update: (2022)

In 2022, ESCI was asked to provide an update to the East Gwillimbury Fire Master Plan along with suggested modernization ideas. In the time since the 2016 Fire Master Plan was completed, East Gwillimbury has continued to grow and was recently recognized as the fastest growing community in Canada with a projected population in 2051 of 125,000 people, over 350% higher than its current population of 37,000.

In 2020, a collaborative report was produced by the Center of Public Safety Excellence and the International City/County Management Association that was called the 21st Century Fire and Emergency Services¹. The purpose of the report was to recognize the changing dynamics of local government and community, their impact on the local fire and emergency services, and provide strategic initiatives on how to remain aligned with those community changes. More specifically, how does the local fire and emergency services:

- remain relevant for our jurisdictions
- have the greatest impact in a rapidly changing environment
- be sustainable
- address the needs of the whole community its residents, businesses, governing body, and the personnel who will be tasked with carrying out the mission.

The report identifies critical areas that will require attention in order to thrive in the future. They are:

- 1) Re-identification of the fire and emergency services
 - a. Celebrate the heritage of the fire and emergency services while recognizing that services provided have evolved and will continue to experience significant changes over the next 30 years.
- 2) Culture of the profession
 - a. Enhance alignment between community, elected officials, management, labour/volunteer representatives, and overall workforce.
 - b. Promote an organizational environment that is adaptable, open to change, innovative, and focused on continuous improvement.
 - c. Establish organizational expectations for employee education, credentialing, and continued professional development.

¹ - https://www.cpse.org/wp-content/uploads/2020/07/21st-Century-Fire-and-Emergency-Services-White-Paper-Final-07.15.20.pdf

- 3) The robust use of data
 - a. Utilize quality data for evidence-based decision making to assess and produce the best outcomes.
 - b. Implement advanced data analytics to make informed decisions.
 - c. Develop comprehensive records management systems (RMS) to collect and analyze data effectively.
 - d. Focus on developing outcome-based data for all measurable operations and functions within the organization.
- 4) Health and wellness threats
 - a. Champion research on the health impacts specific to the fire and emergency services to evaluate the health risk of consecutive hours worked, sleep disruption, and the impacts on employee health.
 - b. Proactively address the increased mental health challenges facing the fire and emergency services.
 - c. Adopt and support fitness and wellness best practices throughout the whole organization and incorporate this philosophy in every aspect of operations.
 - d. Ensure ongoing physical fitness and wellness requirements are standardized, adopted, and used within every department.
 - e. Continue research toward the development of comprehensive decontamination procedures for the fire and emergency services.
 - f. Urge personal protective equipment (PPE) manufacturers to develop new PPE and bio-metric sensors to ensure effectiveness, reduce equipment weight, and provide for the enhanced ability to monitor the physiologic health and stress markers for personnel during response to an incident.
- 5) Opportunities for partnerships
 - a. Acknowledge the need to work with a wide range of partners to serve the community and develop local strategies to create new approaches to providing services more effectively.
 - b. Promote a symbiotic relationship with other internal departments and outside agencies that are routinely allied responders to an incident.
 - c. Continue to expand community emergency response capabilities.
- 6) Sustainability challenges
 - a. Address aging fire and emergency services vehicles and building structures.
 - b. Reconsider and revamp current deployment methods.
 - c. Develop sustainable pension model.
 - d. Adopt and implement a community risk reduction strategy.

- e. Improve resource allocation by focusing on the outcomes trying to be achieved.
- f. Examine fixed costs associated with current delivery models and associated contracts.
- g. Explore public/private partnership opportunities.
- h. Research strategies to assist communities in sustaining their paid-on-call fire and emergency services or, if needed, how to transition to a new model.
- i. Dramatically revamp the fire and emergency services education and training model to provide the needed skill sets, knowledge, and abilities required for the anticipated changes in the future and to remain current with the application of emerging technologies.
- 7) Technology advancements and adoptions
 - a. Adapt to and leverage rapidly evolving technology to improve service delivery.
 - b. Develop a change mindset to help anticipate and support appropriate use of emerging technology and encourage the development of new technologies.
- 8) Inclusiveness of the fire and emergency services
 - a. Make it an organizational priority to recruit, select, and promote members who reflect the demographic makeup of the community they serve.
 - b. Understand the community characteristics, culture, and diversity that exist and determine the most appropriate way to serve and interact with all community members.

Modernization of the fire service will not only be adopting the latest operational tactics and techniques but also revising how we approach our organizational mission, determine the community risk for which we exist and deliver services to the community that prevent, mitigate and respond to that risk. <u>The ESCI updates and recommendations in this</u> document are reflective of these modernization efforts.

The original plan, which is included in this document, was created in 2016 by Emergency Management and Training Inc. (EMT).

SECTION 1- Department & Community Overview

- 1.1 Fire Department Overview
- 1.2 Community Overview

Section 1: Department and Community Overview

1.1 Fire Department Composition

The East Gwillimbury Emergency Services covers an area of approximately 238 square kilometres and serves a population of approximately 25,000 people with an anticipated growth of approximately 75,300 by 2031 and a forecasted population of 150,000 people by 2051. East Gwillimbury is located in central Ontario at the top of the Greater Toronto Area (GTA) in northern York Region. The community consists of a mix of residential, farm lands and commercial properties dispersed throughout the Municipality.

Presently (as noted in the Executive Summary), EGES responds to an average of over 1,550 calls per year. Full-time administration staff includes:

- Fire Chief
- Deputy Fire Chief
- One full-time Administrative Assistant
- A Training Officer
- Community Education and Prevention Branch consisting of one Fire Inspector and one Public Educator

The Department is served by a combination of full-time (career) and volunteer/paid-on-call firefighters. The Holland Landing Station (2-4) and the Mount Albert Station (2-6) are volunteer/paid-on-call stations. The Queensville Station (2-8) is a blend of full-time and volunteer/paid-on-call response. The full-time crews at the Queensville Station are called out on all emergency related calls to make the best use of the full-time firefighters ensuring a more effective and efficient response.

The total firefighting force for the Fire Suppression/Operations Division consists of:

- Full-time firefighting force of 16 people at Queensville
- Volunteer/paid-on-call firefighting force of 81 people, dispersed throughout the three fire stations.

The organizational chart noted in figure #1 reflects the general reporting structure within the Fire Department and that of the Fire Chief to the CAO and Town Council.

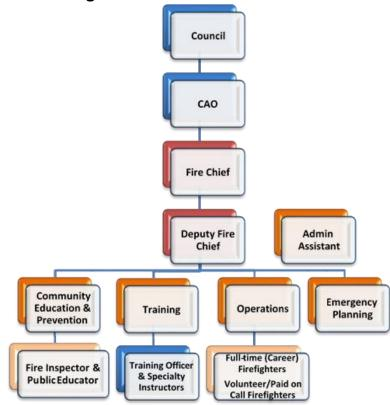


FIGURE 1: Fire Department Organizational Chart

This current reporting arrangement allows for a sufficient level of involvement by the Fire Chief within the senior management structure of the Town and also allows for a high-level of administrative oversight of the day-to-day operations of the Fire Department.

1.2 Community Overview

As previously noted, the Town of East Gwillimbury is located in the northern part of York Region, and encompasses an area of 238 square kilometres. It is a balanced community with the assets of both an urban and rural area. East Gwillimbury boasts a variety of living environments including fully serviced urban areas, partially-serviced suburban areas, rural hamlets, estate residential subdivisions and rural agricultural land.

The Town consists of a number of growing urban areas and villages including Holland Landing, Queensville, Mount Albert, River Drive Park, and Sharon. These urban areas are separated from each other by farms, forests, countryside residences and recreational areas which all add to the overall character of the Town. These communities are protected by fire stations that are located in Holland Landing, Mount Albert and Queensville.

East Gwillimbury is well served by more than 350 kilometres of roads linking the communities within the municipality to each other and to markets beyond. Metropolitan Toronto to the south and the recreation areas to the north can be accessed by Highway 400, Highway 48 or Highway 404, each lying within or near the Town.

The Town also offers two major CN lines providing connections to Toronto and Western Canada. Inter-city commuter rail and bus service is provided by GO Transit. Lester B. Pearson International Airport is under an hour's drive from the Town. The nearby ports of Toronto, on the St. Lawrence Seaway System, allow access to worldwide shipping lanes.

All of transportation factors along with the close proximity to Metropolitan Toronto make East Gwillimbury an ideal location for residential, commercial, and industrial growth.

Community Growth

East Gwillimbury is set to grow from the present population of approximately 25,000 to 85,000 by 2031, and up to 150,000 by 2051. This equates to an overall growth of as much as 600% by 2051. This type of growth will require dramatic changes for the Fire Department in its efforts to meet the increase in call volume that will most definitely occur as the population and traffic flows increase.



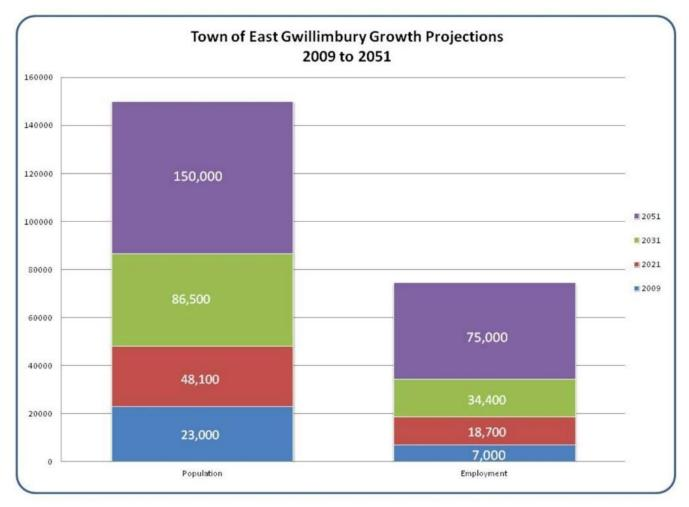


Chart obtained from East Gwillimbury Town Web Site – January 2017

There is no existing standard dictating the quantity or status (full-time, composite, or volunteer) of firefighters within a community. While some municipalities have referred to other similar sized municipalities as a guide for firefighter staffing numbers and types (i.e. full-time or volunteer) every community is unique in its geographical composition, population demographics and size of residential, commercial and industrial sectors. Therefore, community comparisons should be utilized keeping these factors in mind.

There is no doubt that the call volume for the EGES will increase, simply based on the influx of people, traffic, industry, and housing over the next 10 years. As such, careful monitoring of call volumes and response times is critical when it comes to determining whether the Fire Department is keeping up with its response expectations or is facing challenges. This review of response data is why EMT requested a full three years of data; this data creates a reliable baseline for identifying how well the Fire Department is meeting related industry response standards, such as those noted in the National Fire Protection Association standards.

The community has hired a Fire Chief to manage the Department and to advise on the needs of the organization and, as such, the information and recommendations provided by the Fire Chief should be taken into consideration when deciding on future fire and emergency service needs of the community.



FIGURE 2: The Town of East Gwillimbury Boundaries and Approximate Fire Station Locations

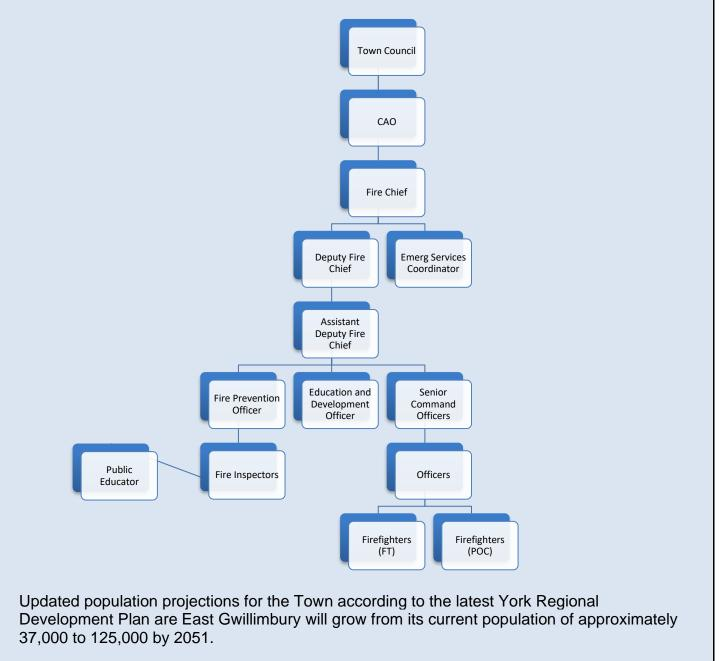


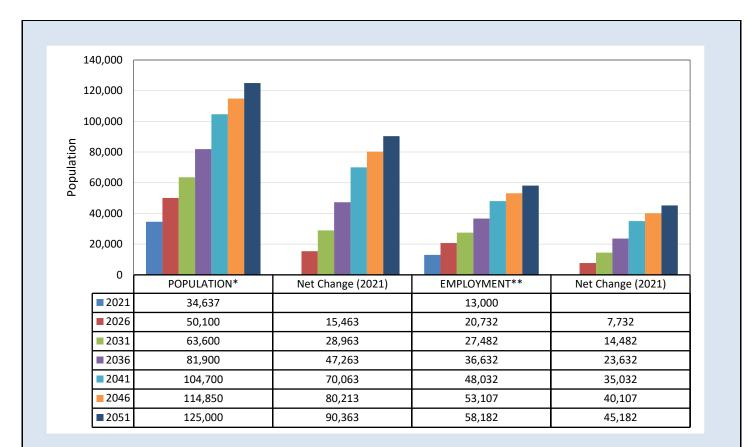
FIGURE 3: East Gwillimbury Relative to Surrounding Communities



ESCI Update (2022):

As of 2022, ECSS has added one Assistant Deputy Fire Chief and two Fire Inspectors increasing the full-time staffing from 16 to 18. The following chart is the updated organizational chart:





ESCI Update: (2022)

It should be expected that demand for services provided by ECSS will increase as a result of community growth. Both residential and business growth may cause increases in:

- Community education programs
- Fire code inspections
- Training, education and development
- Call volume •

Modernization:

Growth of a community requires continual analysis of service delivery to ensure that the existing model meets the needs of the community. Several departments on the east coast of the United States and in Canada use a composite department model but the proportion of career versus paid-on-call is significantly weighted on the career side. This is primarily due to workload that is expected when serving a larger population. In addition, population growth is likely going to be dominated by a transient population that moves into the area rather than expansion due to growth of the existing population. This means that civic service will likely shift away from a local fire department to other services within the community that require less time commitment.



Recommendation #1: Establish standards:

ESCI recommends that, since the mission of ECSS is to provide quality service to the community, the fire chief should develop indicators of when the service models should be assessed are when the services show signs of strain. Department growth cannot be based solely on the NFPA response standards (1710 and 1720). Fire suppression triggers, such as turnout and response times, recruiting, retaining and ongoing attendance of paid-on-call staff, etc. are elements to be monitored for the signs of strain.

In addition, it is recommended that ECSS use a variety of tools and programs, such as the Community Risk Assessment, statistics and data from the Office of the Fire Marshal and local data to determine appropriate Key Performance Indicators (KPIs) for the public education, prevention and training divisions.

Cost:

Based on the growth rate and forecasting, ECSS staff to adequately budget and account for all three lines of defence services, both short and long term.

Timeframe:

Ongoing



SECTION 2 – Planning

- 2.1 Three Lines of Defence
- 2.2 Strengths Weaknesses Opportunities and Threats
- 2.3 National Fire Protection Association Standards (NFPA)
- 2.4 Commission on Fire Accreditation International (CFAI)
- 2.5 Stakeholder Surveys



Section 2: Planning and Stakeholder Surveys

Planning is a key function of any organization and should be done with a focus on the present needs of the community, coupled with its future growth and how this will affect the service demands on the Fire Department. Through the work completed on their previous FMP (refer to Section 11, page 144 for further information) and the implementation of this FMP update process, EGES has clearly demonstrated a proactive approach towards its planning initiatives.

2.1 Three Lines of Defence:

Even though this review and its recommendations are grounded, in part, on the future configuration and utilization of the fire stations and its staff, it should be noted that the key focus, based on the Office of the Fire Marshal and Emergency Management (OFMEM), revolves around the following three lines of defence in relation to servicing the community (i.e. Education, Inspection and Enforcement and Emergency Response as described earlier in this report).

Based on these three lines of defence, the following strengths, weaknesses, opportunities and threats were identified:

2.2 Strengths, Weaknesses, Opportunities and Threats

This entire FMP document is the result of conducting a SWOT (strengths, weaknesses, opportunities and threats) analysis on the community, which has resulted in a list of recommendations for the Town's Council, CAO and Fire Chief to consider and implement.

The strengths and weaknesses portion of a SWOT is based on an internal review that identifies what is working well, along with recognizing areas for improvement. The opportunities and threats portion is related to external influences and how these influences affect the operations and response capabilities of the Department.

As a starting point, this review has identified the following key SWOT themes: <u>Strengths</u>

The Town of East Gwillimbury benefits from having three fire stations responding to emergencies. One of these three stations (Queensville) is staffed by full-time firefighters, 24 hours a day, 7 days a week. The other two fire stations, located in Mount Albert and Holland Landing are 100% volunteer, and are supported by the full-time staff from the Queensville fire station. Even though the Queensville fire station has a full-time compliment of firefighters, it is also supported by a team of volunteer/paid-on-call firefighters.

The EGES has strong relationships with neighbouring departments and a long history of cooperative services.



The Community Education & Prevention Branch is very proactive within the community in relation to education and fire safety inspections and enforcement.

Weaknesses

The EGES has limited full-time fire suppression staffing which means that it cannot maintain more than one crew capable of initially responding to any emergency (24-hours per day, 365 days per year). The Department does have a compliment of volunteer/paid-on-call firefighters that can respond to calls, but due to other commitments, such as their full-time jobs and family obligations, there is no guarantee these volunteer/paid-on-call firefighters will be available to respond adequately within the time frame required.

Presently, the response data confirms that EGES is doing a respectable job at falling within acceptable parameters of recommended industry best practices, which is illustrated through NFPA 1710 and 1720 in Section 4 on page 71 and the response data noted on pages 69-75.

Due to the growth of the Town, along with increased traffic flow, there is a belief that more focus needs to be placed on keeping ahead of this growth through the following actions:

- ensuring that staffing levels support a complete response to emergencies, and that
- training programs are focused on meeting the needs of the firefighters.

Opportunities

EGES has a mutual aid program in place in which it can call on neighbouring fire departments for assistance whenever resources are exhausted and/or there is an inability to handle the situation in an efficient and effective manner. Mutual aid is not meant to supplement EGES's resources, but to be used when no other options are available such as automatic aid and fire services agreements. Automatic aid and fire service agreements offer the community a more consistent level of response to areas where support is required by the local fire department.

As such, continued, active planning and cooperation with neighbouring municipalities can be a costeffective option by implementing fire service area agreements with a focus on the opportunity to establish automatic aid agreements, where feasible.



Threats/Challenges

Major emergencies stressing the available full-time and volunteer suppression division staffing and equipment must be considered as the community's population continues to grow (both in the residential and commercial sectors) and age. This is a challenge that needs to be considered by most communities in the Province of Ontario.

The best way to deal with such challenges is to plan ahead by using related industry standards and to look at comparable communities in relation to how they have dealt with community growth. However, in completing this type of review, the Fire Chief must be aware that no two communities are identical. Each community has its own unique challenges due to demographics, topography, and percentage of residential, commercial and industrial areas, along with transportation and road network challenges.

Another challenge seen by all communities is the so-called "50 year storms". Due to changes in climate, inclement weather incidents, such as freezing rain/ice storms, are becoming more commonplace and need to be part of the emergency response program for each community. This change in climate conditions along with the resulting frequency and severity of incidents has also predicated the need for a larger response component to these emergencies.

Daytime response by the volunteer/paid-on-call firefighters is a challenge due to their other commitments, such as full-time jobs within or outside the community. This is a challenge for most fire departments that depend on responses from the volunteer/paid-on-call contingent. A possible option to this dilemma is to actively recruit for volunteer firefighters that are on shift work or straight nights and are available in during daytime hours.

Another key challenge for EGES is the projected population growth within the community along with an increase of commercial, industrial and transportation developments. With a current population of approximately 25,000 people, and an expectation to grow to approximately 150,000 people by 2051, the Fire Department will be facing a significate increase in call volume as well as a marked change in traffic flow throughout the Town.

One area that will need to be monitored due to this growth (both in traffic and industry) is the Green Lane and 2nd Concession corridor – Woodbine to Yonge St. The Fire Chief should continue to track call volume and response times to this area as the present response from the Holland Landing fire station is hampered due to the residential areas that the fire trucks must navigate, along with the fact that Holland Landing fire station is dependent on volunteer/paid-on-call firefighter turnout, which also increases response times.



ESCI Update: (2022):

ESCI did not conduct a formal internal SWOT analysis. However, through over fifty stakeholder interviews and surveys, the following format presents opinions and observations.

Strengths:

ECSS continues to operate from three fire stations with the awareness that with community growth, an additional fire station, location still to be determined, is likely on the horizon.

The department is proud of its commitment to community safety through education, preventing fires, injuries, and promoting the annual Smoke and Carbon Monoxide Alarm Program.

In addition, ECSS continues to use a staffing model that is fiscally responsible. The department has a deep desire to continue to operate with a composite model across all three fire stations.

ECSS staff consistently demonstrated a spirit and desire to progress.

Weaknesses (Challenges):

Large geographical areas such as East Gwillimbury (238 sq. km) can make incident mitigation and management a challenge. Due to the large geographical area, some incidents will result in multi-unit response with extended response times to mitigate the emergency safely.

Another challenge of a composite model is consistent availability of a set number of resources. This can be addressed by the development of response agreements with neighboring fire departments who can offer support and assistance.

The composite model may result in different responding and arrival times for emergency vehicles. This means the initial crew arriving on a scene may have limited resources at the onset of an incident.

Most of the East Gwillimbury response area falls under the NFPA 1720 'rural' classification, which is a population density of less than five hundred people per square mile (two hundred per square kilometer) and suggests the standard of six firefighters on scene within fourteen minutes eighty percent of the time.

Based on the statistics from the Office of the Fire Marshal, the response time for the first arriving apparatus for composite departments in Ontario is 13min 36sec or less, 90% of the time. ECSS average response time for the first arriving apparatus is 13min 24sec or less, 90% of the time.



Response times are only one component for consideration and applicable standards are challenging to implement in their entirety. NFPA 1720 states that the authority having jurisdiction determines if the standard is applicable to its fire department. ECSS will use a variety of standards, data, and best practices to determine appropriate service levels.

Opportunities:

The opportunities cited in the 2016 FMP still exist. Response agreements are widely accepted as a means of communities supporting each other and enhancing service effectiveness without the cost of additional personnel provided there is a mutual and equivalent balance of benefit to all communities involved. For example, response agreements are a form of agreement where response units from different municipalities are simultaneously dispatched for incidents within a predetermined area. Other jurisdictions responding to an incident alongside the initial jurisdiction response, will create a heavier and potentially more effective response force.

While local control is usually the main obstacle to regionalization of the 8 fire departments, the willingness of East Gwillimbury and Georgina to consolidate and examine its benefits is a positive step for both communities and organizations. Potential efficiencies and future cost-avoidance as well as opportunities for increased professional development via a larger organization can enhance community service and employee well-being.

Threats:

All of the threats cited in the previous 2016 FMP still exist with a highlight to the call volume in the Holland Landing area. ECSS data shows that the area of highest call volume density continues to be served from the Holland Landing station (2-4). This station is staffed primarily with paid-on-call firefighters.

In addition, East Gwillimbury is recently recognized as the fastest growing community in Canada. ECSS continually monitors and adjusts its deployment strategies based on community growth. Regardless, any transition can create significant internal stress possibly affecting organizational effectiveness.

Through stakeholder surveys, there is a belief that over the course of the next several years, East Gwillimbury's emergency services department is progressing down the road of transitioning from a local composite fire department to a largely career department. These transitions can be challenging at whatever pace is chosen to proceed. The pace of progress is often a source of tension when engaging in discussions about assuming a proactive or reactive response philosophy to change. ECSS will use a variety of standards, data and best practices to determine the appropriate pace for any model transitions that need to be made.

Recommendation #2: Establish a framework:

ESCI recommends that ECSS continue to establish a framework for departmental growth that is appropriate for a composite department in East Gwillimbury. It is recommended that ECSS use information gathered from recommendation #1 to assist with this framework.

Cost:

ECSS staff to evaluate and budget finances and time accordingly.

Timeframe:

Ongoing



2.3 National Fire Protection Association (1201, 1221, 1710 and 1720)

To assist with EMT's review and related recommendations, reference has been made to National Fire Protection Association Standards – the North American benchmark for fire services.

NFPA Standard 1201 – Standard for Providing Fire and Emergency Services to the Public Section 4.3.5 notes:

- The Fire and Emergency Services Organization (FESO) shall provide customer service-oriented programs and procedures to accomplish the following:
 - 1. Prevent fire, injuries and deaths from emergencies and disasters
 - 2. Mitigate fire, injuries, deaths, property damage, and environmental damage from emergencies and disasters
 - 3. Recover from fires, emergencies and disasters
 - 4. Protect critical infrastructure
 - 5. Sustain economic viability
 - 6. Protect cultural resources

To accomplish this, an FESO must ensure open and timely communications with the CAO and governing body (Council); create a master plan for the organization; and ensure there are mutual aid and automatic aid programs in place, along with an asset control system and maintenance program.

To provide the fire department clearer focus on what the ultimate goals for emergency response criteria are, the NFPA suggests that response times should be used as a primary performance measure in fire departments. This is where NFPA 1710 and 1720 need to be considered. These two standards are utilized for the following:

- NFPA 1710 Standard refers to goals and expectations for career fire departments
- NFPA 1720 Standard refers to goals and expectation for volunteer fire departments

Note: More information relating to these two standards can be found in Section #4.

The fourth standard noted is NFPA 1221, which addresses the goals and objectives for the taking of calls for service and dispatching of these calls. East Gwillimbury Emergency Services receives its dispatching services from Richmond Hill Fire Department. EGES has adopted the use of response time measurements as a guide to evaluate their capabilities in relation to the previously noted NFPA standards. However, EGES's Establishing and Regulating By-law does not actually specify what response time criteria is expected of its Fire Department. This alone does not restrict EGES from

tracking and reporting on its level of service, on a year-to-year basis. In fact, this is a good practice for the Fire Chief, as it allows for a proper assessment of response types, number or responses and a thorough evaluation of response times to assess if the Fire Department is able to keep up with the demands of the community.

2.4 Establishing & Regulating By-Law

The current Establishing & Regulating By-Law, which was updated in June 2011, is now over six years old and should be reviewed by the Fire Chief for accuracy to assess its reflection of the community needs.

To assist the Fire Chief in meeting the needs and expectations of Council, the E&R By-law notes that the Fire Department shall respond to a variety of incidents (noted below) designed to protect the lives and property of the inhabitants of East-Gwillimbury. The following list has been extracted from the 2011 Establishing and Regulating By-law #2011-079:

ESCI Update: (2022):

NFPA standards are goals to strive for however, it is an imperfect task to try and achieve every national standard. However, even if the objectives identified within the standards may not be achievable or realistic, the models behind NFPA 1710 and 1720 still offer an approach that can be set in place to monitor the efficiency of the organization.

The annual evaluation section of NFPA 1720 (Section 4.4.2) states the following:

"4.4.2.1 The fire department shall evaluate its level of service, deployment delivery, and response time objectives on an annual basis.

4.4.2.2 The evaluations shall be based on data relating to level of service, deployment, and the achievement of each response time objective in each demand zone within the jurisdiction of the fire department."

Part of the intent of the standard is to have a measurable performance outcome and a standard in which to measure it against. Taking into account community risk, finances, values, operational standards, employee effectiveness and other factors, community leaders choose a level of service to provide to the community. NFPA standards are one source to help direct the discussion. The performance standard then becomes the performance objective and if community leaders decide to modify the level of service, the performance standard gets raised. Community leaders should periodically review the set performance standards along with outcomes to determine if adopted standards are being met.

Modernization:

NFPA 1720, Standard on Organization and Deployment of Fire Suppression Operations, Emergency Medical Operations, and Special Operations to the Public by Volunteer Fire Departments, sets a response standard of 14 minutes for 80% of all calls. This can be a starting point for discussion, and while this standard may not be achievable, 14 minutes to 50% of the calls may be. In addition, having this standard gives the community the opportunity to see where its risks are located, which then leads to a discussion about possible solutions.

Measurable outcomes and transparency are some of the easiest ways fire departments can provide transparency to their stakeholders. If a performance standard is being met, resources are sufficient or in excess. If a performance standard is not met, existing resources may need to be redeployed more efficiently, or the performance standard should be evaluated. Either way, transparency on the state of a local fire department is well-



documented.

Lastly, NFPA 1710 and 1720 are undergoing a revision that will be called NFPA 1750 and will combine both standards into one.

Recommendation #3: Obtain Council approval:

ESCI recommends the Fire Chief, with Town Council approvals, should adopt measurable performance standards/KPIs for each of the three lines of defence.

Cost:

ECSS staff to evaluate and budget finances and time accordingly.

Timeframe:

Medium (2 - 5 yrs)

Recommendation #4: Monitoring:

ESCI recommends the Fire Chief continuously monitor the department's overall performance based on the established and adopted standards.

Cost:

ECSS staff to evaluate and budget finances and time accordingly.

Timeframe:

Ongoing



Core Services:

Fire Suppression and Emergency Response:

- 1. Fire suppression services shall be delivered in both an offensive and defensive mode and shall include search and rescue operations, forcible entry, ventilation, protective exposure, salvage, and overhaul, as appropriate.
- 2. Emergency pre-hospital care responses and medical acts or other first aid/CPR service shall be maintained as per local protocol as appropriate and instituted as per the latest Emergency Service Agreement (tiered response agreement) and appropriate to the needs of the municipality as recommended by the Fire Chief and as agreed.
- 3. Special technical and/or rescue response services shall include performing automobile and/or equipment extrication using hand tools, air bags, and heavy hydraulic tools as required, and water/ice rescue (water based), confined space rescue (operations/limited technical level), and hazardous materials response (emergency awareness level), in accordance with available resources. Other specialized rescues (such as HUSAR, trench rescue, operational, technical level hazardous materials response, etc.) shall not be provided by East Gwillimbury Emergency Services. The Town may contract other agencies to provide this service in an emergency incident and EGES will provide assistance, as appropriate, to the level of skills and training afforded at the awareness level or its current capability.
- 4. The Ontario Firefighter's Curriculum, International Fire Service Training Association "Essentials of Firefighting", Ontario Fire Service Standards and other related industry standards and reference material may be used as reference guides for East Gwillimbury Emergency Services training as approved by the Fire Chief. All training will comply with the *Occupational Health and Safety Act* and applicable provincial legislation.

Fire and Life Safety Education:

- 1. Distribution of fire and life safety information and public education programs shall be administered in accordance with the FPPA and policies of the Department's Fire Prevention Division.
- 2. A residential home fire safety and smoke alarm awareness program shall be ongoing.
- 3. Smoke alarms for residential occupancies shall be provided to those in need.
- 4. Fire and life safety communiques shall be distributed using media tools and other outlets as appropriate.

The Commission on Fire Service Accreditation International, (which is viewed as a best practice in the fire service industry) recommends that a minimum of the past three years response times be reviewed. This review will offer an understanding of how the Department has been performing, along with identifying areas for possible improvement in relation to station location, vehicle and staffing distribution.

Evaluating response times is critical in reviewing a department's level of service delivery, but it is only one part of the overall response time criteria to be reviewed. Another area to be reviewed by a fire department is the reliability of a station's vehicle(s) to be available (for calls) within its response zone. More on this concept of reliability will be addressed later in this document. However, it should be noted that the more a station's vehicles are pulled outside of their response zones, the greater the probability exists for that unit not being available due to responding to calls in another district or region. Hence the need to track call volumes, call types, and the general location of the calls.

ESCI Update: (2022):

The current Establishing and Regulating By-law is #2011-079. The 2011 by-law replaced an eight-year old by-law dated 2003.

Recommendation #5: Bylaw amendment:

ESCI recommends the current Establish and Regulate By-Law, which is now 11 years old, be reviewed and updated as outlined in Section 8.4 of the existing by-law.

Cost: ECSS staff to evaluate and budget finances and time accordingly.

Timeframe: Short-term (0 – 2 yrs)

2.5 Commission on Fire Accreditation International (CFAI)

"When a Fire Department applies a model of risk assessment to help determine their level of emergency services commitment, they have moved from being reactive to being proactive." – quote from CFAI overview information.

In the Fire Service, the NFPA (National Fire Protection Association) standards are considered the benchmark to strive for. Many of these standards have, to a large degree, been adopted by the Office of the Fire Marshal and Emergency Management. The CFAI is considered the organization that has incorporated all national and local standards, which becomes the model for best practices for an organization.

Benefits of Accreditation:

- A system for risk assessment, decision making, and continuous improvement
- A plan for sustainment and self-assessment
- Agency performance objectives and performance measures



• Verification by peers

The CFAI program revolves around 10 categories, which are:

- 1. **Governance and Administration** includes such things as organizational reporting structure, establishing and regulating by-law requirements, etc.
- 2. Assessment and Planning evaluating the organization in relation to future planning
- 3. Goals and Objectives what are the goals of the fire service; do they have a strategic plan in place
- 4. **Financial Resources** does the organization have sufficient funding in place to effectively meet the needs of internal and external stakeholders
- 5. Programs this includes fire prevention, fire suppression, training, emergency management
- 6. **Physical Resources** what is the state of the fire stations and are they located in the best location to respond to the community in a timely manner
- 7. **Human Resources** staffing of the organization in all divisions and how does the fire service work with the municipality's Human Resources Department
- 8. **Training and Competency** review of all training programs based on what the Fire Department is mandated to provide
- 9. Essential Resources this section covers such things as water supply, communications/dispatch and administrative services
- 10. External Systems Relations includes such topics as mutual aid, automatic aid, third party agreements, etc.

All of these categories will be discussed within each related section of this FMP document.

ESCI Update: (2022):

In the latest version of the CFAI model (10th edition), an additional category or program discipline has been added, Health & Safety, which focuses on organizational practices to reduce employee injury and liability. Specifically, Health & Safety – does the department have adequate programs and processes in place that will help meet the goals of eliminating employee injuries and deaths, reducing liability to the organization, and ultimately making the organization more effective and efficient?

Modernization:

The accreditation model is often ignored when there is belief that the achievement of full accreditation status is not a possibility. This belief stems from the amount of organizational change that would be required to become compliant with the accreditation model or the lack of resources necessary to prepare for the evaluation. Some estimates are it takes at least a year of time for a single individual in a full-time capacity to create/compile the information required not including any organizational changes that would be required to meet accreditation.

However, even if the accreditation recognition is not feasible, it is still a strong and nationally recognized model for how to shape a fire service organization. Without it, most fire service leaders just perpetuate what they inherited or create their own. The accreditation model is one that leaders can embrace as full of direction that can improve the integrity of the organization amongst the community and staff.

The initial steps of building an accreditation model organization is to understand why the fire department exists in the first place. This is accomplished through a Community Risk Assessment which is currently in progress.

Recommendation #6: Accreditation:

ESCI recommends that ECSS consider and pursue full or partial accreditation with Commission On Fire Accreditation International (CFAI).

Cost:

ECSS staff to evaluate and budget finances and time accordingly.

Timeframe: Long term (5 -10 yrs)



2.6 **Stakeholder Surveys**

To get a clear understanding of how well EGES is meeting the needs of its staff and the community, surveys were conducted with both the internal staff of the EGES and external stakeholders.

To assist with the completion of the staff surveys, information meetings were held during the months of October and November 2016. The community survey was advertised through local media and was set up on the Department's website (in the form of an electronic survey). Within the community surveys, participants were also offered the opportunity to be part of a focus group meeting. This community stakeholder meeting was held on November 29th at the Town's Council Chambers.

During the months of October and November, meetings were also held with members of Council and with the Town's Administrative Officer (CAO).

Internal Surveys

During the FMP process, feedback was gathered from internal staff, which included firefighters, Administration, Training and Fire Prevention.

Much of the information received from the internal surveys identified the following:

- Most of the staff feel that EGES is doing a good job based on the current level of staff and equipment presently in place
- There is an overall desire/need for more training
- The major challenges for the Fire Department are with regard to succession planning, training, fire prevention and education along with emergency planning
- The top services that they feel are priority to the community are:
 - Firefighting
 - Rescue
 - Medical response
 - Fire prevention and community awareness programs
- In the future, staffing succession planning and retention of the volunteer firefighter component should be reviewed



External Surveys and Stakeholder Meeting Results

Input from the community is vital as it gives the Fire Department an accurate indication of how the public perceives the fire service and suggests areas for improvement from those with first-hand interaction with the Department.

The following input was received:

- Most respondents see the EGES as a dedicated and professional service
- The top three priorities noted by external respondents are:
 - That the Fire Department responds in a timely manner to calls for assistance
 - The presence of the Fire Department within the community in relation to public education and related safety training, and
 - The cost of the fire service
- The top three services noted by external respondents are:
 - Firefighting
 - o Medical Response
 - Public Education
- In relation to what is needed over the next 10 years, the top responses were:
 - Possibly more full-time staff to meet the growing demands of the community
 - More public safety education and attendance at community events
 - The ability of the Fire Department to grow with the community needs

Overall, both the internal and external surveys as well as the stakeholder meetings were positive about the services being offered by EGES. The primary focus we heard (both internally and externally) was ensuring that the Fire Department continues to expand as the community grows and that EGES can continue to provide a quality service to the community.



Recommendation(s)

1. It recommended that the Department actively recruit for volunteer/paid-on-call firefighters that work rotating shifts or straight nights to improve daytime response numbers by the volunteer/paid-on-call firefighters who are not available during daytime hours. Another option for consideration is to hire those that may not live in East Gwillimbury but do work in the area and have support from the local employer to occasionally leave work to attend emergency incidents.

<u>Associated Costs</u> (all costs are approximate)

• No associated costs

Timelines

• Recommendation #1 – Short-term (1 – 3 years)

ESCI Update: (2022):

As part of the update to the FMP, ESCI offered a survey to the community about their opinions of their fire department. In addition, ESCI conducted interviews with department staff and elected officials with the questions concentrating around the analysis of a possible consolidation with the Georgina Fire and Rescue Services.

ESCI conducted the interviews in late May and early June of 2022 with over 50 stakeholders including department staff. The community survey was open for approximately 2 months ending on July 31, 2022 and over 100 respondents provided input.

Internal Interviews Summary

- Most of the staff value the ability to be a part of the ECSS and serve the community.
- ECSS has a robust public education program and commitment.
- While there was widespread recognition that in the three lines of defense, ECSS prioritizes the first two lines of defense, while operations staff were less certain about the direction regarding the third line of defence.
- While all interviewees were open to the possibility of a consolidation, many were cautious in their support until sufficient justification was provided.

The top priorities expressed were:

- 1) What impact is there on the philosophy of the organization if a consolidation with Georgina were to take place?
- 2) As East Gwillimbury continues to grow, what impact will growth have on the fire department's makeup?

External Survey Results

In relation to the three lines of defence, community input was consistent with the previous survey where services ranked most important were:

- Fire Suppression
- Medical response
- Training

While there were a number of suggestions about future direction of the organization, the majority of the suggestions indicated an appreciation for what the department currently does for the community but would like to see quicker response times and continued adaptation to

the community's growth.

Modernization:

East Gwillimbury should prepare for not only population growth but a change in population character. In other words, the values of the long-standing East Gwillimbury communities may be subject to change with not only an increasing population but a demographically different population. Constant interaction with the community stakeholders through state-of-the-art communication technologies (younger generation will prefer) will be vital for the department to stay ahead of potential challenges and keep abreast on the values of the community.

The workforce in ECSS is also changing. There is a slow transition to a greater career force in process, but the workplace values of career firefighters can be different than those of paidon-call firefighters. The fire chief should expect to spend adequate time with a workforce that may want to contribute in different ways to the service than the traditional fire service and are still important to the organization and community.

Recommendation #7: Communication:

ESCI recommends the fire chief should continue to keep open communication channels with both the community and workforce. When possible, the fire chief should keep all staff up-todate on strategic objective timetables and implementation progress and involve the workforce in the implementation processes.

Cost:

Cost to be evaluated and contained within the annual operating budget.

Timeframe:

Ongoing



SECTION 3 – Risk Assessment

- 3.1 Community Risk Assessment
- 3.2 Simplified Risk Assessment
- 3.3 Integrated Risk Management Web Tool



Section 3: Risk Assessment

3.1 Community Risk Assessment – Current and Future Needs

When looking at a community risk assessment, it is important to first note that it is Council that sets the level of service within the community. Therefore, it is the Fire Chief's responsibility to inform Council on the risks that exist within the community. From that point, Council can make an educated decision based on the information and recommendations received by the Fire Chief.

The Fire Protection and Prevention Act, 1997, S.O. 1997, c. 4, outlines the responsibilities of a municipality, providing a framework for protecting citizens from fire:

- 2. (1) Every municipality shall,
 - (a) Establish a program in the municipality which must include public education with respect to fire safety and certain components of fire prevention; and
 - (b) Provide such other fire protection services as it determines may be necessary in accordance with its needs and circumstances.

Further, the Act provides a description for the methods of providing services; Methods of Providing

<u>Services</u>

(2) In discharging its responsibilities under subsection (1), a municipality shall:

- (a) appoint a community fire safety officer or a community fire safety team; or
- (b) establish a Fire Department.

The Town of East Gwillimbury has established a Fire Department as outlined in Section 2.2(b) of the *Fire Protection and Prevention Act*, 1997, S.O. 1997, c. 4. The level of service that therefore must be provided is further outlined in Section 2.1(b) of the *Act*. The level of service to be provided is determined by the needs and circumstances of the community and can be derived from conducting a Fire Masterplan for Council.

The 'needs' can be defined by the type of buildings, infrastructure, and demographics of the local area which in turn can be extrapolated into the types of services that would be offered and needed. The 'circumstances' are considered as the ability to afford the level of service to be provided.

Together, the needs and circumstances assist in identifying a level of service for the community. This combination meets the expectations of the public for safety and the affordability of this level provided. East Gwillimbury is currently experiencing significant growth in the community. While the majority of this growth is residential in design, there are commercial and industrial possibilities. This increase impacts the service delivery of the Fire Department where the need for service will rise along with the population.

ESCI Update: (2022):

East Gwillimbury continues to grow and was recently declared the fastest growing community in Canada. It has a potential growth rate of approximately 51% within the next ten years bringing the population from its current 37,000 to 50,100¹. This kind of population growth may require changes to the fire department and will be driven by a perpetual need to monitor risk proactively.

A proactive approach takes the form of preparation before the need exists or while the need is developing. A reactive approach takes the form of responding once the need is established and experienced. There are pros and cons to each.

In a proactive approach, the fire department adjusts to the needs of the community. The positive for this philosophy is the department continues its mission (to save lives and protect property) while managing the impacts of growth. If the pace growth of the fire service outweighs the pace of the growth of the community, this could lead to emergency services out of alignment with the community with an associated cost. While communities may be willing to accept nominal excesses for short periods of time, extended periods of excessive resources contribute to increased operational costs.

In a reactive approach, while the costs may directly fund an existing need, if there is an unexpected rapid growth, where the emergency services department hasn't grown, there may be consequences in the community in some form of loss.

Modernization:

York Region's identification of East Gwillimbury as an area of growth gives community leaders a strong anchor for creating a proactive management strategy. From the organization's perspective, this should include the anticipation of risk in quantity, quality, and geography. Far from knowing the exact timeframes of progress, emergency services can begin by proactively identifying potential risks, either an increased existing risks or new risks, and creating trigger points for actions.

Recommendation #8: Develop a Community Risk Assessment (CRA):

As directed by the Office of the Fire Marshal, complete the CRA by July 1, 2024 to replace the existing Simplified Risk Assessment (SRA).



Cost:

ECSS staff to evaluate and budget finances and time accordingly.

Timeframe:

Short term (0 - 2 yrs)

¹ – 2022 Adopted York Region Official Plan



3.2 Simplified Risk Assessment

As noted in the Ontario Fire Marshal's Public Fire Safety Guideline, PFSG 04-40A-03, "The simplified risk assessment (SRA) and ensuing fire concern profile will assist in identifying the degree to which these activities are required in accordance with local needs and circumstances. The simplified risk assessment is made up of the following components:

- demographic profile
- building stock profile
- local and provincial fire loss profiles
- information analysis and evaluation
- priority setting for compliance
- implementing solutions

Conducting a simplified risk assessment is a practical information gathering and analyzing exercise intended to create a community fire profile that will aid in identifying appropriate programs or activities that can be implemented to effectively address the community's fire safety needs."

The SRA is an integral building block in the data gathering process to understand the community that is served by the fire department. As the community continues to change, the document should continue to be updated as the results are only accurate to the time of which the review was conducted. NFPA 1730 Standard on *Organization and Deployment of Fire Prevention Inspection and Code Enforcement, Plan Review, Investigation, and Public Education Operations,* notes that this review should be conducted at a minimum every five (5) years or after significant change. This standard also establishes a process to identify and analyze community fire risks. This standard refers to the process as a Community Risk Assessment. There are seven (7) components of a Community Risk Assessment outlined in NFPA 1730. These components are:

- 1. Demographics
- 2. Geographic overview
- 3. Building stock
- 4. Fire experience
- 5. Responses
- 6. Hazards
- 7. Economic profile

Current Condition

The Simplified Risk Assessment (SRA) completed by the Fire Department illustrates that there has been significant building stock growth in the community (namely residential, but not exclusively). This growth has impacted the demographic profile and, consequently, the needs and circumstances for



the delivery of services by the Fire Department. As the population and infrastructure grow to meet the needs of the community, the types of calls and related frequency will need to be monitored by the Fire Department to ensure that they are in fact meeting the needs of the community and the internal training and equipment needs of its firefighters to do their jobs in an efficient and effective manner.

In relation to its Fire Prevention and Public Education initiatives, EGES' Community Education and Prevention Branch has ensured that it has a list of all the vulnerable occupancies (care facilities), schools and other special needs facilities that require attention and inspections due to legislated standards.

In 2013, the Town of East Gwillimbury had a Hazard Identification and Risk Assessment (HIRA) completed for them by the consulting firm of MNP LLP, based in Toronto. The HIRA is reviewed annually and updated where applicable in conjunction with the Region.

The findings of this town-wide review listed the following as the top three concerns:

- Severe summer storm heavy rainfall
- Tornado/ windstorm
- Hazardous materials incident transportation incident (rail lines)

The first two risks listed by MNP are out of the control of the Fire Department, but this does not mean that they shouldn't prepare for these incidents through training initiatives, identifying equipment needs and joint partnerships with other fire departments. EGES has been very proactive with other regional fire departments ensuring a Mutual Aid agreement is in place. The agreement is designed to allow for a seamless response by each community's fire department in support of each other when EGES' resources are exhausted due to a large-scale incident.

As for the hazardous material incident, EGES has identified what fire department(s) can be called upon to assist with any large-scale hazardous materials incidents. As such, EGES has done what can be accomplished in preparing for such large-scale incidents in a pro-active partnership with its bordering communities and their fire departments.

Future Needs

Understanding the community and its needs allows EGES to be proactive in education and enforcement programs for the community and to all fire department staff. Therefore, when fires occur within the community, the firefighters can be better prepared to cope with the fires and other related emergencies because they are trained, not only in the basics of firefighting but, in the special hazards that are found within the community. These hazards are noted in the SRA/CRA and HIRA conducted by the Town and its Fire Department.

As the community grows, the frequency of, and the need for service will grow. Based on this growth, there will be a future need for additional staff in the Community Education and Prevention, Operations and Training Branches. However, at this time, EGES appears to be managing the present level of call volume with the three fire stations and its compliment of staff.

ESCI Update: (2022):

All municipalities in Ontario have been directed to complete by July 1, 2024 a Community Risk Assessment (CRA) by the Office of the Fire Marshal. The CRA replaces the previous Simplified Risk Assessment (SRA) and identifies risks within the community and provides a foundation for operations.

Developing the CRA will include the following 9 profiles based on the O. Reg. 378/18: Community Risk Assessments (ontario.ca):

- 1) Geographic
- 2) Building stock
- 3) Critical infrastructure
- 4) Demographic
- 5) Hazard
- 6) Public safety
- 7) Community services
- 8) Economic
- Past loss and event history

A CRA is a process of identifying, analyzing, evaluating and prioritizing risks to public safety to inform decisions about the provision of fire protection services.

A HIRA is accomplished in parallel with the CRA and is intended to encompass the larger scale incidents that would require regional or provincial-level responses over an extended period of time.

Recommendation #9: Maintain a CRA:

Maintain a CRA framework to be used as a tool for the Town of East Gwillimbury to support the strategies of the organization, determine risk mitigation requirements, and provide justification during the annual budget process.

Cost:

ECSS staff to evaluate and budget finances and time accordingly.

Timeframe:

Ongoing



3.3 Integrated Risk Management Web Tool

The Ontario Fire Marshal's Communiqué 2014-12 introduced the Integrated Risk Management Tool to the Fire Service. The document notes:

"The IRM Web Tool was developed as part of a commitment made by the OFMEM to the Ontario Association of Fire Chiefs (OAFC) and other stakeholders. The IRM Web Tool can be used by all Ontario's municipalities and Fire Departments to determine building fire risks in their respective communities by taking into account building characteristics (building factors) and the three lines of defence against fire (Three Lines of Defence):

Line one: Public Fire safety education Line two: Fire safety standards and enforcement Line three: Emergency response"

The Integrated Risk Management Web Tool is built around the three lines of defence and intended for municipal and fire service decision-makers. The tool was designed to assist municipalities in fulfilling the responsibilities prescribed in Section 2 of the *Fire Protection and Prevention Act, 1997* (FPPA).

The concept of the IRM is a "building by building" assessment, but its goal is to go beyond simply taking stock of buildings within the community; it was intended to be a holistic approach that is meant to combine all of the fire department's efforts in relation to:

- Fire prevention and education initiatives, which includes updated community reviews through the use of the OFMEM Simplified Risk Assessment
- Fire station locations and ability to respond in an efficient and effective manner
- Identification of hazardous situations/locations within the community
- Training and equipping of the firefighters to execute their duties in a safe and efficient manner

The IRM approach is a combination of all facets of the fire service that is meant to combine a review of building stock, fire safety and prevention related issues to be addressed, ability to effectively and efficiently respond to emergencies and how well equipped and trained the firefighters are to deal with emergencies within the community. It should be realized that conducting a review of every building within the Town of East Gwillimbury may not be practical. Utilizing NFPA 1730 definitions of risk categories may guide Council in deciding the focus and service level within the community. Council should decide (with input from the Fire Chief) what the acceptable risk is to manage in the community based on the needs of the community and balanced with the circumstances to deliver the services.

NFPA 1730 defines the risks in three categories and provides examples for each. These risk categories are:

High-Risk Occupancy – an occupancy that has a history of a high frequency of fires, high potential for loss of life or economic loss, or that has a low or moderate history of fire or loss of life, but the occupants have a high dependency in the built-in fire protection features or staff to assist in evacuation during a fire or other emergency.

Examples: apartment buildings, hotels, dormitories, lodging and rooming, assembly, child care, detention, education, and health care

Moderate-Risk Occupancy – an occupancy that has a history of moderate frequency of fires or a moderate potential for loss of life or economic loss

Examples: ambulatory health care, and industrial

Low-Risk – an occupancy that has a history of low frequency of fires and minimal potential for loss of life or economic loss

Examples: storage, mercantile, and business

Current Condition

Based on information received from the Community Education and Prevention Branch, it would appear that the Branch has identified the number and location of vulnerable occupancies (care facilities) within the community, along with the number and type of schools. Since these facilities have unique educational and inspection needs, this type of information is critical and the Department should be commended on keeping such accurate records.

Along with the above noted information, the Department also needs to keep track of the following building stock within the Town of East Gwillimbury to ensure that they are meeting the inspection recommendations noted in the Fire Underwriters Survey as noted on the following page.

- Group A (Assembly)
- Group B (Institutional)
- Group C (Residential)
- Group D & E (Commercial)
- Group F (Industrial)
- Not Classified in OBC (e.g. trailer parks)

Utilizing the IRM tool, in conjunction with the guidance from NFPA 1730, will provide an overall picture of the resources, time, and tools required to keep the fire risks in the community to a manageable level, as defined by Council. It is important to note the number of buildings within East

Gwillimbury and the continual growth that is expected. This current and future building stock puts pressure on the Fire Prevention Officers to accomplish an adequate amount of inspections to ensure fire code compliance within the community. To determine the current staffing needs, NFPA 1730 outlines a five-step process within Appendix C of the standard. This sample staffing exercise is not part of the requirements of the standard, but forms a guide for informational purposes. It is important to restate that it is Council that sets the level of service within the community. This level of service must be based off the local needs and circumstances.

Information received supports that the Community Education and Prevention Branch (CEPB) has done a positive job in ensuring that ongoing inspections and education programs are being conducted (when resources allow). Fire Prevention Officers are duty-bound to conduct inspections upon request or complaint in accordance with the *Fire Prevention and Protection Act*. The FPD's focus is to go beyond what is required by legislation and to be more proactive within the community in relation to public education. They appear to be doing a commendable job in doing so, based on present staffing and resources.

However, it is recommended that the FPD review its inspection program to identify levels of desired frequency in relation to the inspections noted in the FUS Chart (noted below). The Fire Underwriters Survey supports and recommends that a level of frequency be identified by the Fire Department in its quest towards ensuring a fire safe community. The following "FUS Suggested Frequency Chart" should be utilized as an identified guideline for consideration by EGES.

Occupancy	FUS Benchmark	
Assembly (A)	3 to 6 months	
Institutional (B)	12 months	
Single Family Dwellings (C)	12 months	
Multi-Family Dwellings (C)	6 months	
Hotel/Motel (C)	6 months	
Mobile Homes & Trailers (C)	6 months	
Seasonal/Rec. Dwellings (C)	6 months	
Commercial (F)	12 months	
Industrial (F)	3 to 6 months	

FUS Suggested Frequency Chart:

Future Needs

The utilization of the IRM tool will provide an understanding of a fire risk building-by-building that can be extrapolated to show the risk in given areas. Upon updating the Simplified Risk Assessment, the IRM tool could be used to begin the process of measuring the community for fire risk. A thorough risk assessment can also avoid invalid comparisons between your fire department and others. A

municipality with a similar population may have very different fire risks, and therefore very different fire protection needs. A thorough risk assessment will ensure that such comparisons are valid. By providing a valid basis for comparison, a sufficient risk assessment can also provide confidence that innovations introduced elsewhere can be successfully applied in your municipality.

ESCI Update: (2022):

The Integrated Risk Management tool (IRM) is no longer available. This has been replaced by the CRA. Most fire department management software packages now include this type of occupancy tracking module. ECSS uses Firehouse software to track their inspections. In addition, ECSS uses Survey123 to conduct home visits annually to validate the presence of working smoke and carbon monoxide alarms.

Modernization:

With respect to the 2nd line of defence, inspections ensure owners and occupancies are educated and in compliance with the fire code. Since ECSS places high value on the first two lines of defence, conducting regular periodic inspections should be a priority of the organization. Currently, ECSS has a proactive compliance inspection schedule for all occupancy types within the municipality.

The next practical step to enhance the application of the data collection would be to make the data available to responders. Some fire departments refer to this as pre-planning. Suppression crews perform tactical planning on properties using various type of fire and hazard possibilities, developing strategies ahead of time, practicing them ahead of an actual emergency. Sometimes this is at an actual location and other times it is classroom. Either way, knowledge of building construction, layout, and content contributes to tactic selection and execution. Fire departments are now taking the gathered data, including floor plans if they are available or have internal graphic expertise, and making them available to suppression forces so that while responding to a call, personnel can educate themselves on the building they are responding to and be ready to execute any pre-decided tactics. This makes an emergency safer, managed more efficiently and consequently greatly reduces loss potential.

In order to accomplish this, all responding units require laptops or an equivalent technology with access to the database collection which can be done real-time through a wireless connection or through data that is periodically loaded and updated on each computer.



Recommendation #10: Technology:

ESCI recommends that ECSS should continue to equip and upgrade applicable apparatus with adequate technology and data access to engage in preplanning and on scene operations.

Cost:

ECSS staff to evaluate and budget finances and time accordingly.

Timeframe:

Ongoing



3.3.1 Home Fire Sprinklers

The NFPA, along with the Ontario Association of Fire Chiefs, are strong supporters of home sprinkler systems as a way to reduce the risk to life and property from fire.

In a recent NFPA on-line article, it was explained that because fire sprinklers react so quickly, they can dramatically reduce the heat, flames, and smoke produced in a fire. Properly installed and maintained fire sprinklers help save lives.

Fire sprinklers have been around for more than a century, protecting commercial and industrial properties and public buildings. What many people don't realize is that the same life-saving technology is also available for homes – where roughly 85% of civilian deaths occur.

Facts about home fire sprinklers

Unfortunately, due to the lack of Canadian statistics, we must rely on American figures. However, since there are so many similarities in building construction, the statistics represent an accurate reflection of the Canadian experience.

Automatic sprinklers are highly effective and reliable elements of total system designs for fire protection in buildings. According to an American Housing Survey, 4.6% of occupied homes (including multi-unit) had sprinklers in 2009, up from 3.9% in 2007, and 18.5% of occupied homes built in the previous four years.

Source: U.S. Experience with Sprinklers

- 85% of all U.S. fire deaths occur in the home
- Home fire sprinklers can control and may even extinguish a fire in less time than it would take the fire department to arrive on the scene
- Only the sprinkler closest to the fire will activate, spraying water directly on the fire. In 84% of home fires where the sprinklers operate, just one sprinkler initiates
- If you have a fire in your home, the risk of dying is cut by about one-third when smoke alarms are present (or about half if the smoke alarms are working), while automatic fire sprinkler systems cut the risk of dying by about 80%
- In a home with sprinklers, the average property loss per fire is cut by about 70% (compared to fires where sprinklers are not present)
- The cost of installing home fire sprinklers averages \$1.35 per sprinklered square foot

The <u>Home Fire Sprinkler Coalition</u> (HFSC) is a leading resource for accurate, non-commercial information and materials about home fire sprinklers for consumers, the fire service, builders, and other professionals.

By working with the developers, the public and other fire safety organizations in promoting the installation of home sprinkler systems, EGES would be demonstrating a pro-active approach in relation to educating the public on another viable option for home owners to help reduce the risk from fire. During EMT's review and meetings, it was noted that the Fire Chief is in full support of such initiatives and as such promotes residential sprinkler systems where ever possible. This practice of promotion sprinkler systems should continue to demonstrate the Department's commitment to fire safety in the community.

Recommendation(s)

- 2. It is recommended that upon completion of the SRA/CRA and IRM, the Fire Chief provides Council with a draft policy for review and passage that outlines a fire inspection program to address identified needs and expected outcomes of the program. This program should outline the building types and the frequency of inspections.
- 3. It is recommended that the Fire Department meet with appropriate local community groups to form a partnership in relation to organizing fire safety and public education events that can be tailored to the unique needs and challenges within the community.
 - In the community stakeholder meeting held on November 29, 2016, the idea of greater community utilization was noted, along with more use of electronic media for public education awareness.

<u>Associated Costs</u> (all costs are approximate)

 No cost associated with the initial development of these recommendations (staff time only), but once approved, then new/updated programs that may evolve from the recommendations could incur some associated costs.

Timelines

• Recommendations 2 & 3: short-term (1 – 3 years)



ESCI UPDATE: (2022):

Over the past 5 years, there hasn't been any uptake from the residential home builders, related to the sprinkler system installation.

Update to the NFPA US Experience with Sprinklers Report - Oct 2021:

* 5% of home contain home sprinklers

In sprinklered properties

- Civilian fatality rate 88% lower
- Civilian Injury rate 28% lower
- Property loss 62% lower
- Fire spread confined to room of origin 97%
- Fire controlled 96%
- 89% fires managed by 1 sprinkler, 99.5% by 5 or fewer

With sprinklered residential fires,

- 1% of fatalities
- 5% of injuries
- 3% of total property loss

Where smoke alarms are present, the statistics are:

- 28 percent lower when battery-powered smoke alarms were present, but AES protection was not
- 46 percent lower when smoke alarms with any power source were present but AES protection was not
- 66 percent lower when hardwired smoke alarms were present but AES protection was not
- 89 percent lower when sprinklers and hardwired smoke alarms were present

Residential sprinkler systems are a point of debate between the fire service and the building construction industry. The National Fire Sprinkler Association estimates the average cost of home sprinkler installation in new construction is \$1.35 USD/ft² or \$3,375 for a 2,500 ft² home. Other sources report costs lower and higher depending on the state of the home and the sprinkler configuration. The building industry projects higher costs of such nature that it can affect home-purchasing ability.

While the value comparison is sometimes like comparing apples and oranges, i.e. risk of less certain fire/death to the housing costs, a reasonable middle-of-the-road solution is for local communities to mandate with new single-family residential development, the offering of residential sprinkler systems complete with statistical supports and costs. The fire department should validate (or provide) the statistical support and costs for sprinkler systems with input from the builder on necessary costs.

A second option is to move away from the all/nothing concept of home sprinkler protection by having legislation that allows partial home sprinkler installation in those areas that are identified as having the highest potential of fires starting, i.e. the kitchen and furnace area.

ECSS sees the benefit in residential sprinkler systems as a holistic approach to fire protection however, the emphasis should always be on early detection through the use of smoke alarms. Residential sprinkler systems may lead to:

- 1) The reduction of life loss and injuries
- Reduction of property loss
- 3) Reduced risk for fire suppression operations

Recommendation #11: Residential Sprinklers:

ESCI recommends the fire chief and the fire prevention staff continue to work with all stakeholders to promote increased use of residential sprinklers.

Cost:

ECSS staff to evaluate and budget finances and time accordingly.

Timeframe:

Long term (5 - 10 yrs)



SECTION 4 – Department Staffing & Related Programs

- 4.1 Administration Division
- 4.2 Fire Prevention and Public Education
- 4.3 Training & Education Division
- 4.4 Suppression/Operations Full-time& Volunteer

Section 4: Department Staffing

Within the scope of work noted in the original Request for Proposal document, staffing needs was identified as a priority in which EMT was to review the capabilities of existing staffing and identify future needs for each of the following divisions: Suppression, Training, Prevention and Administration.

When considering the overall staffing needs for the Department, some of the key questions that should be considered are:

- Is there a proper level of senior staff to manage the Department and its divisions?
- Is there adequate administrative support staff to assist with such things as records management and addressing day-to-day operations of the Department?
- Is there a need for other support staff in relation to vehicle and facility maintenance?
- When does a Fire Department switch to a full-time fire service, no longer dependent on response support from volunteer/paid-on-call firefighters?

This section will discuss the following branches:

- Administration Community Education and Prevention
- Training
- Operations

Fire Department Organizational Overview

The Fire Chief of EGES reports to the Town's Chief Administrative Officer (CAO) in a council-manager style of government. The Fire Chief serves as the head of the Fire Department and is supported by:

- Deputy Chief
- One full-time Administrative Assistant
- A Training Officer
- Community Education and Prevention Branch consisting of a Fire Prevention Officer, a Fire Inspector and a Public Educator

As previously noted, the EGES organizational chart identifies a present strength of 16 full-time firefighters, an approved roster of 81 volunteer/paid-on-call firefighters, and seven administrative/headquarters staff (which includes the Fire Chief, Deputy Fire Chief, Administrative Assistant, Community Education and Prevention Branch, and Training).

To make an informed decision on staffing requirements, consideration is dependent on the following points:

- Does the Fire Department have an approved response criterion as a baseline?
 - Has Council given direction to the Fire Chief (based on his recommendations) on expected response times that are to be met by the Fire Department?
 - If so, is the Department meeting this response criterion on a consistent basis or is it struggling to meet the response times and perhaps falling behind?
- Does the Department have issues/concerns with getting enough volunteer/paid-on-call firefighters to respond during daytime hours (or other times) on a consistent basis to ensure a viable level or response (this is a key question for the Holland Landing and Mount Albert fire stations as they are dependent on volunteers for response to this area)?
 - Even though the Queensville Station can send a full-time crew to the other areas when available, what are the response times and volunteer compliment when Queensville is not able to respond?
- What local and national standards and guidelines exist to help direct the Fire Department in its decisions relating to station location and staffing models specifically, NFPA 1710 and 1720 along with reference to the CFAI "industry best practices" recommendations?
- What growth or decrease in population and industry is occurring that mayprecipitate more or less fire stations and staffing?

For fire departments in Ontario, there are three main standards and industry best practices that are considered. First, there is the Public Safety Guidelines that are created and distributed by the Office of the Fire Marshal and Emergency Management. These Guidelines advise fire services in relation to all aspects of delivering Fire Prevention, Fire Suppression and fire station location programs.

Second, there are industry best practices in the form of the National Fire Protection Association's 1201, 1710, 1720 and 1730 standards, which offer guidance in relation to:

- 1201 Standard for Providing Fire and Emergency Services to the Public
- 1710 Standard for Career Fire Departments
- 1720 Standard for Volunteer Fire Departments
- 1730 Standard on Fire Prevention, Code Enforcement and Public Education.

And third, there is the Fire Underwriters Survey. This FMP project enlisted the services of the FUS group to conduct a review and make recommendations based on their own proprietary formulas and expected industry criteria for community fire protection.

4.1 National Fire Protection Association Standards

There a numerous NFPA standards in relation to fire service expectations and fire safety, in general. However, this section of the FMP will focus on sections 1201, 1710, 1720 and 1730.

NFPA 1201 - Standard for Providing Fire and Emergency Services to the Public

Based on this standard, the Fire and Emergency Services Organization (FESO) shall provide customer service-oriented programs and procedures to accomplish the following:

- 1. Prevent fire, injuries and deaths from emergencies and disasters
- 2. Mitigate fire, injuries, deaths, property damage, and environmental damage from emergencies and disasters
- 3. Recover from fires, emergencies and disasters
- 4. Protect critical infrastructure
- 5. Sustain economic viability
- 6. Protect cultural resources

NFPA 1710 and 1720 - Career and Volunteer Fire Departments

Before discussing the success that EGES is having in relation to meeting one or both of these standards, it should be noted that when a fire department has a level of volunteer emergency personnel comprising 85 percent or greater, it is viewed as a Volunteer Fire Department. Presently EGES is at the 85 percent mark so its focus should be in relation to the 1720 Standard, but if more fulltime firefighter emergency services personnel are hired, then greater focus on the 1710 Career Standard would need to be considered in relation to response time benchmarks.

As for the 1710 and 1720 standards:

- NFPA 1710 in relation to the career firefighter component, chapter 4 notes, the expectation is that the crew is able to:
 - o turnout (respond) from the station within 80 seconds, 90 percent of the time,
 - with a travel time of 240 seconds (4 minutes) for the first unit to arrive on scene, 90 percent of the time in the primary response area,
 - and a travel time of 480 seconds (8 minutes) for the remainder of the response contingent,
 90 percent of the time.



- NFPA 1720 for volunteer fire departments chapter 4.3.1 notes the following for the deployment of volunteer firefighters:
 - *"the Fire Department shall identify minimum staffing requirements to ensure that a sufficient number of members are available to operate safely and effectively.*
 - In Urban areas (population greater than 1000 per square mile), there should be a minimum response of 15 staff within 9 minutes, 80 percent of the time
 - In Suburban areas (population of 500 1000 per square mile), there should be a minimum response of **10 staff within 10 minutes**, 80 percent of the time
 - In Rural areas (population of less than 500 per square mile), there should be a minimum response of 6 staff within 14 minutes, 80 percent of the time."

To accomplish this, as noted in the NFPA Standards, the fire department should endeavour to meet the stated minimum response standards based on responding to a 2,000-sq. ft. single family dwelling. The dwelling (noted in the Standard) does not have a basement or other exposures (buildings close enough to each other to create a greater possibility for fire spread). However, most homes in East Gwillimbury have basements and are built close enough to each other to create that "exposure" for potential fire spread, which must be considered by the Fire Department in its response efforts.

Presently, EGES is diligently working at meeting the NFPA 1720 standard in relation to population verses staff/response times. Based on response data review and discussions with the Fire Chief, EGES is demonstrating a strong level of success in meeting the response criteria. It should also be noted that with its compliment of dedicated full-time and volunteer staff, they are also doing an admirable job at meeting the needs and expectations of the community, as noted by the input received through the community surveys and stakeholder meeting.

A question that is often posed on composite fire departments is that of when the department should consider moving to a solely career model, eliminating the reliance on volunteer/paid-on-call firefighters. There is no standard that specifically identifies the tipping point for this move; it is based on the level of service set by the community's Council, coupled with regular reports by the Fire Chief on how the Department is meeting service level expectations.

There are many factors including the number of volunteer/paid-on-call firefighters arriving when paged out, how quickly they respond to the page, what the turnout is based on, the time of the day and day of the week (e.g. volunteer availability during day shift vs. night shift), etc.

The volunteer/paid-on-call firefighters must be provided with the same minimum training certifications and equipment. Recruitment and retention of volunteers is becoming more of a challenge with the increasing training that they must commit to on an annual basis and high staff

turnover with many younger volunteer/paid-on-call firefighters actively looking for fulltime firefighting careers.

Some composite fire departments have identified where to focus additional career firefighters by identifying call volume, growth of the community, and, more specifically, the times of the day that are the most challenging for volunteer/paid-on-call firefighter responses. As with most fire departments, the daytime hours from Monday to Friday are the greatest challenge for the volunteer/paid-on-call response due to fact that many of them are either at work, school or taking care of family during the daytime hours. As such, some departments initially focus a full-time component that works Monday to Friday. Currently, EGES has 24/7 coverage at its Queensville Station.

Another indicator for making this decision is tracking the number of firefighters that arrive at the fire station to respond. If the standard set by the Department is that three or more volunteer/paid-on-call firefighters must arrive at the station before the fire truck can respond, then this should be monitored along with how many times a station is not able to muster up the needed personnel to compile an effective response force. This type of monitoring would be more suitable to the Mount Albert and Holland Landing fire stations as they are reliant on the volunteer/paid-on-call firefighters.

In summary, going to an entirely full-time service is a large cost to the community and this is why many communities have accomplished this in stages to meet the present needs. East Gwillimbury's model of a composite fire department is a very cost-effective form of fire protection for a community of its size.

4.2 Administration Branch

The present Administrative Branch consists of the Fire Chief, the Deputy Fire Chief and one full-time Administrative Assistant.

4.2.1 Commission on Fire Accreditation International

The CFAI Accreditation program has a specific section that evaluates the administration component of a Fire Department. In this section, the following points are noted:

Category 9C: Administrative Support and Office Systems

Administrative support services and general office systems are in place with adequate staff to efficiently and effectively conduct and manage the agency's administrative functions, such as organizational planning and assessment, resource coordination, data analysis/research, records keeping, reporting, business communications, public interaction, and purchasing.

With all this in mind, it was noted during the creation of the FMP that there is a total of 3 full-time administrative staff. Due to the size of EGES, it was identified that the administrative staff are challenged to meet the daily demands of the Department, along with ensuring that all Departmental data and documents are kept up to date. As such, it is recommended that for the immediate future, consideration be given to the hiring of a part-time Administrative Assistant to cover for times when the present full-time Administrative Assistant is out of the office, whether that be due to illness, vacation or other planned absences.

4.3 Fire Prevention and Public Education

Fire prevention and public education are number one in relation to the three lines of defence as noted by the Office of the Fire Marshal and Emergency Management. As such, fire prevention and public education should be considered a priority.

As already noted in this document, the *Fire Protection and Prevention Act* (FPPA) notes in section 2.2(a) that a community must supply fire safety education and fire prevention programs to its community through the appointment of a public safety officer or a community fire safety team OR (b) establish a fire department.

NFPA 1730, which is the standard relating to Fire Prevention and Public Education, notes in section 4.2.2 that the Fire Prevention Organization shall have an organizational structure of the size and complexity required to accomplish its mission. To accomplish this, NFPA 1730 offers a formula for the head of fire prevention to utilize.

4.3.1 Determination of Current Staffing Requirements

To determine the current staffing needs, NFPA 1730 outlines a five-step process within Annex "C" of the standards. This sample staffing exercise is not part of the requirements of the standard, but forms a guide for informational purposes. It is important to restate that it is Council that sets the level of service within the community. This level of service must be based off the local needs and circumstances.

Note: Annex C is not a part of the requirements of this NFPA document, but is included for informational purposes only.

The five-step process involves a review of the following items:

Step 1 – Scope of Service, Duties, and Desired Outputs

Identify the services and duties that are performed within the scope of the organization. Outputs should be specific, measurable, reproducible, and time limited. Among the elements can be the following:

- Administration
- Data collection, analysis
- Delivery
- Authority/responsibility
- Roles and responsibilities
- Local variables
- Budgetary considerations
- Impact of risk assessment

Step 2: Time Demand

Using the worksheets in Table C.2.2(a) through Table C.2.2(d), quantify the time necessary to develop, deliver, and evaluate the various services and duties identified in Step 1, taking into account the following:

- Local nuances
- Resources that affect personnel needs

<u>Plan Review</u> - Refer to Plan Review Services Table A.7.9.2 of the standard to determine Time Demand.

Step 3: Required Personnel Hours

Based on Step 2 and historical performance data, convert the demand for services to annual personnel hours required for each program [see Table C.2.3(a) through Table C.2.3(e)]. Add any necessary and identifiable time not already included in the total performance data, including the following:

- Development/preparation
- Service
- Evaluation
- Commute
- Prioritization

Step 4: Personnel Availability and Adjustment Factor

Average personnel availability should be calculated, taking into account the following:

- Holiday
- Jury duty
- Military leave
- Annual leave/vacation
- Training

- Sick leave
- Fatigue/delays/other

Example: Average personnel availability is calculated for holiday, annual, and sick leave per personnel member (see Table C.2.4).

Step 5: Calculate Total Personnel Required

Division of the unassigned personnel hours by the adjustment factor will determine the amount of personnel (persons/year) required. Any fractional values can be rounded up or down to the next integer value. Rounding up provides potential reserve capacity; rounding down means potential overtime or assignment of additional services conducted by personnel. (Personnel can include people from other agencies within the entity, community, private companies, or volunteer organizations.) Correct calculations based on the following:

- (1) Budgetary validation
- (2) Rounding up/down
- (3) Determining reserve capacity
- (4) Impact of non-personnel resources (materials, equipment, vehicles) on personnel

More information on this staffing equation can be found within the NFPA 1730 standard. The Fire Prevention Division should assess the previous five steps and evaluate their present level of activity and the future goals of the Divisions.

To assist in this process, the Community Education and Prevention Branch should more closely track the actual time spent on each of the Fire Prevention Office activities (ranging from site plan reviews, routine inspections, licensing, complaints, and requests, to name a few). Further, reporting should include identifying the number of public education events including the numbers of adults and children reached. By identifying the time spent on each project and collating this into approximate times, the CEPB can then use those hours spent as a baseline figure in applying future initiatives.

The FUS group is very supportive of public education as a first line of fire safety defence within a community and support the concept of one Fire Prevention Officer per 15,000 to 20,000 population. Based on this formula, EGES is presently well equipped for fire prevention staffing, however based on anticipated growth additional FPO/FPI staff will be required within the next 10 years.

Further to what has already been noted by the NFPA and the FUS, the CFAI outlines the following in relation to fire prevention and public education:

• A public education program is in place and directed toward reducing specific risks in a manner consistent with the agency's mission and as identified within the community risk assessment



and standards of cover. The agency should conduct a thorough risk-analysis as part of activities in Category 2 to determine the need for specific public education programs.

Along with the information noted in the previous paragraphs, the utilization of existing resources is a cost-effective option for the promotion of fire prevention and public education programs. To accomplish this, some fire departments have trained most, if not all of their career fire suppression staff to be certified to conduct fire prevention/public education related inspections and programs. This not only brings more resources to the table, it also enhances the level of fire safety awareness by those trained staff.

EGES has acknowledged that it is working towards this endeavour. As such, it should continue to enhance the training and certification of its Fire Officers in the areas of fire prevention and public education trained and certified to at least:

- NFPA 1031 Fire Inspector I, and
- NFPA 1035 Fire and Life Safety Educator I

ESCI Update: (2022):

Since the last update, the following is the latest staffing list.

- One Deputy Chief
- One Assistant Deputy Chief (New)
- One full-time Administrative Assistant
- One Education and Development Officer (Training)
- Community Education and Prevention Branch consisting of
 - o One Fire Prevention Officer
 - Two Fire Inspectors (One new)
 - $\circ \quad \text{One Public Educator} \quad$

In addition, full-time suppression staffing increased from sixteen to eighteen while the number of paid-on-call personnel has remained the same at 80.

ECSS is a composite fire department as defined by the NFPA standards. When career staffing makes up eighty-five percent of the total workforce, this will be considered a career department. Currently, only 32 out of 441 (7%) of Ontario municipalities have entirely career fire service. With this new definition, elements of the NFPA 1710 standard can be considered as viable performance standards.

Composite fire departments can adopt two approaches to performance standards. The first is to have a single standard that takes into consideration that part of the firefighting force (paid-on-call)

will be responding within eight to ten minutes.

The second approach is to have a performance standard that applies to the career portion of the department only and is separate from the paid-on-call portion of the department.

An example here would be that turnout times for career staff must be within ninety seconds of the dispatched call while turnout times for the paid-on-call staff could be six to eight minutes of being dispatch.

A challenge that often occurs is that capabilities become the exclusive driver of response model selection rather than multiple drivers that include risk. In other words, rather than consider a response model change, it can be easier to reduce performance standards to meet the current capabilities. Alternatively, you can adjust your current capabilities to meet performance standards. Example: redeploy current staff to a higher call volume area.

The delivery of fire and emergency services is pressured by economic, political, social, technological, and legislative impacts. Responding to those demands includes a modernized approach to training that aligns with established performance standards and the organization's service delivery.

Recommendation #12: Staffing:

ESCI recommends that ECSS monitors staffing levels and take a modernized approach to training that includes advanced adult educational principles, course design and development, and oversight of the varied technical skills and abilities required to meet identified performance standards as approved by Council.

Cost:

ECSS staff to evaluate and budget finances and time accordingly.

Timeframe:

Ongoing



4.4 Training and Education Branch

A fire service is only capable of providing effective levels of protection to its community if it is properly trained (and equipped) to deliver these services. Firefighters must be prepared to apply a diverse and demanding set of skills to meet the needs of a modern fire service. Whether assigned to Administration, Community Education and Prevention or Operations, firefighters must have the knowledge and skills necessary to provide reliable fire protection.

EGES has one full-time Training Officer who is responsible for identifying the training needs of the suppression staff based on industry requirements. The Training Officer is responsible for planning and tracking the training of both full-time and volunteer/paid-on-call firefighters.

The Training Officer is very active in relation to ensuring that all required training programs are being addressed to the best of the Department's ability. However, it was found that the Department does lack a proper training facility to conduct regular hands-on programs such as live fire training and other specialized programs that require more training props outside of those available at the fire stations.

NFPA 1201 – Providing Fire and Emergency Services to the Public notes in relation to training and professional development that:

• **Purpose.** The Fire & Emergency Services Organization shall have training and education programs and policies to ensure that personnel are trained and that competency is maintained to effectively, efficiently, and safely execute all responsibilities.

Presently, the Training Officer is aware of the program needs and facility requirements and has indicated that he is tracking much of this. However, to verify in a more formal manner that the Training Division is meeting the related NFPA program recommendations, the Training Officer should identify:

- What training programs are required in relation to the services that EGES is providing
- The number of hours that are required to meet each of those training needs
- Resources required to accomplish this training
- Joint partnerships with bordering fire departments and private organizations that can be entered into to achieve the training requirements identified by the Training Officer, and
- Should continue to enhance the annual and multi-year program development, with noted goals and expectations, which are measured and reported in relation to completion success rate at the end of each year

4.4.1 Commission on Fire Accreditation International

The CFAI Accreditation program has a specific section that evaluates the training component of a fire department. In this section, the following points are noted:

- Category VIII: Training and Competency
 - Training and educational resource programs express the philosophy of the organization they serve and are central to its mission. Learning resources should include a library; other collections of materials that support teaching and learning; instructional methodologies and technologies; support services; distribution and maintenance systems for equipment and materials; instructional information systems, such as computers and software, telecommunications, other audio-visual media, and facilities to utilize such equipment and services. If the agency does not have these resources available internally, external resources are identified and the agency has a plan in place to ensure compliance with training and education requirements.

Based on EMT's review, it is recommended that EGES continue to search out opportunities to conduct joint training programs with other N4 departments by securing/scheduling neighboring training facilities. It is also recommended that EGES explore the opportunity to build a training facility within the N4 capture area, which could be a cost-effective measure for all the N4 departments. This training facility could start off with simply securing land, which is located within a central area that can be easily accessed by all four fire departments. Once that land is secured, then training pads, structures and more can be built as time and finances allow.

In the meantime, as previously noted, all four fire departments should continue to investigate opportunities to conduct more collaborative training programs.

4.5 Recruitment and Retention of Volunteer/Paid-on-call Firefighters

East Gwillimbury Emergency Services, as with many other fire departments, faces challenges when it comes to retention of its volunteer/paid-on-call firefighters. This is not a reflection of the fire department, but simply a reflection of the need for many of these firefighters to move to other communities for work, educational or even family needs. This, however, does put a strain on the department in the areas of recruitment, training and staffing of the fire stations.

The Office of the Fire Marshal and Emergency Management has put out a document on recruitment and retention in an effort to offer some criteria and/or guidelines that departments can utilize. Refer to Appendix "D" for the document.

Some of these points relate to enhancing training and special projects for the staff to become more involved in, such as:

- Long service awards in the form of remuneration or a stipend
- Education assistance programs to support them in their professional development
- Increased training opportunities

All of these concepts are great, but have limited effect if the community is not offering the desired employment, education or housing needs of the firefighters.

Recommendation(s)

- 4. It is recommended that to verify that the Training and Education Branch is meeting related NFPA (and other) training program recommendations, the Training Officer should identify:
 - What training programs are required in relation to the services that EGES is providing
 - The number of hours that are required to meet each of those training needs
 - Resources required to accomplish this training
 - Joint partnerships with bordering fire departments and private organizations that can be entered into to achieve the training requirements identified by the Training Officer, and
 - Should continue to enhance the annual and multi-year program development, with noted goals and expectations, which are measured and reported in relation to completion and success rate at the end of each year
- 5. EGES should continue to search out opportunities to conduct joint training programs with other N4 departments by securing/scheduling neighboring training facilities whenever possible.
- 6. It is recommended that EGES explore partnership opportunities to build a training facility within the N4 capture area, which could be a cost-effective measure for all the N4 departments. This training facility could start off with simply securing land, which is located within a somewhat central area and can be easily accessed by all four fire departments. Once that land is secured, then training pads, structures and more can be built as time and finances allow.
 - Another option available is to inventory present facilities and what opportunities these offer for joint training programs, whether that be for present training needs and/or for recruit firefighter training.

- 7. It is recommended that continued enhancement of the full-time Fire Officer resources be incorporated into an annual fire prevention program on a more formal basis. To accomplish this, all full-time officers should be trained and certified to at least:
 - NFPA 1031 Fire Inspector I, and
 - NFPA 1035 Fire and Life Safety Educator I

By having all full-time officers trained to the noted levels, EGES will have a greater number of resources to draw upon in its public fire safety education and inspection programs.

- 8. To prepare for future staffing retirements and/or promotions, succession planning for Community Education and Prevention Branch and Training Branch personnel should be addressed to ensure trained personnel are ready to take over when the existing personnel retire.
- 9. The Fire Chief should investigate opportunities to promote retention of the volunteer/paidon-call firefighters as noted in the OFMEM document. The Fire Chief should continually recruit for volunteer/paid-on-call firefighters in areas that are presently understaffed or have issues with response numbers to calls.
- 10. The Department should complete certification for staff for each position (that requires or recommends certification) and ensure that certifications are maintained.

<u>Associated Costs</u> (all costs are approximate)

- Recommendation # 4: No costs for the training time assessment
- Recommendation # 5: No costs if a mutual resource sharing agreement is reached
- Recommendation # 6: No costs to develop the relationships costs of the training centre to be determined at the time
- Recommendation # 7: Minimal costs by providing the training internally
- Recommendation # 8: Costs of courses / training to ensure staff are prepared for the succession plan no costs at this time
- Recommendation # 9: No identified costs at this time for the retention of volunteer/paidon-call firefighters. Depending on recommendations made by the Fire Chief, costs may be incurred.
- Recommendation # 10: costs of courses / training to ensure certifications are met will be determined by the number of firefighters requiring training

Timelines

- Recommendation # 4-9: short-term (1 3 years)
- Recommendation # 10: mid-term (4 6 years)

ESCI Update: (2022):

Questions identified in the prior FMP are still relevant and are good questions to be reviewed annually. They are:

- Is there a proper level of senior staff to manage the Department and its divisions?
- Is there adequate administrative support staff to assist with such things as records management and addressing day-to-day operations of the Department?
- Is there a need for other support staff in relation to vehicle and facility maintenance?

While the previous report directly asks the question about the adequacy of all staff, one additional question should be added, "Do all staff have the proper training and gualifications required and is there an adequate level of staffing to manage the three lines of defence?" This will ensure the safety of residents and staff within the level of service determined by Council and related funding. ECSS uses performance standards to determine staffing requirements. When the Council decides a certain performance level for the community, the fire department determines the appropriate staffing levels and required gualifications to support that level of service. The Office of the Fire Marshal published, on July 1, 2022, the Mandatory Certification Information Package for Ontario Fire Services. The document provides the minimum baseline certification requirements for all fire service staff.

Recommendation #13: Certification and development:

ESCI recommends that ECSS should continue to support and develop all staff to ensure service levels are met and adequate succession planning is considered. ECSS should also ensure that all staff complete and maintain relevant certifications.

Cost:

ECSS staff to evaluate and budget finances and time accordingly.

Timeframe:

Ongoing



SECTION 5 – Fire Suppression/Dispatching 5.1 Fire Suppression/Emergency Response 5.2 Dispatching Services

Section 5: Fire Suppression/Dispatching

5.1 Fire Suppression/Emergency Response

National Fire Protection Association (1710 and 1720)

To provide the fire department clearer focus on what the ultimate goals for emergency response criteria are, the National Fire Protection Association (NFPA) suggests that response times should be used as a primary performance measure in fire departments.

When considering the response times and related needs for a community, the fire response curve (FIGURE 3) presents the reader with a general understanding of how fire can grow within a furnished residential structure over a short period of time.

Depending on several other factors, the rate of growth can be affected in many different ways, either increasing the burn rate or suppressing it through fire control measures within the structure.

When we look at the response time of a fire department, it is a function of various factors including, but not limited to:

- The distance between the fire department and response location
- The layout of the community
- Impediments such as weather, construction, traffic jams, lack of direct routes (rural roads)
- Notification time
- Assembly time of the firefighters, both at the fire station and at the scene of the incident
 - Assembly time includes dispatch time, turnout time to the fire station and response to the scene. It should be noted that assembly time can vary greatly due to weather and road conditions, along with the time of day as many firefighters are at their full-time jobs and cannot respond to calls during work hours.

As noted in the following fire propagation diagram (or any other related diagram or fire spread data), the need for initiating fire suppression activities as soon as possible is critical.

It must also be noted that EGES responds to more than just fires. For example, motor vehicle collisions can create a medical or fire emergency that needs to be dealt as soon as possible. Hence the reason to be as efficient and effective as possible in responding to calls for assistance.

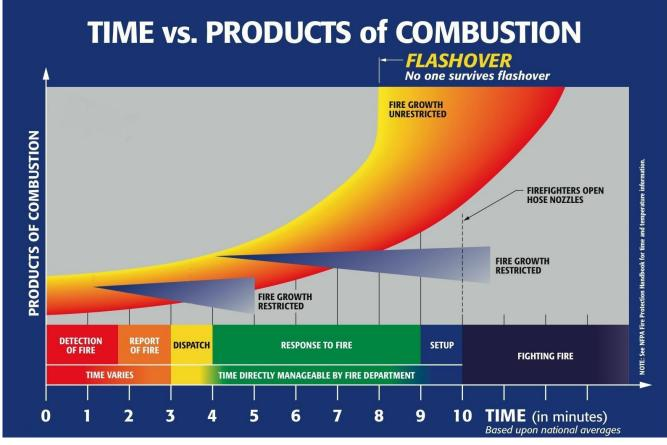


FIGURE 4: Fire Response/Propagation Curve

Figure 4 notes the following time variables:

- Detection of fire this is when the occupant discovers that there is a fire. The fire may be in a very early stage or could have been burning for quite some time before being detected.
- Report of fire this is when someone has identified the fire and is calling 9-1-1 for help.
- Dispatch the time it takes the dispatcher to receive the information and dispatch the appropriate resources.
- Response to the fire response time is a combination of the following:
 - Turnout time how long it takes the career firefighters to get to the fire truck and respond or how long it takes the volunteer/paid-on-call firefighters to get to the fire station to respond on the fire truck.
 - Drive time the time from when the crew advises dispatch that they are actively responding, until the time that they report on scene.
- Setup time the time it takes for the fire crews to get ready to fight the fire.
- Fighting the fire actual time on scene it takes to extinguish the fire.

Based on fire growth as demonstrated in figure 4 and the previously noted associated timelines, the overall goal of any fire department is to arrive at the scene of the fire and/or incident as quickly and as effectively as possible. In other words, if a fire truck arrives on scene in eight minutes or less, with a recommended crew of four or more firefighters then there is increased opportunity to contain the fire by reducing further spread of the fire to the rest of the structure.

In contrast, if the first arriving fire attack team arrives with only three firefighters on board, then it is limited to what operations it can successfully attempt. Based on studies and evaluations conducted by the National Institute of Standards and Technology (NIST), the NFPA and Ontario Firefighter Health and Safety Section 21 Guidelines, no interior attack should be made by the firefighters until more staff arrive on scene. The initial expectation is that a minimum of three firefighters and one officer arrive on scene to make up the initial response team. This team of four can effectively do an assessment of the scene, secure a water source (fire hydrant), ensure the fire truck is ready to receive the water and get the fire pump in gear, and finally unload and advance the fire hose in preparation for entry into the structure. A team of four also allows for adherence to the recommended "two-in, two-out" rule, which means that when two firefighters go into the structure, there are two outside ready to go in as back-up.

To be sure a compliment of four firefighters is always in effect, a response protocol is in place that ensures an additional station is automatically dispatched to the same incident whenever a station and its firefighters are dispatched to any type of call where back-up may be required.

Response Data

The following charts identify a comparison of response types and the response breakdown among the three fire stations for 2016. *To view the 2014 and 2015 data, refer to Appendix "E".*

As noted earlier in this document, there also needs to be a review of the future growth statistics and demographics of the community to understand where the potential future needs will be and where some efficiencies can be made.

The East Gwillimbury Emergency Services response times are calculated based on the OFMEM definition which is from "dispatch time, to time of arrival at the incident" (from the time the fire station or pager tones activate, to the time it takes to get to the fire station, get on the fire truck and drive to the emergency scene location). This response time does not include the time it takes to receive and dispatch the actual call.

As already noted, fire department response time is a function of various factors including, but not limited to:

• The distance between the fire department and response location

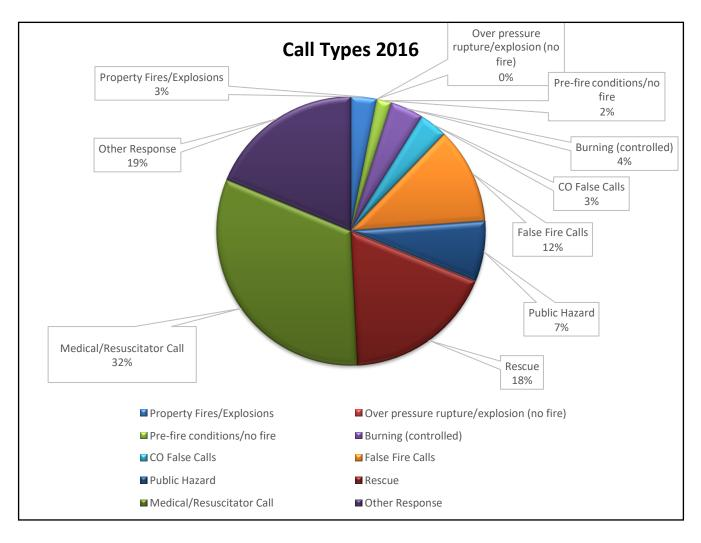


- The layout of the community
- Impediments such as weather, construction, traffic, road networks
- Notification time
- Assembly time of the firefighters, both at the fire station and at the scene of the incident

The following set of charts (using the supplied data) help to identify the types of calls that are creating the bulk of response demands and which station(s) are called upon the most for these responses.

Note: The following charts may not reflect the total amount of calls that the Fire Chief has noted to Council in a report. This is due to the following points:

- To get a more accurate accounting of response times, some of the calls were removed from the data analysis due to identified anomalies in time stamping. For example, if an emergency response time was noted as taking hours, then it was removed based on the assumption of a data entry error.
- Also, only the emergency responses were measured, which is the recommended practice noted by the NFPA and the Commission of Fire Accreditation International (CFAI)
 - For example, a department may have noted a total of 2,500 calls for service for the noted year. However, only 2,000 of those calls were emergency responses.



FIGURE(S) 5: Comparison of Calls and Response Data between Fire Stations

As illustrated in the above chart, the top three types of calls that EGES responds to are:

- 1. Medical/resuscitator, which accounts for 32% of the Department's overall responses
- 2. Other responses, which account for 19% of the Department's overall responses
- 3. Rescue related calls, which account for 18% of the Department's overall responses

Based on this information, the percentage comparison gives the Fire Chief and his staff the ability to monitor where the bulk of their resources are being utilized. This also offers greater focus for the Training Division to ensure that the firefighters are receiving training related to the types of responses that will demand a higher skill set.

The following charts are a comparison of calls for service by fire stations 2-4, 2-6 and 2-8. The charts will note:

- Total calls per year by fire station
- An overview of the 2016 call breakdown
- The 90th percentile numbers for travel times and total response times for station 2-6 with its fulltime compliment and the 80th percentile for stations 2-4 and 2-8 due to its volunteer component.

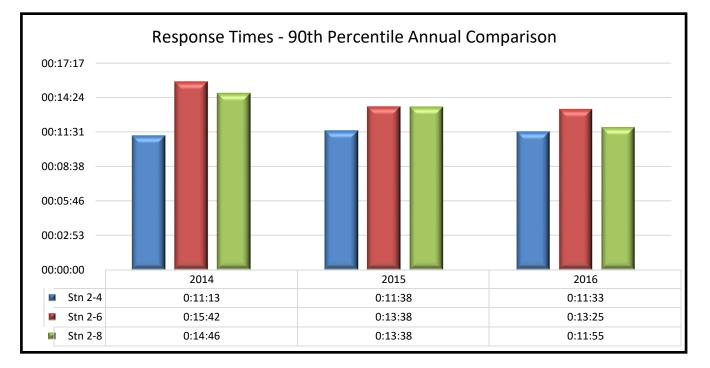
<u>Note:</u>

The percentile criteria are the recommended practice endorsed by the National Fire Protection Association (NFPA) and the Commission on Fire Accreditation International (CFAI). This data is considered more accurate as it is evaluating the times based on 90 percent of the calls, as opposed to averaging the times at the 50th percentile. For example:

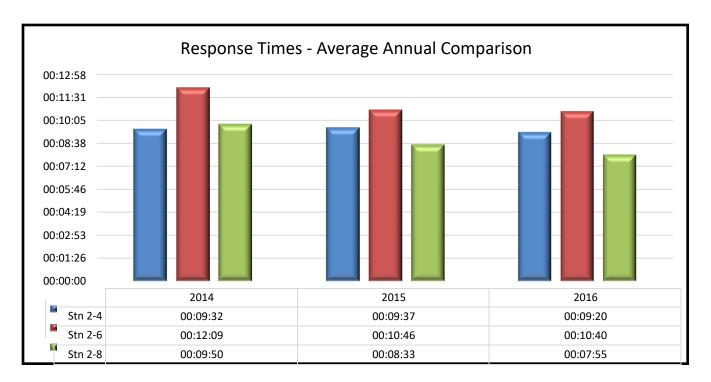
- For the 90th percentile assessment, this would represent that 9 out of 10 times the fire department arrives on scene in 8 minutes or less, which means that only 10 percent of the time they are above that 8-minute mark,
- as opposed to 5 out of 10 times the fire department arrives on scene in 8 minutes or less, meaning 50 percent of the time they are above the 8-minute mark.
- Travel Time is the time tracked from when the fire vehicle has left the station until arrival at the incident location.
- Response time is the total time from receipt of call (on 9-1-1) to the time the fire vehicle arrives at the incident location.

	2014		2015		2016	
	Stn 2-4	% of Calls	Stn 2-4	% of Calls	Stn 2-4	% of Calls
Property Fires/Explosions	17	3.87%	19	3.98%	15	3.28%
Over pressure rupture/explosion (no fire)	1	0.23%	0	0.00%	0	0.00%
Pre-fire conditions/no fire	7	1.59%	8	1.68%	5	1.09%
Burning (controlled)	28	6.38%	28	5.87%	19	4.15%
CO Alarm Calls	12	2.73%	21	4.40%	16	3.49%
Fire Alarm Activations	40	9.11%	59	12.37%	59	12.88%
Public Hazard	22	5.01%	23	4.82%	35	7.64%
Rescue	88	20.05%	102	21.38%	81	17.69%
Medical/Resuscitator Call	163	37%	145	30.40%	148	32.31%
Other Response	61	14%	72	15.09%	80	17.47%
Total Emergency Calls	439	100.00%	477	100.00%	458	100.00%
	2014		2015		2016	
	Stn 2-6	% of Calls	Stn 2-6	% of Calls	Stn 2-6	% of Calls
Property Fires/Explosions	16	6.50%	19	6.67%	5	1.72%
Over pressure rupture/explosion (no fire)	0	0.00%	0	0.00%	0	0.00%
Pre-fire conditions/no fire	5	2.03%	5	1.75%	8	2.76%
Burning (controlled)	11	4.47%	6	2.11%	10	3.45%
CO Alarm Calls	9	3.66%	8	2.81%	11	3.79%
Fire Alarm Activations	33	13.41%	27	9.47%	31	10.69%
Public Hazard	18	7.32%	18	6.32%	22	7.59%
Rescue	40	16.26%	47	16.49%	36	12.41%
Medical/Resuscitator Call	90	37%	102	35.79%	100	34.48%
Other Response	24	10%	53	18.60%	67	23.10%
Total Emergency Calls	246	100.00%	285	100.00%	290	100.00%
	2014		2015		2016	
	Stn 2-8	% of Calls	Stn 2-8	% of Calls	Stn 2-8	% of Calls
Property Fires/Explosions	10	3.91%	11	3.59%	13	4.15%
Over pressure rupture/explosion (no fire)	0	0.00%	0	0.00%	0	0.00%
Pre-fire conditions/no fire	6	2.34%	7	2.29%	6	1.92%
Burning (controlled)	19	7.42%	30	9.80%	13	4.15%
CO Alarm Calls	5	1.95%	11	3.59%	9	2.88%
Fire Alarm Activations	20	7.81%	28	9.15%	33	10.54%
Public Hazard	14	5.47%	22	7.19%	20	6.39%
Rescue	72	28.13%	71	23.20%	75	23.96%
Medical/Resuscitator Call	81	32%	87	28.43%	92	29.39%
Other Response	29	11%	39	12.75%	52	16.61%
Total Emergency Calls	256	100.00%	306	100.00%	313	100.00%

Yearly Comparisons of Calls for Stations 2-4, 2-6 and 2-8 for the years of 2014, 2015 and 2016



Yearly Comparisons of Response Times for Stations 2-4, 2-6 and 2-8 for the years of 2014, 2015 and 2016

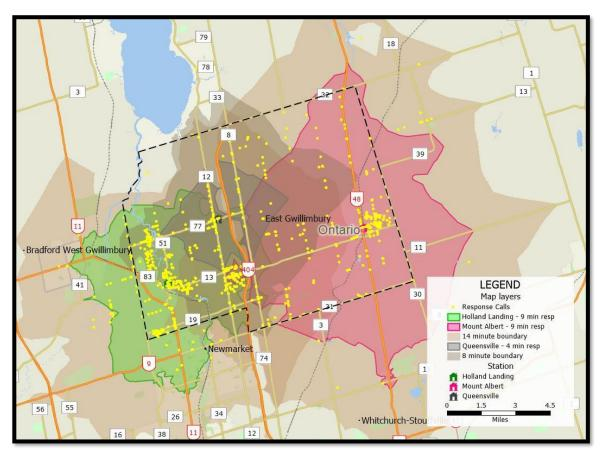


Note: Similar data and charts for 2014 and 2015 can be found Appendix "E"

Another useful tool is to pinpoint where the bulk of the emergency responses are occurring. This 'clustering' of responses will help to identify where the majority of calls are occurring, which will indicate if the present fire station locations are properly positioned, or is there a shift in call locations that would suggest the possible need for the relocation of a fire station.

FIGURE 6: Call Clustering Map

This call cluster map plots the locations of EGES calls, which can give the Fire Department a clearer understanding of where the bulk of their incidents are occurring and if these are still within a reasonable response vicinity of the fire stations.



As noted in the earlier part of this FMP, when identifying the strengths, weaknesses, opportunities and threats (challenges) within a community, tools like this cluster map help to identify such things as trends. The map denotes a large amount of calls along the Green Line, Yonge Street to Highway 404 corridor. Based on the present locations of the responding stations, it is recommended that the Fire Chief monitor future call volumes and related response times to identify if the need for a future fire station in this area might be warranted.

5.2 Service Level Standards – Dispatching Services

East Gwillimbury Emergency Services receives its dispatching services from the Richmond Hill Fire & Emergency Services (RHFES). Based on information received, along with a review of the dispatching data, it would appear that EGES is receiving adequate aid from the RHFES. However, the dispatching agreement has not recently been updated and, as such, a recommendation to review the working agreement is being made.

It was noted that the dispatching agreement was renewed in 2014. It is recommended that, at the first available opportunity, EGES incorporate the necessary performance measures as per the NFPA 1221, as noted below, to ensure a more consistent measure of the dispatching service (in relation to meeting all associated NFPA Standards):

NFPA 1221, Section 7.4 Operating Procedures

7.4.1 * Ninety-five percent of alarms received on emergency lines shall be answered within 15 seconds, and 99 percent of alarms shall be answered within 40 seconds. (*For documentation requirements, see 12.5.2.*)

7.4.1.1 Compliance with 7.4.1 shall be evaluated monthly using data from the previous month.

5.3 Reliability and Vehicle Movements

Section 5 has focused mainly on the response data received, which offers a sufficient level of assessment in relation to EGES response times to emergency calls. However, to get a more accurate picture of response capabilities and services being provided, a fire department should also track and evaluate total vehicle movements, along with how often a station's vehicles are available to respond to calls within its assigned response zone; this is known as the Reliability Factor.

The CFAI defines reliability as *"The degree to which a test or other examination is free from chance errors of measurement. The extent to which scores are trusted and dependable."* Based on the definition and the intent of measuring reliability, it is recommended that a fire service track how many times other units must cover calls that are outside of a specific station's response zone, and why these types of calls occur. This can be a result of the following:

- A station is receiving an increase in call volume that is exhausting present resources
- A fire service agreement with a bordering community is pulling the host community'sfire vehicles out of the community more than anticipated, or even
- The types of calls are of such a nature that the present station's units are not equipped to handle the specific type(s) of response

By tracking the percentage of times that a station is unable to send a vehicle within its identified response zone, the Fire Chief is then able to identify areas of concern and possible solutions to address the situation. These solutions can range from the need for a new fire station, with vehicle and crew to respond to the increase in calls or at the very least might require the realignment of response zones. Either way, unless a reliability study is conducted on an annual basis, a fire chief will not be able to assess if the department's resources are adequately situated and supported.

The second factor of this section is the tracking of vehicle movements. These can also be an indicator of resource availability. Unlike some other service organizations, many calls that a fire department will

respond to require multiple units – for example, a house fire may require as many as four fully staffed units (with four firefighters per unit) to properly control and extinguish the fire. This house fire response would be counted as only one call, but in actual fact it has pulled the resources of as many as four fire stations to properly handle the situation. As such, in all cases, the number of calls related to vehicle movements varies greatly – e.g. 700 calls for service as opposed to a total of 1,750 vehicle movements to meet the response needs of the actual situations.

Even though the Fire Chief is monitoring call volumes and response capability, incorporating an overview of station location and its reliability to respond to calls within its response zone should also be reported to Council. Along with tacking of overall reliability, tracking of vehicle movements will offer a Fire Chief a more accurate accounting of how resources are being utilized.

Recommendation(s)

- 11. It is recommended that the Fire Chief present a standard of cover for Council approval. This standard would also speak to response time criterion, whether that is the NFPA 1720 15 staff in 9-minutes rule for urban communities or the 10 staff in 10-minutes rule for suburban community populations. A look at the NFPA 1710 standard of 4-minute drive time for full-time crews should be considered when EGES grows its full-time staff beyond the present level.
- 12. It is recommended that the Fire Chief continue to track call volumes and response times to the Green Lane and 2nd Concession corridor to ensure that EGES is able to keep up with the increase in service demand for this growing area of the Town.
 - This tracking of calls should be coupled with identifying any reliability related concerns with the Holland Landing station's ability to serve this growing area.
- 13. The present dispatching agreement with the current dispatch provider should be updated to include NFPA related standards for EGES to incorporate the necessary performance measures as per the NFPA 1221 standard.

Associated Costs (all costs are approximate)

- Recommendations #11 and 12: No initial cost to the implementation and monitoring of response times and call volumes, but staffing and equipment costs could increase in the future based on recommendations made by the Fire Chief as demand for fire service increases.
- Recommendation #13: Based on noted performance measure incorporation into the revised dispatching agreement, the dispatch provider may have additional increased costs

associated with these changes which they may pass on to the fire service, but no costing is offered at this time.

<u>Timeline</u>

- Recommendations #11 and 12: Immediate and ongoing (0 10 years). The response time assessments should be done annually.
- Recommendation #13: Immediate (0 1 year) with ongoing review of the services provided by RHFD



ESCI Update: (2022)

The following is the updated call response data for 2019 to 2021 and provided by ECSS.

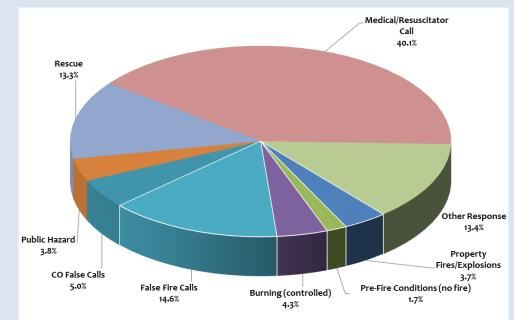


Figure 1: Call Types 2019 – 2021

As illustrated in the above chart, the top three types of calls that ECSS responds to are:

- 1) Medical/resuscitator, which accounts for 40.1% of the Department's overall responses
- 2) Other responses, which account for 13.4% of the Department's overall responses
- 3) Rescue related calls, which account for 13.3% of the Department's overall responses

Based on this information, the percentage comparison gives the fire chief and staff the ability to monitor where the bulk of their resources are being utilized. This also offers greater focus for the Training Division to ensure that the firefighters are receiving training related to the types of responses that will demand a higher skill set.

The following charts are a comparison of calls for service by fire stations 2-4, 2-6 and 2-8. The charts will note:

- Total calls per year by fire station
- An overview of the 2021 call breakdown
- The 90th percentile numbers for travel times and total response times for station 2-8 with its full-time compliment and the 75th percentile for stations 2-4 and 2-6 due to its paidon-call component.



Note:

The percentile criteria are the recommended practice endorsed by the National Fire Protection Association (NFPA), the Commission on Fire Accreditation International (CFAI), and the Office of the Fire Marshal. This data is considered more accurate as it is evaluating the times based on 75 and 90 percent of the calls, as opposed to averaging the times at the 50th percentile. For example:

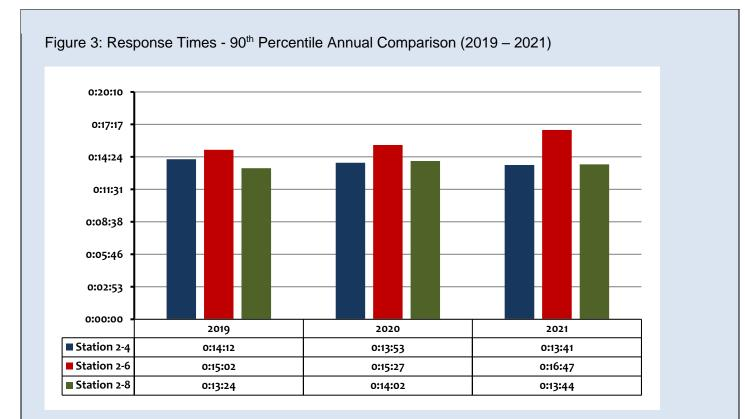
- For the 90th percentile assessment, this would represent that 9 out of 10 times the fire department arrives on scene in 8 minutes or less, which means that only 10 percent of the time they are above that 8-minute mark,
- As opposed to 5 out of 10 times the fire department arrives on scene in 8 minutes or less, meaning 50 percent of the time they are above the 8-minute mark.
- Travel time is the time tracked from when the fire vehicle has left the station until arrival at the incident location.
- Response time is the total time from receipt of call (on 9-1-1) to the time the fire vehicle arrives at the incident location.




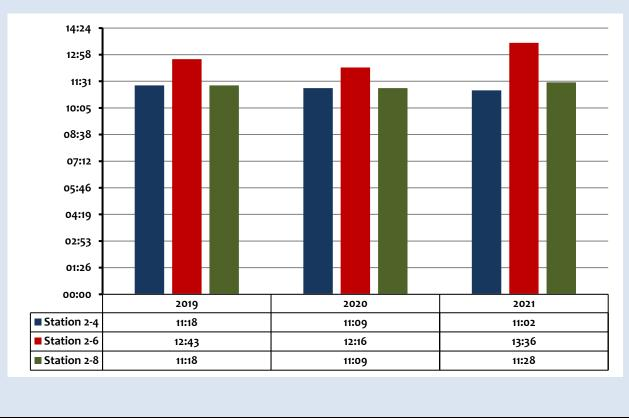
Incident Type	2019		2020		2021	
	Sta 2-4	% of Calls	Sta 2-4	% of Calls	Sta 2-4	% of Calls
Fires/Explosions	25	6.91%	29	4.66%	22	5.29%
Over pressure rupture/ explosion (no fire)	1	0.28%	0	0.00%	0	0.00%
Pre-fire conditions/no fire	6	1.66%	15	2.41%	7	1.68%
Burning (controlled)	7	1.93%	47	7.56%	6	1.44%
CO Alarm Calls	38	10.50%	92	14.79%	55	13.22%
Fire Alarm Activations	1	0.28%	49	7.88%	4	0.96%
Public Hazard	15	4.14%	30	4.82%	16	3.85%
Rescue	57	15.75%	94	15.11%	57	13.70%
Medical/Resuscitator Call	141	38.95%	222	35.69%	206	49.52%
Other Response	71	19.61%	44	7.07%	43	10.34%
Total Responses	362	100.00%	622	100.00%	416	100.00%
	Sta 2-6	% of Calls	Sta 2-6	% of Calls	Sta 2-6	% of Calls
Fires/Explosions	14	5.28%	7	3.18%	10	3.57%
Over pressure rupture/ explosion (no fire)	0	0.00%	0	0.00%	0	0.00%
Pre-fire conditions/no fire	6	2.26%	3	1.36%	8	2.86%
Burning (controlled)	4	1.51%	5	2.27%	7	2.50%
CO Alarm Calls	25	9.43%	15	6.82%	27	9.64%
Fire Alarm Activations	1	0.38%	10	4.55%	8	2.86%
Public Hazard	8	3.02%	8	3.64%	19	6.79%
Rescue	33	12.45%	20	9.09%	35	12.50%
Medical/Resuscitator Call	127	47.92%	129	58.64%	120	42.86%
Other Response	47	17.74%	23	10.45%	46	16.43%
Total Responses	265	100.00%	220	100.00%	280	100.00%
	Stn 2-8	% of Calls	Stn 2-8	% of Calls	Stn 2-8	% of Calls
Fires/Explosions	13	2.20%	2	1.06%	8	1.50%
Over pressure rupture/explosion (no fire)	0	0.00%	0	0.00%	0	0.00%
Pre-fire conditions/no fire	5	0.84%	3	1.60%	7	1.31%
Burning (controlled)	40	6.76%	3	1.60%	31	5.79%
CO Alarm Calls	119	20.10%	28	14.89%	110	20.56%
Fire Alarm Activations	44	7.43%	6	3.19%	50	9.35%
Public Hazard	16	2.70%	2	1.06%	20	3.74%
Rescue	95	16.05%	28	14.89%	46	8.60%
Medical/Resuscitator Call	179	30.24%	77	40.96%	198	37.01%
Other Response	81	13.68%	39	20.74%	65	12.15%
Total Responses	592	100.00%	188	100.00%	535	100.00%

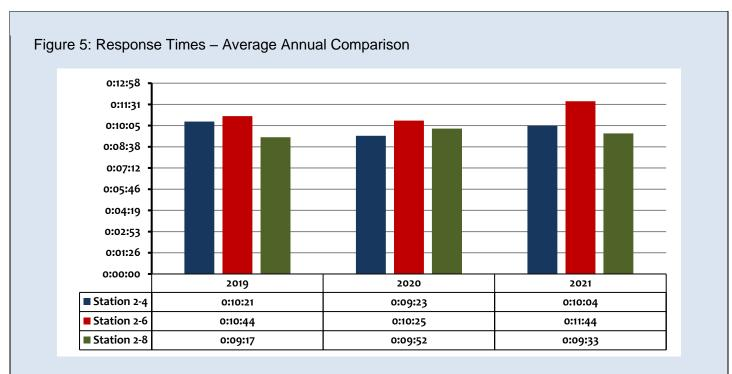
Figure 2: Yearly Comparisons of Calls for Stations 2-4, 2-6 and 2-8 for the years of 2019-2021



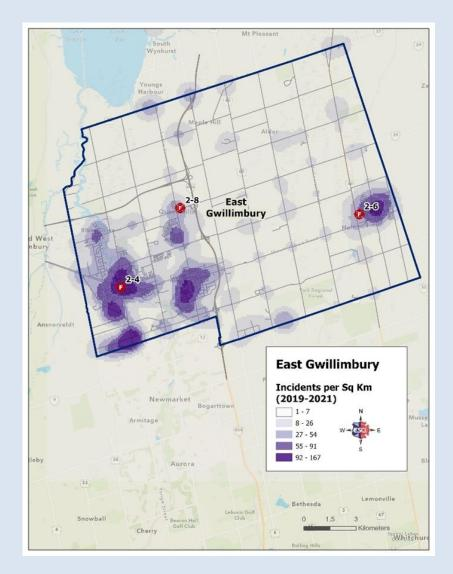






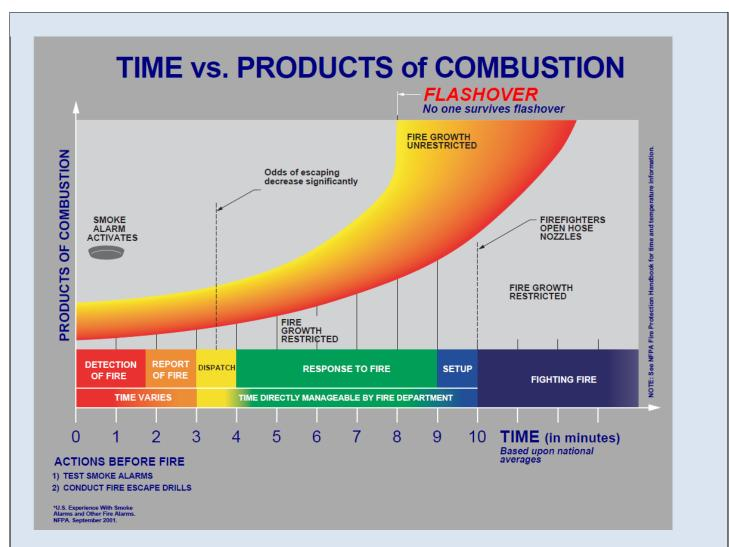


Another useful tool is to pinpoint where the bulk of the emergency responses are occurring. This 'clustering' of responses will help to identify where the majority of calls are occurring, which will indicate if the present fire station locations are properly positioned or is there a shift in call locations that would suggest the possible need for the relocation of a fire station.



Data continues to point out that the highest percentage of incidents are medical calls. This is a trend that has been within the fire service for the past several decades. Medical calls, where a fire department participates in their response, are always at the top or very near to the top on types of call fire departments respond to. This is unlikely to change as population trends reveal increasing senior population levels, a demographic that has a higher than average use of the pre-hospital care system, in most communities.

Station 2-6, the Mount Albert station, continues to show the highest 90th percentile response time increasing each year over the past three years. In 2021, this was 16 minutes 02 seconds. This increasing response time concern for the Mount Albert area was also reflected in the community survey. It's conceivable these times are higher due to the fact that response times for paid-on-call apparatus are determined from the page time to arrival time.



Based on the "Time vs. Products of Combustion" chart in figure 4 of the previous Fire Master Plan, the associated timelines refer to the overall goal of any fire department arriving at the scene of a fire and/or incident as quickly and as effectively as possible. In other words, if a fire truck arrives on scene in eight minutes or less, with adequate resources, then there is increased opportunity to contain the fire by reducing further spread of the fire to the rest of the structure.

The chart has been amended to illustrate the narrow envelope of time for occupant survivability. Modern building construction materials and interior furnishings burn hotter, faster and produce various lethal toxic chemicals. Ontario Fire Marshal has recently communicated that survivability of a fire in a residential property is based on escaping the area involved in 60 seconds or less from the activation of the smoke alarm. Opportunity of rescue by the incoming fire service is extremely low. Occupants must have working smoke alarms and a well thought-out and practiced home escape plan in place to save themselves in the event of fire. Working smoke alarms are critical to survival.

Modernization:

As a part of modernization of the fire service, medical response continues to be the main alternative responsibility of the traditional fire department. York Region has its own Paramedic Services, paramedic stations are strategically located throughout York Region. While this report is not addressing medical response within the community and a more comprehensive analysis of medical response with York Region Paramedic Services. Just as in fire where minutes count, so does medical intervention. ECSS should investigate medical response capabilities in conjunction with York Region Paramedic Services to identify opportunities that directly enhance patient survivability. This would be part of a protocol that does not universally send fire apparatus to medical calls but a more targeted approach of sending fire apparatus when there is significant reason to warrant the additional response. Currently, as per the York Region Tiered Response Plan, ECSS responds to the following types of medical calls:

- Cardiac Arrest/Vital Signs Absent (VSA)
- Airway/Breath Compromise (unrelieved)
- Obvious Immediate Threat (OIT) Not Breathing
- Unconscious (non-syncopal episodes and ongoing active seizures)
- Allergic Reaction with drowsiness or confusion
- Breathing Problem with drowsiness or confusion
- Chest Pain/Heart Problem where the patient is not located in a health care facility (i.e., MD's Office, Nursing Home)
- Near-drowning
- Trauma with drowsiness or confusion
- Stroke/Cerebral Vascular Accident (CVA) with drowsiness and/or not awake
- Motor Vehicle Collisions with possible entrapment and/or on-scene hazard(s) (e.g., liquids leaking, downed power lines, airbag deployment, personal injuries, suspected difficult access, i.e., off-road.)

York Region Paramedic Services have indicated that they will be moving to a medical priority dispatch system (MPDS) in 2023. At that point, the tiered response protocols will be reviewed and updated, if required.

Response times have traditionally been the primary mechanism for evaluating fire department performance. This is due to

- It is tied to a fire department's traditional mission which is reactive
- It is the primary expectation of the community •
- It is more easily measurable while measuring the prevention of emergencies is more challenging



Recommendation #14: Medical response:

ESCI recommends that ECSS continue their engagement with York Region Paramedic Services and the community to discuss medical response expectations and modify as required.

Recommendation #15: Operational review:

ESCI recommends that ECSS should continue to monitor KPIs, in collaboration with all stakeholders, to determine key trigger points for strategic decisions related to operations are made pertaining to the three lines of defence.

Cost:

ECSS staff to evaluate and budget finances and time accordingly.

Timeframe:

Ongoing



SECTION 6 – Facilities 6.1 Fire Station Review, Locations and Suitability for Future Growth

Section 6: Facilities

6.1 Fire Station Review, Locations, and Suitability for Future Growth

A review of the existing fire station facilities was conducted by EMT and will be addressed in this section.

Fire Station Location and Other Considerations:

Fire stations should be positioned to offer the most efficient and effective response to the community they serve. Centering them within a determined response zone that is simply based on "timed" responses is not always the best option to implement. Fire station location depends on many factors such as key risks within the response zone, future growth of the community and the response team composition (full-time vs. volunteer/paid-on-call firefighters). Another consideration is the geographical layout of the community that can include natural barriers or divides, such as water, that makes it necessary to have some stations located within close proximity of each other.

Public Fire Safety Guideline – PFSG 04-08-13 on Fire Station Location notes fire stations should be situated to achieve the most effective and safe emergency responses. Distance and travel time may be a primary consideration; however, if a basic expectation of response time is set by the community's decision makers, then a more realistic level of service and fire station location criteria can be identified.

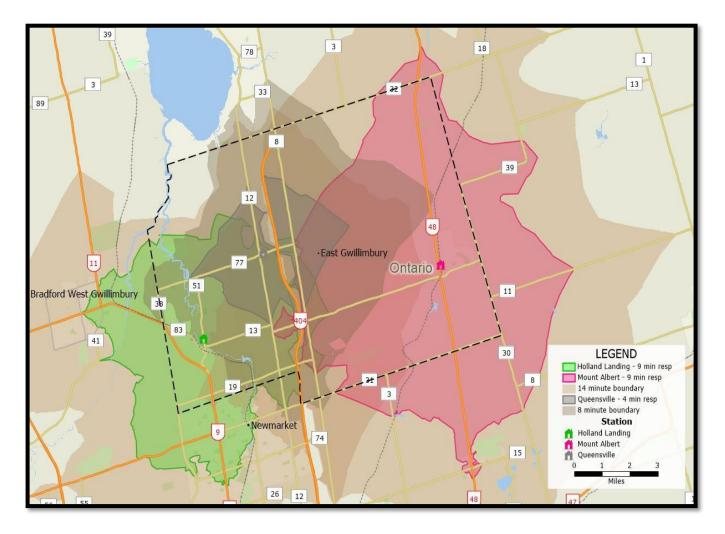


FIGURE 7: Present Fire Station Locations within East Gwillimbury

In the above noted map, the Holland Landing fire station, Station 2-4, is illustrated in green; the Mount Albert fire station, Station 2-6, is illustrated in pink; and the Queensville fire station, Station 2-8, is illustrated in grey.

In the map, the shaded areas around each fire station area denote a response time zone:

- For the Queensville fire station, this is based on the NFPA 1710 standard of 4 and 8-minute response time recommendations for full-time fire stations.
- For the Holland Landing and Mount Albert fire stations, this is based on the NFPA 1720 standard of 9 and 14-minute response time zones.

<u>Note:</u> These response times depict the coverage area by travel time as if the crews were in the station and immediately ready to respond. In actual fact, there are many times when the crews and/or the

volunteers are not in the fire station and may (or may not) be either engaged on another call or at a far end of their response zone. These factors can create a longer response time by the crews to the incident location.

It should also be noted that the response mapping and related response data supplied in this document should not be taken in isolation. A full in-depth study along with an annual report submitted to Council by the Fire Chief with an update on the key performance measures and expectations is required.

Holland Landing Fire Station – 2-4



The Holland Landing fire station is located at 19314 Yonge Street and was constructed in 2002. This station is the Headquarters for EGES and houses Administration, Fire Prevention and Training Divisions.

Presently, York Region EMS responds out of the Holland Landing Station. This creates efficiency by offering both services out of the same location for Holland Landing and surrounding communities.









Office space, gear storage and vehicle bays were found to be well set-up and maintained.



During the walk-through and review of the Holland Landing fire station, no major structural concerns were noted, but it does appear that some general exterior repairs are required along with upgrading of the facility's HVAC operating system.



As an additional service to the community, all three fire stations are equipped with emergency phones so anyone in need of assistance can pick up the phone and speak directly to the dispatch centre.

Mount Albert Fire Station – 2-6



The Mount Albert Station is located at 22 Princess Street. The new station opened in September 2015 and is presently staffed by volunteer/paid-on-call firefighters only.






The regional Paramedic Service is located in a separate building on the same lot as the fire station, providing added convenience to the citizens of Mount Albert and surrounding communities.

The following pictures are of the Mount Albert fire station:







Office space, gear storage and vehicle bays are also well set-up and maintained.



During the walk-through and review of the Mount Albert fire station, no concerns were noted.



Queensville Fire Station – 2-8



The Queensville fire station is located at 1590 Queensville Side Road, and was opened in 2015. Presently, this is the only station to have full-time crews for 24/7 response. They are supported by a dedicated contingent of volunteer/paid-on-call firefighters.



Facilities and crew quarters are well configured and maintained.





Office space, gear storage and vehicle bays are also well set-up and maintained.





During the walk-through and review of the Queensville fire station, no concerns were noted.

Overall Comments for Fire Stations:

During the walk-through of the three fire stations, they were all found to be in good condition with the exception of the Holland Landing station which is the oldest of the three. No major concerns were noted at the Holland Landing Station, but some exterior repairs are required and based on input received, it would also appear that the station's operating (HVAC) system requires work.

There is currently a three-year plan, with funding set aside, to address the previously noted work for the Holland Landing Station.

Recommendation(s)

14. It is recommended that EGES continue to follow through with the three-year repair/upgrade plans for the Holland Landing fire station.

Associated Costs (all costs are approximate)

• EGES has a three-year plan with \$300,000.00 identified for the ongoing repair and upgrades required for the Holland Landing fire station.

Timeline

• Short-term (1 – 3 years)



ESCI Update: (2022):

Station 2-4

This station is in the area of the highest call volume and at some point will need to include facility upgrades to accommodate 24-hour career suppression as well as training, prevention and administration. It's currently utilized as the ECSS headquarters and Bylaws and Parking services. At 6,650 ft2, this is not a large station, especially if it will have a multi-function administration and operation use. The station did have a dormitory area that was converted to office space.

Station 2-6

This station is currently utilized by paid-on-call staff and would require facility upgrades to accommodate full-time operations and diverse workforce. As this is a more rural area of the community, response times are naturally extended. While it's conceivable that community growth over the next 30 years could translate to this station being staffed with career personnel, a readiness plan for how this transition might occur should be developed.

Station 2-8

The 2015 station refurbishment made it adequate for current usage and future growth.

Modernization:

The department would benefit in conducting a facilities study to determine adequate space for future growth. In a department wide facilities study, a consultant would evaluate the current facilities space usage and determine if there's adequate space for future growth. In addition, there is value to a sharing of facilities with other organizations that can reduce facility costs, both in construction and maintenance costs. Other government agencies are the most likely to consider participating since governance models, laws and rules are similar, however there are growing arrangements between government and non-profit organizations that benefit both as well.

Fire station design architects have square foot calculations for the various functions of a fire department. In administration, there are calculations for office space, meeting space, storage, and potential public areas. Within operations, contemporary fire standards include living and work configurations that reflect not only people being in the building 24 hours a day but space for surge capacity and anticipated future organizational growth. Departments that are in the process of transitioning between paid-on-call and career personnel often begin with having career personnel occupy space that was never intended for a 24-hour operation. A



facility study, with a perspective of future 24/7 occupancy, would provide good analysis of future space requirements.

Recommendation #16: Space needs analysis:

ESCI recommends that ECSS should conduct a department-wide space needs analysis to identify potential space requirements as the organization expands. These space needs analyses can be accomplished through consultant projects ahead of a project to help determine potential costs or they can be accomplished during the design phase of project in process.

Cost:

\$20,000 - \$30,000 to conduct a study for all three fire stations.

Timeframe:

Medium term (2 – 5 yrs)



SECTION 7 – Vehicles and Equipment

- 7.1 New and Replacement Schedules
- 7.2 Maintenance

Section 7: Vehicles and Equipment

7.1 Fire Apparatus - New and Replacement Schedules

When assessing a fire department's ability to respond and meet the needs of the community, the Fire Underwriters Survey considers the age of a fire truck as one of its guidelines.

The fire vehicles are on a 15-year replacement cycle which keeps them within the Fire Underwriters recommendations and more importantly creates a standard when it comes to forecasting fire truck replacements.

Fire Underwriters Survey – Vehicle Replacement Recommendations

The Medium Sized Cities section (outlined in blue) is the recommendation for vehicle replacement for a town the size of East Gwillimbury. This allows for up to a 20-year replacement cycle, in which the fire vehicle can be utilized as second line response status. However, it is recommended that all first line units should still be replaced by a new or younger unit when it reaches 15 years of age.

Apparatus Age	Major Cities ³	Medium Sized Cities ⁴ or Communities Where Risk is Significant	Small Communities ⁵ and Rural Centres
0 – 15 Years	First Line	First Line	First Line
16 – 20 Years	Reserve	Second Line	First Line
20 – 25 Years ¹	No Credit in Grading	No Credit in Grading or <i>Reserve</i> ²	No Credit in Grading or <i>Reserve ²</i>
26 – 29 Years 1	No Credit in Grading	No Credit in Grading Or <i>Reserve</i> ²	No Credit in Grading Or <i>Reserve</i> ²
30 Years 1	No Credit in Grading	No Credit in Grading	No Credit in Grading

- 1. All listed fire apparatus 20 years of age and older are required to be service tested by a recognized testing agency on an annual basis to be eligible for grading recognition (NFPA 1071)
- 2. Exceptions to age status may be considered in small to medium sized communities and rural centre conditionally, when apparatus condition is acceptable and apparatus successfully passes required testing
- 3. Major cities are defined as an incorporated or unincorporated community that has:
 - a. a populated area (or multiple areas) with a density of at least 400 people per square kilometre; AND
 - b. a total population of 100,000 or greater.
- 4. Medium Communities are defined as an incorporated or unincorporated community that has:

- a. a populated area (or multiple areas) with a density of at least 200 people per square kilometre; AND
- b. a total population of 1,000 or greater.
- 5. Small Communities are defined as an incorporated or unincorporated community that has:
 - a. no populated areas with densities that exceed 200 people per square kilometre; AND
 - b. does not have a total population in excess of 1,000.

FUS definition of 1st line, 2nd line and Reserve is:

- 1st line is the first fire truck utilized for response at the fire station
- 2nd line is the next truck to be used if the 1st line unit is tied up at a call, and
- Reserve is the vehicle kept in the fleet to be put into service if a 1st line or 2nd line vehicle is out of service.

The Fire Underwriters Survey (FUS) is reviewed by insurance companies, and as long as the Fire Department adheres to the recommended replacement timelines through an approved capital replacement schedule, the Department will retain its fire rating for vehicle replacement.

By ensuring that the vehicles are being replaced on a regular schedule, the Town is also demonstrating due diligence towards ensuring a dependable response fleet for the Fire Department and the community it serves. This in turn will keep the community's fire rating in good stance, which can also reflect on commercial and residential insurance rates.

A standard that supports a regular replacement schedule of fire vehicles is the NFPA 1911, *Standard for the Inspection, Maintenance, Testing, and Retirement of In-Service Automotive Fire Apparatus*. This standard includes guidance on retirement criteria for fire apparatus. This standard recommends that all front-run vehicles are replaced on a 15 to 20-year cycle, depending on the community size.

Although there is no national standard that legally mandates the replacement of emergency vehicles, it must be kept in mind that it is critical to replace these and other apparatus before they become unreliable. Over the long term, delaying the replacement is inadvisable because it will add to the overall maintenance costs of the apparatus and can have an effect on insurance costs based on the fire department's FUS rating.

For the most part, the EGES is well-equipped with pumper trucks, rescues and tankers. There also appears to be a sufficient level of support vehicles and equipment to meet the general needs of the Department.

Replacement schedules are identified in the capital forecast for the fire trucks and large cost items. In relation to vehicle replacement and refurbish, the industry standard for the design and replacement of vehicles is the National Fire Protection Associations Standard 1901. It is recommended that this and other related NFPA standards relating to vehicle design, replacement and refurbishing be utilized. During the station and equipment review, it was noted that the vehicles and small engines (pumps, generators, boat motors, etc.) are on a standard replacement cycle and that maintenance and repair work is addressed as quickly as possible by the Town or other recommended facilities.

7.2 Maintenance

EGES does not have its own mechanical division to complete all related repairs and testing to its vehicles and equipment. This is handled in the following manner:

- Full-time firefighting staff are expected to complete all daily, weekly and monthly (general) inspections and testing of vehicles and equipment.
- If any mechanical repairs are required for a vehicle, it is then decided whether or not this repair can be accomplished by the Town's Works Department or if this is a specialized repair that needs to be contracted out to a third-party facility/mechanic.

In their efforts to find collaborative and cost-effective opportunities within the N4 group, a couple of opportunities have come to light for this topic relating to the maintenance and repair of fire department vehicles. The first opportunity is to identify a central location in which a "shared" Emergency Vehicle Technician can work out of to conduct all general service and repairs on the vehicles from Georgina, King, East Gwillimbury and Whitchurch-Stouffville.

A second option is a blanket contract with a 3rd party organization that specializes in the service and repair of fire department vehicles. This 3rd party would work out of a central location along with having the ability for mobile response in the case of emergency repairs.

The advantage of either of these options is that no individual department would be bearing the \$60,000.00 to \$90,000.00 cost of hiring one EVT. The costs would be shared amongst the N4 group.

Recommendation(s)

- 15. The Town (with support from EGES) should follow through with the hiring of a vehicle maintenance technician who is qualified to work on large and small vehicles and also has the Emergency Vehicle Technician (EVT) certification, or can obtain it after being hired.
 - This recommendation offers a collaboration opportunity for the N4 group by utilizing existing facilities that are central to all four departments. This cost sharing initiative of one EVT to service the N4 group could be accomplished either through a fixed facility and/or mobile response unit.
 - One other option is for a 3rd party service company be contracted to work on the fire

department vehicles out of a joint facility.

Associated Costs (all costs are approximate)

Cost of vehicle technician could range from \$60,000.00 to \$90,000.00

Timeline Mid-term (4 – 6 years)

ESCI Update: (2022):

ECSS has space in the new Operations Center that can accommodate a fleet maintenance program, however to this point, it has not been taken advantage of. Fleet maintenance is still outsourced.

Modernization:

The decision on whether to contract for services or to take on a service almost always comes down to one of control and expense. Using contractual services for work is often less expensive than hiring when work is intermittent and/or unpredictable. Consideration should also be given to initial equipment and resource investment that will be required but will result in a return on investment.

When collaboration is discussed, these issues become decision-factors for other organizations and should ECSS decide to advocate hosting these shared services, they should be aware that, while expenses are shared, so are time-obligations and commitments.

Recommendation #17: Fleet services:

ESCI recommends ECSS should continue previous report recommendations to determine the feasibility of in-house fleet services as well as joint services with other departments.

Costs:

Updated costs for a vehicle technician could range from \$90,000 to \$125,000, including benefits, plus \$50,000 to \$100,000 in initial resource investments such as tools, maintenance equipment, etc.

Timeframe:

Ongoing



SECTION 8 – Emergency Management 8.1 Emergency Management Program



Section 8: Emergency Management

8.1 Emergency Management Program

As mandated by the *Emergency Management and Civil Protection Act* (EMCPA), all municipalities in Ontario must have an emergency response plan and an emergency planning program. For every community in Ontario, there must also be an identified Community Emergency Management Coordinator (CEMC); currently this duty falls to the Fire Chief of the Town.

East Gwillimbury's Emergency Response Plan was recently updated in 2014 and complies with all required legislation. The Fire Chief serves as the Community Emergency Management Coordinator (CEMC) and the Deputy Fire Chief serves as the alternate CEMC.

Current Condition

The primary Emergency Operations Centre (EOC) is located at the Town's Civic Centre located on Leslie Street in Sharon. The secondary (back-up) EOC is located at the Holland Landing fire station 2-4. Both facilities have back-up emergency power and fulfill the needs of the program and the community.

Recommendation(s)

No recommendations for this section.

<u>Associated Costs</u> (all costs are approximate)

N/A

<u>Timeline</u>

• N/A



ESCI UPDATE: (2022):

The *Emergency Management and Civil Protection Act* (EMCPA), requires each municipality in Ontario to develop and establish, by By-law, an Emergency Management Program that consists of:

- An emergency plan;
- Training programs and exercises for employees of the municipality and other persons • with respect to the provision of necessary services and the procedures to be followed in emergency response and recovery activities;
- Public education on risks to public safety and emergency preparedness;
- Hazard Identification and Risk Assessment (referred to as the "HIRA");
- Critical Infrastructure Review; and
- Any other elements required by the standards for emergency management programs.

The Town of East Gwillimbury consistently maintains compliance with the above legislation.

The Emergency Management Program is the responsibility of the Community Emergency Management Coordinator (CEMC), who is also the fire chief.

Whenever a larger scale emergency occurs, which affects the lives and property of citizens, the prime responsibility for providing immediate assistance and bringing the situation under control as quickly as possible, rests with the municipal government. Larger scale emergencies are typically coordinated in collaboration with local municipal partners and may escalate up to the provincial and federal governments, if necessary.

In the event of a significant emergency impacting the Town, the CEMC will conduct operations in the Emergency Operations Centre (EOC). EOC is the central facility or headquarters, from which appropriate staff will direct, coordinate, communicate and support operations within the municipality's jurisdiction.

A provincial standard Incident Management System (IMS) is currently being utilized in EOCs across York Region as a means of effectively managing the incident.

IMS consists of five key functions:

- 1. Command
- 2. Operations
- 3. Planning
- 4. Logistics
- 5. Finance/Administration



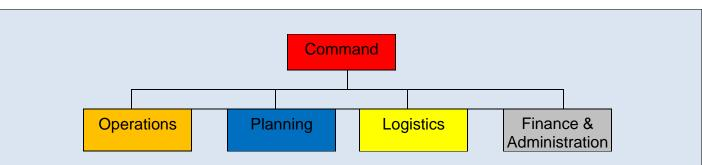


Figure 1: The five functions of the Incident Management System.

The N6 municipal CEMCs, in collaboration with York Region, have established a Memorandum of Understanding (MOU) to retain a shared Program Manager position that would ensure annual compliance with the EMCPA for all six municipalities.

The terms of the MOU have expanded over the years as required and the program continues to be successful. In addition to the annual program, in 2019 this Program Manager position assisted greatly with the COVID-19 response. There could be opportunities to expand the terms of the MOU further to assist municipalities with their Emergency Management Programs.

Recommendation #18: Emergency Management:

Continue working with York Region on expanding the Emergency Management Program to address specific contingency plans for various hazards, technology improvements and expanding collaborative processes.

Cost:

ECSS staff to evaluate and budget finances and time accordingly.

Timeframe:

Ongoing



SECTION 9 – Mutual and Automatic Aid 9.1 Mutual Aid, Automatic Aid & FireProtection Agreements

Section 9: Mutual and Automatic Aid

9.1 Mutual Aid, Automatic Aid & Fire Protection Agreements

Mutual and Automatic Aid

East Gwillimbury Emergency Services is a member of the Region's Mutual Aid group and has positive working relationships with the other fire departments in the surrounding jurisdictions. As such, mutual aid and, where required, automatic aid agreements, are in place. The EGES is also a member of the York Region Mutual Aid Agreement Plan and Program, which includes the Town of Georgina, Township of King, Central York (Aurora/New Market), Town of Whitchurch-Stouffville, City of Vaughan, Town of Richmond Hill, and the City of Markham.

At this time, it would appear that these agreements are working well, but it has been a while since they were updated. As such, a full review of all mutual aid and any other service agreements that are in place be completed in the short-term to identify any required revisions.

Another focus of this FMP is to identify and recommend other collaborative initiatives. Based on this focus, it is recommended that EGES continue to review and aggressively search out opportunities in relation to the utilization of automatic aid agreements to support EGES and bordering fire departments with any potential opportunities for service and cost related efficiencies.

Recommendation(s)

- 16. It is recommended that it is recommended that a full review of mutual aid agreements that are in place be completed in the short-term to identify any required revisions.
 - It is further recommended that EGES continue to explore and enter into any automatic aid agreements that would support opportunities for service and cost related efficiencies.

<u>Associated Costs</u> (all costs are approximate)

• No identified costs to this recommendation. Potential costs could be incurred, depending on the recommendations made by the Fire Chief.

<u>Timeline</u>

• Short-term (1 – 3 years) and on an annual review basis



ESCI Update: (2022):

When an emergency incident requires more resources than a community can provide, mutual or automatic aid can be used to assist in mitigating the emergency incident.

Automatic aid is a form of mutual aid where units from one jurisdiction assist another jurisdiction on the initial response to an incident. The 2018 Ontario Mutual Aid Plan defines automatic aid agreements as:

For the purposes of the Fire Protection and Prevention Act, 1997 an automatic aid agreement means any agreement under which (a) a municipality agrees to ensure the provision of an initial response to fires, rescues and emergencies that may occur in a part of another municipality where a fire department in the municipality is capable of responding more quickly than any fire department situated in the other municipality; or (b) a municipality agrees to ensure the provision of a supplemental response to fires, rescues and emergencies that may occur in a part of another municipality where a fire department situated in the municipality is capable of providing the quickest supplemental response to fires, rescues and emergencies occurring in the part of the other municipality. 1997, c. 4, s. 1

Modernization:

East Gwillimbury has agreements to provide aid to Uxbridge, Whitchurch-Stouffville and Georgina. Due to labour agreements, there are challenges with establishing further aid agreements. More and more, communities are adopting response philosophies that minimize "the name on the side of the truck" when providing emergency response should go to the closest resource. Send the right resource to the right call at the right time.

Offsetting this is making sure that one community's resources do not subsidize shortcomings of another community. In some instances, financial compensation can be used to subsidize response. There can be a benefit to both communities participating; however the benefits do not have to be equal in kind. As an alternative to financial compensation, one community could offer a response benefit to another community while the second community offers an administrative benefit in return. This form of arrangement allows for a more nuanced approach to receiving efficient assistance from other communities.



Recommendation #19: Automatic Aid/Fire Protection Agreements:

ESCI recommends that ECSS create an automatic aid agreement with Georgina Fire and Rescue Services along Ravenshoe Road and other appropriate areas. Investigate the potential for agreements with other neighbouring communities, such as Bradford West Gwillimbury and Central York Fire Services.

These agreements create an opportunity for the closest unit to be dispatched and create quicker responses, establishing higher ERF (effective response force).

Costs:

ECSS staff to evaluate and budget finances and time accordingly.

Timeframe:

Short term (0 - 2years)



SECTION 10 – Finance, Budgeting, and Capital Investment Plan



Section 10: Finance, Budgeting, and Capital Investment Plan

The East Gwillimbury Emergency Services has an annual operating and capital budget/forecast that fluctuates based on the staffing, programs and equipment that have been identified for replacement.

During the review of the budget process for both operating and capital, it was found that EGES is well set up in both areas. This would also indicate a good level of support by Council and the Towns' senior management team in relation to assisting the Fire Department in meeting its service goals.

When reviewing this section, the key area EMT looks for is whether or not actual operating expenditures are identified and tracked. During the review of the operating budget, it was noted that all key accounts operating sections are identified, such as:

Operating Budget Line Items:

- Staffing related costs •
- Training
- Fire Prevention and related Fire Safety Education
- Vehicle and equipment maintenance •
- Station maintenance

Capital Budget Line Items:

- Vehicle replacement
- Equipment replacement (for large cost items that are not covered in the operating budget) •

Operating Budget

A review of the operating budget for EGES shows that all general expenses and related revenues are accounted for.

Capital Forecasts

It would appear that there is a 15-year replacement cycle for the fire trucks that is based on the FUS recommendations for front-line vehicles. This replacement cycle mirrors the industry standards of 15 and 20 years, depending on the vehicle's function. The Town of East Gwillimbury and its Fire Department should be commended for its efforts in endeavouring to adhere to this industry standard.



Along with the replacement schedule, FUS recommends that there should be at least one spare fire truck for every eight related units. For example:

- One pumper truck for every eight,
- One spare aerial truck for every eight,
- One spare tanker truck for every eight, etc.

This would mean that if you have eight or less of a certain type of vehicle, you should have a replacement unit in reserve, should one of those units go out of service.

A final area that should be reviewed by the Fire Chief is in relation to the reserve funds for equipment to ensure that adequate annual contributions for small equipment along with apparatus repairs, and contributions for future infrastructure (fire stations) are identified. If any shortfalls are identified, then the Fire Chief should identify what effect this will have on operations and bring forward any recommendations (for funding adjustments) if necessary.

Based on information received from the Fire Chief, there is a Town business plan in place that incorporates all the departments (within East Gwillimbury) to identify future goals and expectations. This plan does identify funding needs and expectations.

Recommendation(s)

There are no recommendations being put forth for this section.

<u>Associated Costs</u> (all costs are approximate)

• N/A

<u>Timeline</u>

• N/A

ESCI Update: (2022):

Other than labour costs, capital expenditures are frequently the largest expenditure a community incurs. Identifying what these are and when the expenditure will be incurred ahead of time is good planning. Sudden and unplanned large expenses can be detrimental to other parts of a budget. Good planning and financial forecasting can minimize the impact on budgets. To help offset risk, sufficient annual contributions to the capital reserve funds are required. Setting funds aside annually to handle capital expenditures is a way to minimize this risk, and while not completely eliminating the risk from unplanned events, it can limit how much adjustment is needed for future planning.

Fleet replacement is a significant routine capital expenditure fire departments can plan for. A fleet replacement strategy will help identify when future purchases are required in conjunction with the annual contribution to reserves. Options could be considered whether capital expenditures are a purchase or a lease. Both types of arrangements have their pros and cons. The Town does have an extensive fleet and asset management strategy in place that monitors both the asset lifecycles as well as the reserve balances to ensure the Town is prepared for replacement well in advance. A copy of the latest fleet strategy report can be found here:

https://eastgwillimbury.civicweb.net/filepro/documents/?preview=132918

Details of the asset management plan that covers non fleet capital assets are found here:

https://www.eastgwillimbury.ca/en/government/asset-management.aspx

In a purchase arrangement, the buyer has the funds in hand and can pay the full cost of the vehicle at purchase time. Often, sellers will offer discounts in this arrangement.

- **Pros:** Possible discounts, no debt carried, no interest payments, earned interest on set-aside funds.
- **Cons:** Funds must be set aside, sometimes years in advance. Reserve funds do gain interest. Funds cannot be used for other expenditures.

In a leasing-style arrangement, buyers take a loan to pay for the vehicle for a period of several years and accept vehicle ownership at the end of the loan period.

Pros: No advanced funding is needed. The expenditure only occurs when the vehicle is in possession.



Cons: Fewer discounts, debt must be carried, added expense through interest payments.

There are two possible ways to approach this. The first approach is to budget for proportional fund contributions annually. As an example, a purchase expected to be made ten years in the future can have ten percent of the anticipated cost budgeted annually. This is done for every vehicle in the fleet that is expected to be replaced.

	Proj Cost	Yr 1	Yr 2	Yr 3	Y4	Purch Yr
		Budget	Budget	Budget	Budget	Budget
Veh 1	\$100	\$20	\$20	\$20	\$20	\$20
Veh 2	\$60	*	\$15	\$15	\$15	\$15
Veh 3	\$75	*	*	\$25	\$25	\$25
Total Ann		\$20	\$35	\$60	\$60	\$60
Budget						

Figure 6: Sample 1 Capital Reserves (in \$1,000s)

The second approach is to identify all fleet purchases to be made over a period of time, such as 20 years, and the years the purchases are anticipated. Annual budget allocations are calculated based on having the needed funds in the replacement fund at the time of purchase. This uses the fund balance of the fleet replacement fund as the basis for contribution rather than an annual percentage of the fleet. This approach costs less than the first as funds are allocated when needed rather than having funds sitting in a reserve account but not available cause they are allocated for another vehicle. It also provides stability in capital planning as annual calculations on projections over the next 20 years are tweaked in smaller amounts rather than the potential for significant year-to-year capital adjustments.

	Proj Cost	Yr 1	Yr 2	Yr 3	Purch Yr		
		Budget	Budget	Budget	Budget	Budget	
Veh 1	\$100	*	*	*	*	\$100	
Veh 2	\$60	*	*	*	*	\$60	
Veh 3	\$75	*	*	*	*	\$75	
Total Ann		\$0	\$0	\$0	\$0	\$235	
Expenditure		ΨŪ	φŪ	φυ	φŪ	φ233	
Total Ann		\$47	\$47	\$47	\$47	\$47	
Budget		φ4 <i>1</i>	47 \$47 \$47 \$47			φ47	
Total Res		\$47	\$94	\$141	\$188	\$0	
Balance		φ47	φ 9 4	φ141	φ100	φU	

The Town creates a 10 year capital plan forecast that assists the fire department in planning for growth and ensuring there is sufficient funds to acquire any forecasted new assets that may be required. This plan is reviewed annually by both Town staff and Council.

Recommendation #20: Budget:

ESCI recommends East Gwillimbury continue to develop healthy budgets that are consistent with best practices and identify its financial philosophy for these types of expenditures and do future calculations to determine the least likelihood of future capital expenditure adjustments versus having reserve funds available when expenditures are to be made.

Cost:

Staff time to develop the plan and variable depending on which philosophy/plan is chosen.

Timeframe:

Ongoing



Recommendation #21: Shared services:

ESCI recommends that shared service opportunities be considered, such as:

- Automatic Aid
- Special Teams/Technical Rescue
- Fleet Services
- Training
- Fire Prevention and Education
- Group Purchasing
- Fire Station Sharing
- Emergency Management

Cost:

ECSS staff to evaluate and budget finances and time accordingly.

Timeframe:

Ongoing



SECTION 11 – Review of Previous FMP

- 11.1 Building from the existing Fire Masterplan
- 11.1.2 Administration
- 11.1.3 Fire Prevention and Public Education
- 11.1.4 Fire Suppression
- 11.1.5 Training
- 11.1.6 Fleet Review
- 11.1.7 Communication & Technology
- 11.1.8 Next Steps



Section 11: Review of Previous FMP

11.1 Building from the Existing Fire Master Plan of 2006

Listed below are the recommendations for the 2006 Fire Master Plan. Most of the recommendations have been, or are in the process of being actioned by the Fire Chief, as appropriate.

The following is an excerpt from the 2006 East Gwillimbury Emergency Services FMP document. This information can be found on pages 21 to 52 of the original 2006 document. The 2006 FMP Report includes the analysis, results, findings, conclusions and recommendations summarized below. The original report provides an assessment of each Division of the EGES.

Conclusions and Recommendations From 2006 EGES FMP Document

The conclusions and recommendations contained within the EGES 2006 FMP report are summarized below, using the original wording, by division.

11.1.2 Fire Prevention and Education:

Mandate:

The *Fire Protection and Prevention Act* states that every Municipality shall establish a program which must include public education with respect to fire safety and certain components of fire prevention.

Actions:

- There is need to hire summer students to educate residents on the new legislation regarding smoke alarms. The Fire Code now requires smoke alarms on every storey of a residential dwelling. This became effective in 2006.
- The Department must continue to support and monitor the Risk Watch Program in the elementary schools. This is to be an ongoing process.
- Inspect all commercial, industrial and business establishments a minimum of every two years.
- Inspect schools and assembly occupancies yearly.

Fire Prevention updates:

- EGES staff are presently addressing the noted recommendations in relation to school inspections, Risk Watch Program and the utilization of a summer student.
- Fire Prevention staff are working diligently in relation to the two-year business and commercial inspection recommendation.

11.1.3 Emergency Planning:

Mandate:

All municipalities in Ontario must have an Emergency Plan in the event of a disaster. The Town of East Gwillimbury must meet the standards that are established by Emergency Management Ontario.

Actions:

- Hire a full-time staff person that would be responsible for all emergency planning in the Town of East Gwillimbury. In addition, this staff person would also be responsible for public educations programs as required by the *Fire Protection and Prevention Act*. This would occur in 2009.
- The Incident Management System is currently in draft framework and should be a Provincial Regulation by the end of 2006. All members of Council and staff within the Town with the Emergency Operations Centre and Emergency Plan will be required to be trained to the Provincial Standard in 2007.
- In 2008-2009 Emergency Management Ontario will require the Town of East Gwillimbury to go to an Enhanced Emergency Operation Centre. The current backup Emergency Operation Centre is the Mount Albert Fire Station which is inadequate. This should be done as soon as possible.

Emergency Planning Updates:

• With the exception of the hiring of a full-time emergency management coordinator, all of the other recommendations have been completed. Therefore, the Town should review this recommendation to decide on a possible implementation date for the creation of this position.

11.1.4 Training:

Mandate:

To train all Town of East Gwillimbury Firefighters to the Provincial Standard as established by the Ontario Fire Marshal's Office.

Actions:

• Work with York Region Fire Department, Regional EMS, Police and Seneca College to construct a Training Centre that would accommodate all emergency services. Planning to start in 2007.

- Training Centre should include a seven-storey training tower, water/ice rescue area, electrical vault prop (for confined space training), hazardous material props (vehicle and tanks to simulate chemical leaks and emergency coordinated response), flash over unit, driver training area.
 - Both of the previous items (that have been noted in the previous FMP) have been investigated by the present fire chief and will continue to be considered. However, at this time, it would appear that the building of such a large facility at this time would not be a cost-effective option. As such, more discussion amongst the partnering fire departments is required.
- More emphasis to be put on officer development for current and potential officers. This would be ongoing.
- Send the Training Officer to Train-the-Trainer courses such as a confine space rescue, hazard material response and trench rescue.

Training Updates:

• The Department is still open to the concept of a joint training centre. This has also been noted as a recommendation within the 2017 FMP document. The key concern here is the cost of such a facility and the resulting return on investment for such a facility.

11.1.5 Operations:

Facilities:

Core Purpose:

To have Fire Stations located in a manner to meet the ten in ten requirements recommended by the Office of the Fire Marshal.

Actions:

- Relocated the existing station from Queensville Side road to Leslie Street and Doane Road. This location is ideal as it is central to the communities of Sharon and Queensville. The approximate timing would be 2009.
- The Mount Albert Station is adequately situated; however, the station will require an addition to accommodate fulltime staff. Timing of full-time staff will depend on the hiring ability and retention of VFF/POC firefighters.
- When the Woodbine Avenue corridor becomes developed, a station would be required in the Green Lane Corridor from Woodbine Avenue to Yonge St. The alternative would be to



negotiate a contract with Central York Fire Department to cover the Davis Drive – Green Lane area.

• The Holland Landing Station is ideally located and will also be able to cover the proposed Green Lane West Subdivision to meet the ten and ten requirements as set by the Ontario Fire Marshal's Office.

Operations Update:

• The Green Lane corridor recommendation is still being considered.

11.1.6 Apparatus and Equipment:

Since 1997, the Municipality has upgraded its vehicles with timely replacements. Council has worked successfully with the Ten-Year Replacement Program.

Master Plan Capital Requirement Forecast:

- As the development within the Town grows, an additional pumper and aerial device will be required. The size of the device will depend on the height. The current bylaw is forty feet. If height is increased, a ladder of 100 feet would be required. The cost of these apparatus would be funded through the development charges. The pumper would likely be purchased in 2009 and the aerial apparatus 2010 – 2011. This also depends on the growth of the development.
- The utility vehicle used by the Fire Prevention and Training Officer should be dedicated to the Training Branch and used by other staff when required. In 2008 provide the Fire Prevention Division with a van type vehicle for inspections, fire prevention displays, response to emergency incidents and fire investigations has been completed.
- It is recommended that the replacement vehicle for the Holland Landing Station in 2007 be equipped with a high-pressure foam unit for protection to the airport, marina and for motor vehicle fires. This concept uses less water consumption and is safer for the firefighter with quicker knock down time and lessens the possibility of back draft safety for the firefighters.

Hazardous Materials Response Equipment:

With the extension of Highway 404 to Ravenshoe Road and the expected growth in industrial establishments, there is going to be the increased possibility of hazardous material response. The recommendation would be to start purchasing basic equipment for these types of responses. The intent would be for rescue only, whether it be the Town's own firefighters or persons from the public. The back-up would still be from Georgina or Newmarket. These purchases would start in 2008.

• When the Risk Assessment was commissioned in 2003 by the nine York Region Municipalities and in compliance with Emergency Management Ontario, the Zeta Group, in consultation with town staff, listed the #1 hazard for East Gwillimbury being major highways and rail lines with threat of hazmat incidents in transportation as the highest factor.

Breathing Apparatus – Replacement Upgrade:

 The Department currently has 42 sets of completed self-contained breathing apparatus. Twenty of these apparatuses must be retrofitted to comply with NFPA and NIOSH Standards. The remaining will have to be replaced as the old breathing apparatus cannot be retrofitted. This can be staged over a 3 to 4-year period.

Apparatus and Equipment Update:

• This is an ongoing program for the Fire Chief. Recommendations are being submitted to Council in relation to equipment and budgetary needs.

11.1.7 Future Staffing Requirements:

Administration:

- Hire a full-time Fire Chief in 2008 with a full-time Deputy Chief in 2009.
- As the current Fire Chief is on a 30-hour week contract and with the anticipated workload expected with full time staff, it would be necessary that a full-time Fire Chief would be required.
- The following year (2009) there would be a need to hire a full-time Deputy Chief. This position would be responsible for Operations and the Training Division; it would also eliminate the position of Volunteer District Chiefs.
- With a full-time Fire Chief and Deputy Chief and full time Firefighters, there will be a need for a part time Administrator to assist the Administrative Assistant to the Fire Chief. This position should occur in 2009.

Emergency Planning:

• Hire a full-time Emergency Management Coordinator to look after all Emergency Planning issues for the Town of East Gwillimbury. This person would also be responsible for public information for Emergency Planning and Fire Prevention. This would occur in 2009.

Training Division:

• There will be no need for any additional staffing in the Training Division as the Training Officer will be assisted by full time staff when hired.

Operations:

Full-time Firefighters:

- In 2008 hire three full time Firefighters for the Queensville Station. This would cover day time hours, Monday to Friday. Three would be two Firefighters on duty; the third person would cover holiday and sick days. The turnout time and response time is minimum during the week day hours. They would also have the ability to respond to emergencies in the other two stations when required.
- In 2009 hire two full time Firefighters for the Queensville Station. This would allow a full crew to respond to anywhere within the Town of East Gwillimbury during day hours Monday to Friday.
- In 2010 add fifteen full time Firefighters. This would give the 24-hour coverage at the Queensville Station. There would be a minimum of four Firefighters on duty at one time, to respond to all emergency responses in the Town or East Gwillimbury.
- In 2011, start staffing the Mount Albert and Holland Landing Stations with three full time Firefighters, Monday to Friday during day time hours. Again, it is getting difficult to recruit VFF/POC firefighters for day time hours.
- In 2012 hire two full time Firefighters for the Holland Landing Station. This will allow for a full crew to respond to emergencies in the day time from Monday to Friday.
- In 2013 hire fifteen full time Firefighters for the Holland Landing Station. This would allow a minimum for four Firefighters on duty, 24 hours a day, and 7 days a week.
- In 2014 add three full time Firefighters to the Mount Albert Station. This would give a minimum of four full time Firefighters on duty in the day time from Monday to Friday. This may move to an earlier time if the Department cannot recruit and retain staff during the day time hours.
- In 2015 add eight full time add eight full time Firefighters to the Queensville Station. This would allow staffing of specialized rescue vehicle that would be trained and able to respond to any emergency within the Municipality.
- Note, VFF/POC firefighters should be retained as Firefighters to back up full time staff. The full time staff would respond to most medical responses, thus cutting back on the number of emergency responses by VFF/POC firefighters.

- The staffing is only a recommendation as numbers and years may change forward or back depending on timing of developments, whether residential or industrial/commercial. Therefore, staffing numbers in the 10-year forecast should be reviewed on a yearly basis. As stated previously there may be a problem in the future of recruiting and retaining volunteers in day time hours.
- There is no mention of staffing the Woodbine/404 corridor. This will be dependent on approvals and timing for this area.

Mechanic:

- The Emergency Service Department currently has 13 vehicles, from small vans to heavy apparatus. They currently contract out repairs and services to various firms as determined by the type of repairs required.
- It is important to recognize that emergency vehicle must be repaired immediately and back in service. It is also important that a preventative maintenance program be established and monitored by a competent staff mechanic. Fire apparatus is a unique piece of equipment as they involve pumps, primer, various types of valves, hydraulics (aerial trucks) and regular testing is required to meet NFPA, CSA and MOT requirements.
- It is recommended that when the Works and Transportation Department consider hiring a fulltime mechanic that the Emergency Services Department be involved in the process.

Staffing Update:

- The Fire Chief and Deputy Fire Chief positions are now full-time
- As for the hiring of full-time firefighters, this continues to be a work in progress as population and call volumes (and incident types) increase. This type of recommendation is also closely tied to the response goals and expectations of Council and whether or not the Fire Department is meeting these service level expectations.

11.1.8 Next Steps

As noted in the 2006 FMP review, there were a total of 41 recommendations put forth. Of these, more than 30 recommendations have been completed. Recommendations in relation to Fire Prevention, a joint training center, staffing and the Green Lane Corridor fire station are still in progress. Many of these have also been addressed within the present Masterplan document.

Recommendation(s)

17. Continue with the updating and completion of any open projects noted in the previous 2006 Fire Master Plan.

<u>Associated Costs</u> (all costs are approximate)

• No identified costs to this recommendation.

<u>Timeline</u>

• Ongoing (1 – 10 years)



SECTION 12 – Fire Underwriters Survey

Section 12: Fire Underwriters Survey

During this Fire Masterplan project, EMT worked with a representative from the Fire Underwriters group. This team effort was to complete a review of the Department from two different perspectives.

Overview

The Fire Underwriters Survey is a national organization that provides data on public fire protection for fire insurance statistical work and underwriting purposes of subscribing insurance companies. Subscribers of Fire Underwriters Survey represent approximately 85 percent of the private sector property and casualty insurers in Canada.

Fire Underwriters Survey Certified Fire Protection Specialists conduct detailed field surveys of the fire risks and fire defences maintained in built-up communities (including incorporated and unincorporated communities of all types) across Canada. The results of these surveys are used to establish a Public Fire Protection Classification (PFPC) for each community. While Fire Underwriters Survey is not involved in rate making matters, the information provided through the Fire Insurance Grading Index is a key factor used in the development of Commercial Lines property insurance rates. The PFPC is also used by underwriters to determine the amount of risk they are willing to assume in a given community or section of a community.

The overall intent of the PFPC system is to provide a standardized measure of the ability of the protective facilities of a community to prevent and control the major fires that may be expected to occur by evaluating, in detail, the adequacy, reliability, strength and efficiency of the protective facilities and comparing the level of protection against the level of fire risk in the built environment.

The Fire Underwriters Survey also uses PFPC information to develop the Dwelling Protection Grade (DPG), which is utilized by Personal Lines insurers in determining property insurance rates for detached dwellings (with not more than two dwelling units). The Dwelling Protection Grade is a measure of the ability of the protective facilities of a community to prevent and control the structure fires in detached dwellings by evaluating the adequacy, reliability, strength and efficiency of the protective facilities and comparing the level of protection against the level of fire risk associated with a typical dwelling.

The fire insurance grading system used does not consider past fire loss records but, rather, fire potential based on the physical structure and makeup of the built environment.



When a community improves its PFPC or DPG, insurance rates may be reduced, and underwriting capacities may increase. Every insurance company has its own formula for calculating their underwriting capacities and insurance rates, however, the PFPC and DPG classifications are extremely useful to insurers in determining the level of insurable risk present within a community.

2016 Fire Underwriters Survey Report

The original document contains over 200 pages of information and has not been attached to this report in its entirety – only the recommendations have been included.

<u>NOTE</u>: When Fire Underwriters makes a recommendation, it is to identify the present status of the Fire Department, and subsequently identify what changes are necessary to get "FULL" marks for the classification status. Their recommendations do not imply that the Department is not meeting the local needs, but that to obtain a perfect score or rating, the Fire Department will need to implement the noted recommendation(s).

Overview of the 2016 FUS Recommendations

2.1. Summary of Recommendations

Recommendations	Fire Insurance Grading Weight	Grading Items				
Recommendation 8.2-1 Provide Additional Engine Apparatus	Medium	PFPC - FD-1/FD-4				
Recommendation 8.2-2 Provide a Reserve Engine Apparatus	Low	PFPC - FD-1/FD-4				
Recommendation 8.2-3 Provide a Reserve Ladder Apparatus	Low	PFPC - FD-2/FD-4				
Recommendation 8.2-4 Improve First Due Engine Coverage	High	PFPC - FD-3/FD-1/FD-4				
Recommendation 8.2-5 Train and Qualify Additional Firefighters to Officer Positions	Low	PFPC - FD-6/FD-8				
Recommendation 8.2-6 Improve Total Available Fire Force	High	PFPC - FD-7				
Recommendation 8.2-7 Improve In Service Apparatus Company Staffing	Medium	PFPC - FD-8				
Recommendation 8.2-8 Continue to Improve Facilities	Medium	PFPC - FD-13				
Recommendation 8.2-9 Continual Development of Pre-Incident Plan Program	Medium	PFPC - FD-18				
Recommendation 8.2-10 Continual Development of Pre-Incident Plan Program	Medium	PFPC - FD-13				
Recommendation 9.2-1 Improve Reliability of Back-up Pumping Capacity - Mount Albert	Low	PFPC- WS-3				
Recommendation 9.2-2 Frequency of Available Fire Flow Testing- All Water Systems	High	PFPC - WS-6				
Recommendation 9.2-3 Improve Redundancy of Principal Mains- HQS and MA	Low	PFPC - WS-7				
Recommendation 9.2-1 Private Hydrants should be Properly Identified - All Water Systems	Low	PFPC - WS-12				
Recommendation 10.1-1 Review NFPA 1730 to aid in the development of the Town's Fire Prevention Program	Medium	PFPC - FSC-1/FSC-2				
Recommendation 10.1-2 Improve Fire Prevention Inspection Program	High	PFPC - FSC-1/FSC-2				
Recommendation 12.2-1 Develop Formal Water Supply Plan for Non-Hydrant Protected Areas; Consider Dry Hydrants	Medium	DPG				



Summary of Fire Underwriters Survey Recommendations

Recommendation 8.2-1 Provide Additional Engine Apparatus

The engine service requirements for fire insurance grading have not been fully met with East Gwillimbury Emergency Services' existing fire apparatus fleet. East Gwillimbury Emergency Services may wish to improve its firefighting capabilities by acquiring additional apparatus. Fire apparatus should be ULC listed, be of an appropriate age, have an adequate pumping capacity, and be proven reliable.

East Gwillimbury Emergency Services received credit for 7.33 Engine Companies. Credit up to the maximum amount of 2.67 can still be awarded for this grading item.

Acquiring additional fire apparatus is a serious matter that requires careful consideration. There are many factors to consider and fire insurance grading is only one such factor.

Recommendation 8.2-2 Provide a Reserve Engine Apparatus

To ensure an adequate response when a fire department has an engine apparatus out for repair, a fire department should have a reserve engine apparatus equipped, maintained and ready for replacement purposes if its primary pumper is out of service. At a minimum, one engine apparatus should be kept in reserve for each eight engine apparatus which would include a single engine apparatus having a replacement apparatus.

For East Gwillimbury Emergency Services to receive maximum credit in this portion of the engine service grading item, a reserve engine would be required.

Recommendation 8.2-3 Provide a Reserve Ladder Apparatus

To ensure an adequate response when a fire department has a ladder apparatus out for repair, a fire department should have a reserve ladder apparatus equipped, maintained and ready for replacement purposes if its primary ladder is out of service. At a minimum, one ladder apparatus should be kept in reserve for each eight ladder apparatus which would include a single ladder apparatus having a replacement apparatus.

For the East Gwillimbury Emergency Services to receive maximum credit in this portion of the ladder service grading item, a reserve ladder would be required.

Recommendation 8.2-4 Improve First Due Engine and Ladder Coverage

First due coverage for Engines and Ladder could be improved to receive additional credit for fire insurance grading purposes. First due engine and ladder response credit for Engines and Ladders received less than 60 percent credit and it was determined that additional engine and ladder

companies for distribution would be required to receive near to maximum credit within this grading item for fire insurance grading purposes. Credit up to the maximum can be received if additional fire stations with engine and ladder companies are developed within the municipality to improve first due coverage.

Recommendation 8.2-5 Train and Qualify Additional Firefighters to Officer Positions

East Gwillimbury Emergency Services received a limited credit for career officers when measured against the 44 career officers needed based on a shift factor of 4. East Gwillimbury Emergency Services can receive additional credit up to the maximum if it increases the total number of Company Officers on the Fire Department. Credit can be received through a combination of career and auxiliary officers.

A fire department should have sufficient Company Officers available and assigned to provide one on duty response with each required engine or ladder company. The Company Officers should be adequately trained, preferably in accordance with NFPA 1021: Standard for Fire Officer Professional Qualifications, 2009 Edition or recent edition to receive full credit for fire insurance grading purposes.

Recommendation 8.2-6 Improve Total Available Fire Force

East Gwillimbury Emergency Services is credited with 18 firefighter equivalent units in its available fire force out of the maximum it can receive of 66. East Gwillimbury Emergency Services can receive additional credit up to the maximum if it improves its available fire force. Credit can be obtained through career and auxiliary members.

Note that the available fire forces can be improved through additional auxiliaries up to 50 of the required fire force. (In the case of East Gwillimbury Emergency Services, the required force is 66 firefighter equivalent units (FFEU), so the maximum available fire force that can be provided through auxiliary firefighters (volunteers) and other FFEU sources is 33.)

Providing additional staffing, either career or auxiliary, is a serious matter that requires careful consideration. There are many factors to consider and the fire insurance grading is only one such factor.

Recommendation 8.2-7 Improve in Service Apparatus Company Staffing

East Gwillimbury Emergency Services can receive additional credit up to the maximum in this grading item if it improves its staffing of in-service fire apparatus. It should be noted that this grading item is connected with other fire insurance grading items. They include engine service, ladder service and total available fire force. Changes in those grading items may affect the amount of credit received in this grading item.



Recommendation 8.2-8 Continue to Improve Training Facilities

East Gwillimbury Emergency Services does not have developed training grounds or facilities. Additional training facilities should be acquired. The following props and facilities are recommended to be developed within the Town of East Gwillimbury:

- Wet drill facilities
- Training tower
- Additional training prop for scenario based training

ο	Fuel spill fire

- o Vehicle fire
- o LP tank fire
- o Gas main break fire
- o Industrial fire
- o Live fire facilities

Training facilities should be developed by the fire department in relation to the level of fire risk within the community so that realistic firefighting training can be conducted.

It is recommended that facilities for drill and training be readily available for purposes that include necessary buildings or structures for ladder work, smoke and breathing apparatus training, use of pumper and hose lines, lecture space, etc. If the fire department were to develop its own training facilities, it is recommended NFPA 1402 Guide to Building Fire Service Centres recent edition be used for development.

Ideally, for fire insurance grading purposes, training props and facilities should be located within the municipality of the fire department. Credit can be received for the use of training facilities and props in neighbouring communities if the fire department has access to use them. To receive full or partial credit, training facilities and props should be within 8 km of the municipal boundary. If training facilities and props are beyond 8 km, credit can still be achieved, but sufficient fire department coverage must be maintained within the municipality when fire department resources are outside of the community for training purposes.

Recommendation 8.2-9 Continual Development of Pre-Incident Plan Program

Additional Credit within this grading item can be achieved as a greater number of high occupancy and high fire risk buildings are pre-planned. Regular updating and use in training of pre-incidents plans should occur to ensure credit for fire insurance grading is achieved in the future. This may involve classroom discussions or visiting the site and performing firefighting or rescue scenarios. Increasing the inventory of pre-incident plans will be paramount in receiving additional credit points. Credit awarded in this area of the fire insurance grading may help to improve the overall fire insurance grade of the community.

Recommendation 9.2-1 Improve Reliability of Back-up Pumping Capacity - Mount Albert

To receive maximum credit, remaining pumps in conjunction with or without storage, should be able to provide required fire flows for the specified durations at any time during a period of five days concurrently with consumption at the maximum day demand.

Additional back-up pumps for the Mount Albert groundwater wells are recommended if the Town of East Gwillimbury wants to receive additional credit up to the maximum within this grading item for the Schomberg water distribution system. Additional storage on the distribution system may also be an alternative to offset need for back-up pumps.

Recommendation 8.2.10 Continual Development of Pre-Incident Plan Program

No actual recommendation wording found in FUS document for this related recommendation that is noted in their chart.

Recommendation 9.2-2 Frequency of Available Fire Flow Testing - All Water Systems

Routine available fire flow testing should be completed on water supply systems that provide public fire protection. At a minimum, available fire flow test should be conducted every 5 years in accordance with NFPA 25: *Standard for the Inspection, Testing, and Maintenance of Water-Based Fire Protection Systems,* recent edition and NFPA 291: *Recommended Practice for Fire Flow Testing and Marking of Hydrants,* recent edition.

NFPA 25 Reference 7.3.1 Tests 7.3.1" Underground and Exposed Piping Flow Tests. Underground and exposed piping shall be flow tested to determine the internal condition of the piping at minimum 5-year intervals.

7.3.1.1 Flow tests shall be made at flows representative of those expected during a fire, for the purpose of comparing the friction loss characteristics of the pipe with those expected for the particular type of pipe involved, with due consideration given to the age of the pipe and to the results of previous flow tests. 7.3.1.2 Any flow test results that indicate deterioration of available water flow and pressure shall be investigated to the complete satisfaction of the authority having jurisdiction to ensure that the required flow and pressure are available for fire protection. NFPA 291 Reference 4.13 Public Hydrant Testing and Flushing 4.13.1''' Public fire hydrants should be flow tested every 5 years to verify capacity and marking of the hydrant.



4.13.2 Public fire hydrants should be flushed at least annually to verify operation, address repairs, and verify reliability.

Recommendation 9.2-3 Improve Redundancy of Principal Mains - HQS and MA

Redundancy of principal mains and water sources is important to ensure adequate pressures and flows can be continually provided throughout the community during foreseeable perils and system failures. Areas of the water distribution system should be reviewed to determine water mains that are most important and improve redundancy for those mains. Redundancy can also be accomplished by providing additional storage that would be available to the distribution system in the event of significant water main failure.

Recommendation 9.2-4 Private Hydrants should be Properly Identified - All Water Systems

Private hydrants are encouraged to be colour-coded differently than public hydrants. NFPA 291: Recommended Practice for Fire Flow Testing and Marking of Hydrants, recent edition recommends the following:

5.2.5.1 Marking on private hydrants within private enclosures is to be at the owner's discretion. 5.2.5.2 When private hydrants are located on public streets, they should be painted red or some other colour to distinguish them from public hydrants.

Recommendation 10.1-1 Review NFPA 1730 to aid in the development of the Town's Fire Prevention Program

As NFPA has recently released NFPA 1730: Standard on Organization and Deployment of Fire Prevention Inspection and Code Enforcement, Plan Review, Investigation, and Public Education Operations, the East Gwillimbury Emergency Services is encouraged to review the document to see how they may incorporate aspects of the Standard into development programs in the future as the fire prevention division of the fire department grows.

Recommendation 10.1-2 Improve Fire Prevention Inspection Program

Increasing the frequency of inspections while continuing to meet legislative requirements of the *Fire Protection and Prevention Act 1997*, The Ontario Fire Code and OFMEM Public Safety Guidelines should be a priority of the Fire Prevention/Public Education division of the East Gwillimbury Emergency Services. In order to improve the frequency of inspections, additional resources in the form of Fire Prevention Inspectors will likely be necessary.

The amount of inspections should be improved if the Fire Department desires to receive additional credit within this grading item for fire insurance grading purposes. Incorporating a routine inspection program will be necessary to achieve better scoring under this item. The Department should develop

an inspection frequency that meets the needs of the community while maximizing fire insurance credit. The development of a plan that includes at a minimum annual inspection frequency of all properties should be investigated as it pertains to the needed resources and functions that will support the objective of annual inspections.

Two documents are recommended to be used as guides for developing an inspection program that goes beyond providing inspections on complaint and requests only:

- NFPA 1730: Standard on Organization and Deployment of Fire Prevention Inspection and Code Enforcement, Plan Review, Investigation, and Public Education Operations, Chapter 6 Fire Prevention Inspection and Code Enforcement
- Fire Underwriters Survey Technical Bulletin Recommended Frequency of Fire Prevention Inspections Appendix G

Recommendation 12.2-1 Develop Formal Water Supply Plan for Non-Hydrant Protected Areas; Consider Dry Hydrants

East Gwillimbury Emergency Service provides structural fire protection to areas in the municipality that are without hydranted water supplies. In these area, the fire department responds utilizing the onboard water storage of the fire apparatus to provide Superior Tanker Shuttle Service. Plans should be developed to improve continuous flow rates from the fire department in areas that do not have hydrants.

Consideration should be given to installing dry hydrants or water tanks connected to a dry hydrant in strategic locations to minimize travel time during shuttling operations. Dry hydrants should be installed and designed in accordance with NFPA 1142, *Standard on Water Supplies for Suburban and Rural Fire Fighting*, current edition.

Any improvements made to water supplies should be reviewed/approved by Fire Underwriters Survey if they are intended to be credited for fire insurance grading purposes.

SECTION 13 – Summary of Recommendations

Final Summary of Recommendations, Solutions and Estimated Costs



Section 13: Summary of Recommendations

Conclusion

During the review conducted by Emergency Management and Training Inc., it was demonstrated that the full-time staff and the firefighters are truly dedicated to the community they serve. Council, CAO and Fire Chief are sincerely committed to ensuring the safety of the community and the firefighters of East-Gwillimbury. Based on the present staffing, equipment and fire stations locations, East Gwillimbury Emergency Services is endeavoring to offer the most efficient and effective service possible.

All costs and associated times are approximate estimates that can be implemented through prioritization between the Fire Chief, CAO and Council.

Most fire master plans are 10-year documents with a review to be conducted at the five-year point. Due to some of the specific recommendations made in this document, it is advised that the Fire Chief view this as a "living document", conduct more frequent reviews of the recommendations, bringing forward updates to Council, as required.

Recommendations and Estimated Costs

The following chart provides further overview of the recommendations found throughout this report along with any estimated costs that can be incurred in the associated areas.

This Fire Masterplan document is a culmination of three individual reports:

- The 2017 Fire Master Plan, which contains a total of 16 recommendations,
- The Fire Underwriters review, which contains 17 recommendations, and
- The 2006 Fire Master Plan document, which contained 41 recommendations, of which the majority have been completed.

Between the three documents there is a total of 34 recommendations for consideration by the East Gwillimbury Emergency Services and its Council.

ESCI UPDATE (2022):

Summary of ESCI Recommendations:



#	Pg. #	Recommendation	Cost	Timeframe	2023	2024	2025	2026	2027	2028	2029	2030	2031	2032
1	30	Establish standards: ESCI recommends that, since the mission of ESCC is to provide quality service to the community, the fire chief should develop indicators of when the service models should be assessed are when the services show signs of strain. Department growth cannot be based solely on the NFPA response standards (1710 and 1720). Fire suppression triggers, such as turnout and response times, recruiting, retaining and ongoing attendance of paid-on-call staff, etc. are elements to be monitored for the signs of strain. In addition, it is recommended that ECSS use a variety of tools and programs, such as the Community Risk Assessment, statistics and data from the Office of the Fire Marshal and local data to determine appropriate Key Performance Indicators (KPIs) for the public education, prevention and training divisions.	Based on the growth rate and forecasting, ECSS staff to adequately budget and account for all three lines of defence services, both short and long term.	Ongoing		- -		- -						
2	37	Establish a framework: ESCI recommends that ECSS continue to establish a framework for departmental growth that is appropriate for a composite department in East Gwillimbury. It is recommended that ECSS use information gathered from recommendation #1 to assist with this framework.	ECSS staff to evaluate and budget finances and time accordingly	Ongoing										
3	<u>41</u>	Obtain Council approval: ESCI recommends the Fire Chief, with Town Council approvals, should adopt measurable performance standards/KPIs for each of the three lines of defence.	ECSS staff to evaluate and budget finances and time accordingly	Medium term (2-5 yrs)										
4	<u>41</u>	Monitoring: ESCI recommends the Fire Chief continuously monitor the department's overall performance based on the established and adopted standards.	ECSS staff to evaluate and budget finances and time accordingly	Ongoing										
5	43	Bylaw amendment: ESCI recommends the current Establish and Regulate By-Law, which is now 11 years old, be reviewed and updated as outlined in Section 8.4 of the existing by-law.	ECSS staff to evaluate and budget finances and time accordingly	Short term (0-2 yrs)										



#	Pg. #	Recommendation	Cost	Timeframe	2023	2024	2025	2026	2027	2028	2029	2030	2031	2032
6	<u>45</u>	Accreditation: ESCI recommends that ECSS consider and pursue full or partial accreditation with Commission On Fire Accreditation International (CFAI).	ECSS staff to evaluate and budget finances and time accordingly	Long term (5-10 yrs)		1	1		1	1	1			
7	<u>50</u>	Communication: ESCI recommends the fire chief should continue to keep open communication channels with both the community and workforce. When possible, the fire chief should keep all staff up-to-date on strategic objective timetables and implementation progress and involve the workforce in the implementation processes.	Cost to be evaluated and contained within the annual operating budget	Ongoing										
8	53	Develop a Community Risk Assessment (CRA): As directed by the Office of the Fire Marshal, complete the CRA by July 1, 2024 to replace the existing Simplified Risk Assessment (SRA).	ECSS staff to evaluate and budget finances and time accordingly	Short term (0-2 yrs)										
9	<u>58</u>	Maintain a CRA: Maintain a CRA framework to be used as a tool for the Town of East Gwillimbury to support the strategies of the organization, determine risk mitigation requirements, and provide justification during annual budget process.	ECSS staff to evaluate and budget finances and time accordingly	Ongoing										
10	<u>63</u>	Technology: ESCI recommends that ECSS should continue to equip and upgrade applicable apparatus with adequate technology and data access to engage in preplanning and on scene operations.	ECSS staff to evaluate and budget finances and time accordingly	Ongoing										
11	<u>67</u>	Residential sprinklers: ESCI recommends the fire chief and the fire prevention staff continue to work with all stakeholders to promote increased use of residential sprinklers.	ECSS staff to evaluate and budget finances and time accordingly	Long term (5-10 yrs)										



#	Pg. #	Recommendation	Cost	Timeframe	2023	2024	2025	2026	2027	2028	2029	2030	2031	2032
12	78	Staffing: ESCI recommends that ECSS monitors staffing levels and take a modernized approach to training that includes advanced adult educational principles, course design and development, and oversight of the varied technical skills and abilities required to meet identified performance standards as approved by Council.	ECSS staff to evaluate and budget finances and time accordingly	Ongoing										
13	<u>83</u>	Certification and development: ESCI recommends that ECSS should continue to support and develop all staff to ensure service levels are met and adequate succession planning is considered. ECSS should also ensure that all staff complete and maintain relevant certification.	ECSS staff to evaluate and budget finances and time accordingly	Ongoing										
14	<u>106</u>	Medical response: ESCI recommends that ECSS continue their engagement with York Region Paramedic Services and the community to discuss medical response expectations and modify as required.	ECSS staff to evaluate and budget finances and time accordingly	Ongoing										
15	106	Operational review: ESCI recommends that ECSS should continue to monitor KPIs, in collaboration with all stakeholders, to determine key trigger points for strategic decisions related to operations are made pertaining to the three lines of defence.	ECSS staff to evaluate and budget finances and time accordingly	Ongoing										
16	123	Space needs analysis: ESCI recommends that ECSS should conduct a department-wide space needs analysis to identify potential space requirements as the organization expands. These space needs analyses can be accomplished through consultant projects ahead of a project to help determine potential costs or they can be accomplished during the design phase of project in process.	\$20,000 - \$30,000 to conduct a study for all three fire stations	Medium term (2-5 yrs)										



#	Pg. #	Recommendation	Cost	Timeframe	2023	2024	2025	2026	2027	2028	2029	2030	2031	2032
17	<u>128</u>	Fleet services: ESCI recommends ECSS should continue previous report recommendations to determine the feasibility of in-house fleet services as well as joint services with other departments.	Updated costs for a vehicle technician could range from \$90,000 to \$125,000 including benefits, plus \$50,000 to \$100,000 in initial resource investments such as tools, maintenance equipment, etc.	Ongoing				•	•					
18	<u>131</u>	Emergency management: Continue working with York Region on expanding the Emergency Management Program to address specific contingency plans for various hazards, technology improvements and expanding collaborative processes.	ECSS staff to evaluate and budget finances and time accordingly	Ongoing										
19	136	Automatic Aid/Fire Protection Agreements: ESCI recommends that ECSS create an automatic aid agreement with Georgina Fire and Rescue Services along Ravenshoe Road and other appropriate areas. Investigate the potential for agreements with other neighbouring communities, such as Bradford West Gwillimbury and Central York Fire Services. These agreements create an opportunity for the closest unit to be dispatched and create quicker responses, establishing higher ERF (effective response force).	ECSS staff to evaluate and budget finances and time accordingly	Short term (0-2years)										
20	<u>142</u>	Budget: ESCI recommends East Gwillimbury continue to develop healthy budgets that are consistent with best practices and identify its financial philosophy for these types of expenditures and do future calculations to determine the least likelihood of future capital expenditure adjustments versus having reserve funds available when expenditures are to be made.	Staff time to develop the plan and variable depending on which philosophy/plan is chosen	Ongoing										



#	Pg. #	Recommendation	Cost	Timeframe	2023	2024	2025	2026	2027	2028	2029	2030	2031	2032
21	<u>143</u>	Shared services:	ECSS staff to evaluate and	Ongoing										
		ESCI recommends that shared service opportunities be considered,	budget finances and time											
		such as:	accordingly											
		Automatic Aid												
		Special Teams/Technical Rescue												
		Fleet Services												
		Training												
		Fire Prevention and Education												
		Group Purchasing												
		Fire Station Sharing												
		Emergency Management												



SECTION 14 – Appendices

- Appendix A Definitions and References
- Appendix B Staff Surveys
- Appendix C Community Surveys
- Appendix D Public Fire Safety Guideline -Recruitment and Retention of Volunteer/Paidon-call Firefighters
- Appendix E Call and Response Data for 2013, 2014 and 2015

Section 14: Appendices

Appendix A – Definitions and References

Automatic Aid Agreements – Fire Prevention and Protection Act, 1997 (FPPA 1997)

1. For the purposes of this Act, an automatic aid agreement means any agreement under which,

- a municipality agrees to ensure the provision of an initial response to fires, rescues and emergencies that may occur in a part of another municipality where a Fire Department in the municipality is capable of responding more quickly than any Fire Department situated in the other municipality; or
- b) a municipality agrees to ensure the provision of a supplemental response to fires, rescues and emergencies that may occur in a part of another municipality where a Fire Department situated in the municipality is capable of providing the quickest supplemental response to fires, rescues and emergencies occurring in the part of the other municipality. 1997, c. 4, s. 1 (4).
 - Automatic aid is generally considered in other jurisdictions as a program designed to provide and/or receive assistance from the closest available resource, irrespective of municipal boundaries, on a day-to-day basis.

Commission of Fire Accreditation International Community Definitions:

- Suburban an incorporated or unincorporated area with a total population of 10,000 to 29,999 and/or any area with a population density of 1,000 to 2,000 people per square mile
- Rural an incorporated or unincorporated area with a total population of 10,000 people, or with a population density of less than 1,000 people per square mile.

National Fire Protection Association (NFPA) Documents:

- NFPA 1201 Standard for Providing Fire and Emergency Services to the Public
- NFPA 1500 Standard on Fire Department Occupational Safety and Health Program, 2013 editions
- NFPA 1720 Standard for the Organization and Deployment of Fire Suppression Operations, Medical Operations, and Special Operations to the Public by Career Departments
- NFPA 1720 Standard for the Organization and Deployment of Fire Suppression Operations, Emergency Medical Operations, and Special Operations to the Public by Volunteer Fire Departments.



Municipal Responsibilities (FPPA 1997)

2. (1) Every municipality shall,

- a) establish a program in the municipality which must include public education with respect to Fire safety and certain components of Fire prevention, and
- b) provide such other Fire protection services as it determines may be necessary in accordance with its needs and circumstances.

Mutual Aid

- Mutual aid plans allow a participating Fire Department to request assistance from a neighbouring Fire Department authorized to participate in a plan approved by the Fire Marshal.
- b) Mutual aid is not immediately available for areas that receive fire protection under an agreement. The municipality purchasing fire protection is responsible for arranging an acceptable response for back-up fire protection services. In those cases where the emergency requirements exceed those available through the purchase agreement and the backup service provider, the mutual aid plan can be activated for the agreement area.

Public Fire Safety Guidelines:

- PFSG 04-40A-12, Fire Prevention and Public Safety Education, Simplified Risk Assessment March 2001
- PFSG 04-41-12, Fire Prevention and Public Safety Education, Community Fire Safety Officer/Team, January 1998
- PFSG 04-08-13 on Fire Station Location, September 2004

Shared Responsibilities (FPPA 1997)

FPPA notes that:

1. Two or more municipalities may appoint a community fire safety officer or a community fire safety team or establish a Fire Department for the purpose of providing fire protection services in those municipalities

Volunteer Firefighter (FPPA 1997)

Means a firefighter who provides fire protection services either voluntarily or for a nominal consideration, honorarium, training or activity allowance. ("pompier volontaire") 1997, c. 4, s. 1 (1); 2001, c. 25, s. 475 (1)."



Appendix B – Staff Surveys

The following survey was presented to internal stakeholders:

Town of East Gwillimbury Fire Masterplan - Internal Survey

Emergency Management & Training Inc. (EMT) have been hired to prepare a Fire Master Plan for the East Gwillimbury Emergency Services. Your feedback is necessary in assisting EMT in developing this document for the Fire Department. The intent of this document is to provide a 10-year community-driven master plan to guide operational improvements and enhance how services are provided throughout the community.

Please take the time to complete this survey. Your confidential responses will help to ensure focused action that continues to meet the diverse needs of our staff and residents.

Questions:

Are you a...:
 Career/full-time member
 Volunteer Firefighter

2. What are the things that make you most proud of the East Gwillimbury Emergency Services– for example, the level of professionalism, community involvement or making a positive difference within the community?

3. How do you think most people living in East Gwillimbury perceive the Fire Department?

4. What would you say are the top three issues facing the East Gwillimbury Emergency Services today?

5. There are nine core services that the East Gwillimbury Emergency Services delivers. Which services do you believe are most valued by the community? Please rank in order of priority from 1 (most important) to 9 (least important). *Please use each number* <u>only once</u> and use all nine numbers.



_____ Fire fighting

_____ Rescue (motor vehicle)

_____ Fire origin and cause investigations

_____ Fire prevention and safety inspections

_____ Community outreach / Public education

_____ Hazardous materials and technical rescue response (water/ice rescue)

_____ Public assist / Non-emergency responses

_____ Emergency planning

_____ Medical assist and response

6. Are there any other services that you believe the East Gwillimbury Emergency Services should provide and why?

7. What improvements does the East Gwillimbury Emergency Services need to make to its services to be more efficient and what do you believe would be the outcome by implementing these efficiencies?

8. If it were up to you, what would the Department be like 10 years from today and why?

9. Are there any other comments/suggestions that you would like to add that would help to improve the services the East Gwillimbury Emergency Services delivers to the community and to the Firefighters?

• For example: more public education, more training for staff, succession planning, equipment upgrades, etc.

Thank you for completing this survey. Your feedback is greatly appreciated and will help to shape future service delivery efforts.

If you have any questions, please contact: Lyle Quan <u>lquan@emergencymgt.com</u> Appendix C – Community Surveys

During the FMP process, feedback was gathered from both the community in the form or an online survey and a meeting with those from the community who have utilized the services of the EGES.

The following survey was presented to the external stakeholders:

East Gwillimbury Emergency Services Fire Master Plan - External Survey



ABOUT US

The East Gwillimbury Emergency Services has a proud tradition of assisting residents and businesses by effectively responding to emergencies.

We are comprised of both full-time and Volunteer Fire fighters, plus an administrative staff complement that includes training and fire prevention officers. Our Department responds to approximately 1,550 emergency calls annually from our three fire stations for medical assists, motor vehicle collisions and structural fires.

EAST GWILLIMBURY EMERGENCY SERVICES FIRE MASTER PLAN

In our ongoing efforts to ensure that we continue to meet the growing needs of the community we serve, we are creating a 10-year Fire Master Plan to help guide operational improvements and enhance our service.

We have engaged Emergency Management & Training Inc. (EMT), to assist us with this initiative. EMT is a local consulting firm that has worked with many Fire Departments to develop their Fire Master Plans, station assessments, and fire service reviews.

YOUR INPUT IS IMPORTANT TO US

As part of this initiative, we are asking East Gwillimbury residents and businesses to fill out our online survey. The survey will take approximately ten minutes to complete. Your

identity and responses are confidential. It will be available until midnight on Wednesday, September 7.

Please feel free to contact Lyle Quan with EMT with any questions regarding the survey at lquan@emergencymgt.com

PUBLIC MEETING

A public meeting will be held on November 29th at 7 p.m. in the Council Chambers of the East Gwillimbury Civic Centre, which is located at 19000 Leslie Street, Sharon.

This meeting will allow members of the public to discuss the proposed Fire master plan as well as the survey.

We wish to thank you for your assistance in this very important process.

1. What is your general impression of the East Gwillimbury Emergency Services in relation to its level of professionalism, community safety, education and Fire prevention awareness programs?

2. Have you been approached by East Gwillimbury Emergency Services staff in relation to their Smoke Alarm Program, and if so how did you find this interaction?

3. How important are the following statements to you:

	Extremely important	Very important	Important	Not very important	Not important at all
How quickly the Fire Department gets to me if I have an emergency					
Whether the Fire Department will visit my home to give me safety advice and/or fit smoke alarms					
How much the Fire services costs me as a tax payer					



How well the Fire Department works with other agencies to provide wider community safety services			
How often the Fire Department consults me about their services			
How often the Fire Department provides community training opportunities (e.g. Fire extinguisher training; school safety programs; older and wiser program; smoke alarms; Fire escape planning)			
How visible the Fire Department is at local community events			
Contacting assistance services after an emergency, as required			
Timeliness to any request for services or assistance from the Fire Department			
Purchasing and maintaining new and applicable equipment			
Continued and relevant training			

4. What do you think are the top three issues facing our Fire service today?

5. There are nine core services delivered by the East Gwillimbury Emergency Services. Which services are most important to you? Please rank in order of priority from 1 (most important) to 9 (least important). *Please use each number* <u>only once</u> and use all nine numbers.

- ____ Fire fighting
- _____ Rescue (i.e. motor vehicle accidents)
- _____ Fire/Arson investigations
- _____ Fire prevention and safety inspections
- ____ Community outreach / Public education
- _____ Hazardous materials (i.e. gas or chemical spills) and technical rescue response (i.e. water rescues)
- Public assistance requests / Non-emergency responses
- _____ Emergency management and planning
- _____ Medical assist and response
- 6. Are there any additional services that you believe should be provided? If so, please specify.

7. Over the next 10 years, if you could implement up to three things to improve how the current services are provided by the East Gwillimbury Emergency Services, what would those things be?

8. Have you directly received service from the East Gwillimbury Emergency Services? (If no, skip to question 10)

Yes

No

9. Could you share some details of your experience and any recommendations for service improvements?

10. Would you be willing to participate in a special focus group to discuss improvements to the Fire service?

 \Box Yes

🗆 No

11. Please provide your name and contact information so we can get in touch with you about participating in a focus group.

Appendix D - Public Fire Safety Guideline - Recruitment and Retention of Volunteer **Firefighters**

Volunteer Fire Service Personnel Recruitment and Retention

Public Fire Safety Guidelines Section **Fire Administration**

Subject Coding PFSG 04-84-13 Date October 2006



Subject	Page
Volunteer Fire Service Personnel Recruitment and Retention	

Scope and Application:

This guideline provides municipal officials and fire chiefs of volunteer and composite fire services with a general overview of principles to consider in the recruitment and retention of volunteers.

There are many factors that contribute to the success of a volunteer recruitment and retention program. These include implementing organized marketing, recruitment, selection, hiring, training and retention plans.

Establishing and following a formal recruitment and retention program offers fire services the opportunity to increase the likelihood of finding, and keeping, the right people, doing the right tasks, at the right time.

Definition of Volunteer:

According to the Fire Protection and Prevention Act 1997, a volunteer firefighter is defined as "a Firefighter who provides fire protection services either voluntarily or for a nominal consideration, honorarium, training or activity allowance. ("pompier volontaire") 1997, c. 4, s. 1 (1); 2001, c. 25, s. 475 (1)."

The majority of fire departments in Ontario (450 out of 478) utilize the services of volunteer fire service personnel. Recognized for their commitment and generosity, saving residents in Ontario more than an estimated one billion dollars annually, these professionals strive to provide skilled, competent and caring service.

Fire services that rely on volunteers to comprise, or enhance, their staffing capability continue to face the challenge of recruiting and retaining a sufficient number of capable and experienced personnel. This impacts on the effective, efficient, safe and timely delivery of fire protection services.



Recruitment and Retention Program:

The Benefits

A coordinated, organized program demonstrates:

- how seriously the leadership takes the services provided and the individuals who provide that service,
- sound risk management principles, •
- proactive vs. reactive leadership within the Department, and
- leadership's commitment to recognize volunteers, families and employers who support volunteerism.

It identifies:

- shortfalls and availability of volunteers in the community and,
- the number, type and quality of volunteers required to meet current or future needs.

It allows planning for:

- recruitment and selection,
- retention and succession, and
- training and development of volunteers. •

Responsibility for Recruitment

Recruiting and retaining volunteers does take effort. Creating a committee within the municipality and assigning specific tasks can create opportunities for others besides the leadership to contribute to the growth of the fire service and allows for a more concentrated effort.

Annual Recruitment and Retention Plan

An annual recruitment and retention plan is a cyclic, ongoing process that will assist the fire service in planning and focusing its efforts. It should be a logical consideration of the time of the year, changing commitments throughout the seasons, weather, and psychological impact of seasons, milestones in the Department, annual events and other trends. This will prevent the

Department from coming up short in membership by not having good candidates to replace those leaving.





Policies and Guidelines

Fire service leaders benefit from having the necessary policies and procedures to ensure a safe, lawful, organized, empowering, non-discriminatory environment for their volunteers. No matter how large or small a Department, policies and operating guidelines are essential management tools that set the standard for conduct and provide guidance for action. It is suggested that existing municipal policies, if available, be referenced.

Evaluation

Evaluation of the recruitment and retention program is necessary to identify strengths and areas to improve. It is an ongoing process that is built into all the components of the program.

Components in the Recruitment and Retention Cycle:

Pre-Recruitment

Prior to recruiting, it would be beneficial to conduct a needs assessment to determine the role and number of volunteers required. Completing a Community Profile will determine community members who may best fit those roles. Answering these questions prior to recruiting enables the fire services to target specific individuals for specific roles and may increase the chance of success.

Recruitment

To promote diversity and involve volunteers with different skill sets, knowledge and perspectives, more than one recruitment method is necessary. Regardless of the method and knowing the Department is seeking the best possible candidates, effective marketing and communication strategies are necessary to draw the interest of potential volunteers.

Selection and Hiring

Once received and acknowledged, all applicants require screening to determine those who will move on to the next step in the hiring process.

The Fire Service takes great pride in service to communities. A screening process is essential to demonstrate that the volunteers serve in the community's best interest. The leadership will have to decide which screening methods and tools are appropriate for their Department and should ensure that they reflect human rights and privacy legislation and existing municipal policies.

Upon selection, a written agreement between the volunteer and the fire department will ensure that expectations and responsibilities for each side are clearly identified and agreed to.

Orientation and Probation

Fire Departments and their volunteers will benefit from having an organized system to orient, train and advance recruits. One of the most successful and safe approaches for developing volunteers and establishing a commitment is to initially offer specific tasks that allow them to become involved in a limited way, followed by opportunities to grow into a role with more responsibilities.

Ongoing Recruitment Efforts

Successful recruitment efforts should be ongoing throughout the year to ensure that there is a waiting list of interested individuals to draw from.

Ongoing Retention Efforts

Recruiting and training new volunteers is just the beginning. The long-term challenge is to create an environment in which individuals continue to be motivated, interested, challenged, supported and satisfied with the work they've accomplished. Factors that contribute to this environment include leadership practices, operating guidelines, recognition initiatives, support efforts, teamwork and fellowship.

Exit Processes

When an individual leaves the fire department, it is a good opportunity to solicit input to determine the department's strengths and opportunities for improvement. Exit processes should reflect understanding that, whether leaving on a positive or negative note, the volunteer and the fire department deserve fair and respectful treatment.

Resource Book:

The Application of Recruitment and Retention Principles:

The Volunteer Recruitment and Retention Resource Book that supports this guideline, was developed by the Ontario Fire Marshal's Office, in collaboration with representatives from the Ontario Fire Service.

This resource describes effective practices and strategies for recruitment and retention of Volunteer Fire Service personnel. It also provides a compilation of tools and templates that can be used to support the best practice or strategy. These may be photocopied or edited to meet the needs of the individual Fire Service.

A CD-ROM and printed copy of this resource has been made available to all Fire Services that maintain a Volunteer complement. It can also be accessed and downloaded from the Ontario Fire Marshal's public access website http://www.mcscs.jus.gov.on.ca/.

Codes, Standards & Best Practices:

Codes, standards and best practices resources are available to assist in establishing local policy. All are available at http://www.mcscs.jus.gov.on.ca/.

Volunteer Resource Management:

The following resources and links describe effective practices and strategies for Volunteer Resource Management. The principles and topics can be applied to the fire service.

The Canadian Code for Volunteer Involvement http://www.Volunteer.ca

HR Council for the Voluntary and Non-Profit Sector <u>http://www.hrvs-rhsbc.ca</u> Knowledge Development Centre, Canada Volunteerism Initiative http://www.kdc-cdc.ca

Please feel free to copy and distribute this document. We ask that the document not be altered in any way, that the Office of the Fire Marshal be credited and that the documents be used for noncommercial purposes only.



Additional References:

See also:

Office of the Fire Marshal's Public Fire Safety Guidelines

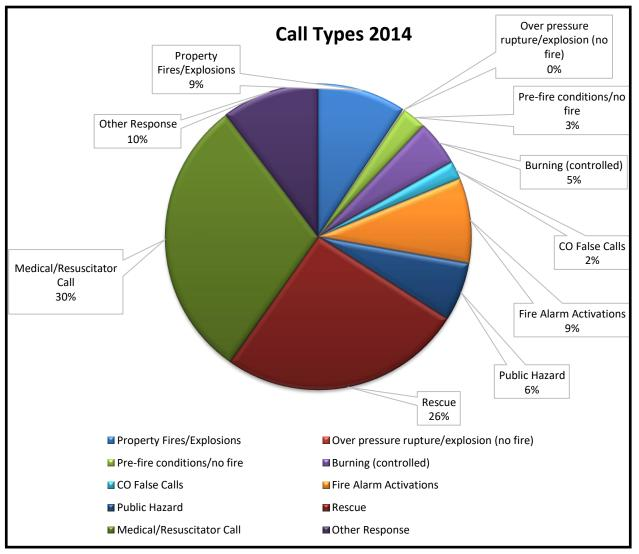
The following guidelines can be referenced when conducting a needs assessment to determine the role, quantity and characteristics of volunteers required by the fire service.

04-08A-03 Optimizing Rural Emergency Response

04-12-13 Core Services (Response and Support) and Associated Guidelines

04-40A-03 Simplified Risk Assessment

Appendix E - Call and Response Data for 2014 and 2015



2014 Calls and Response Data



